



RECLASS/



A USERSCRIPT

**for tagging
names and
batch-transfer**

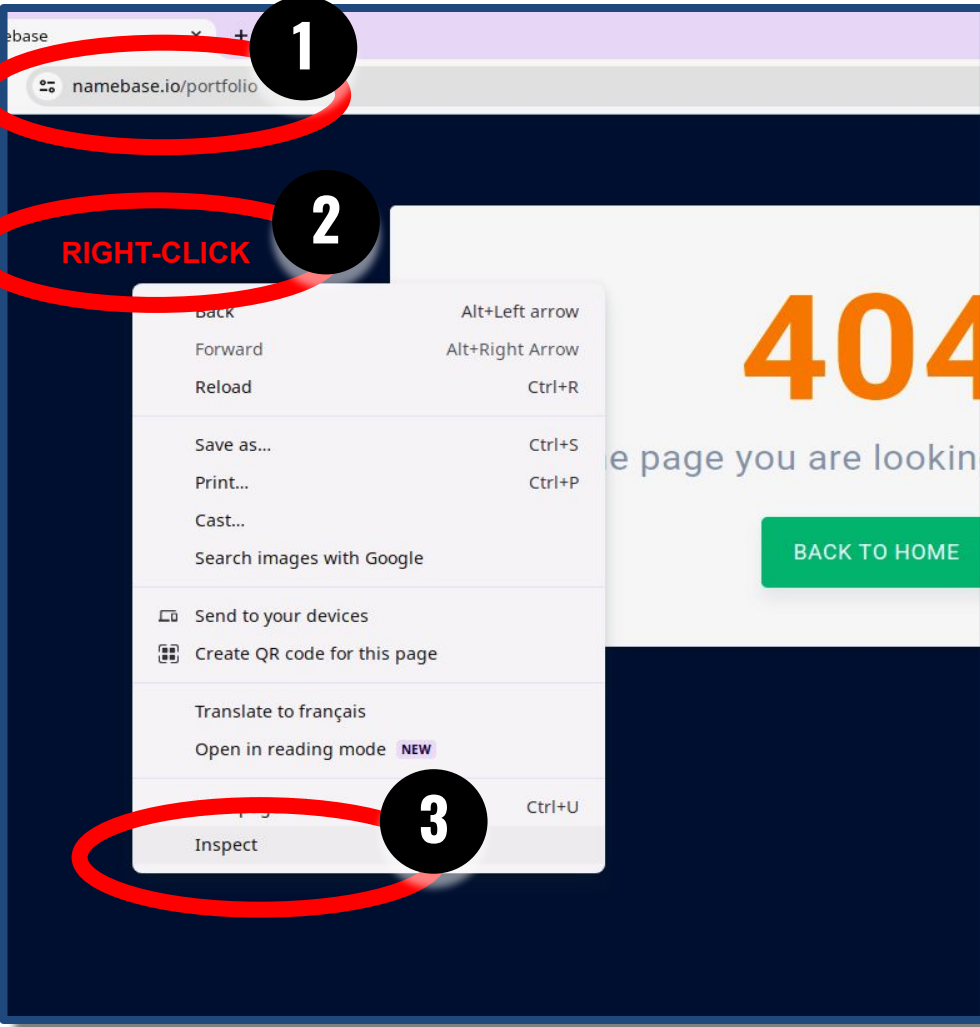
PLEASE

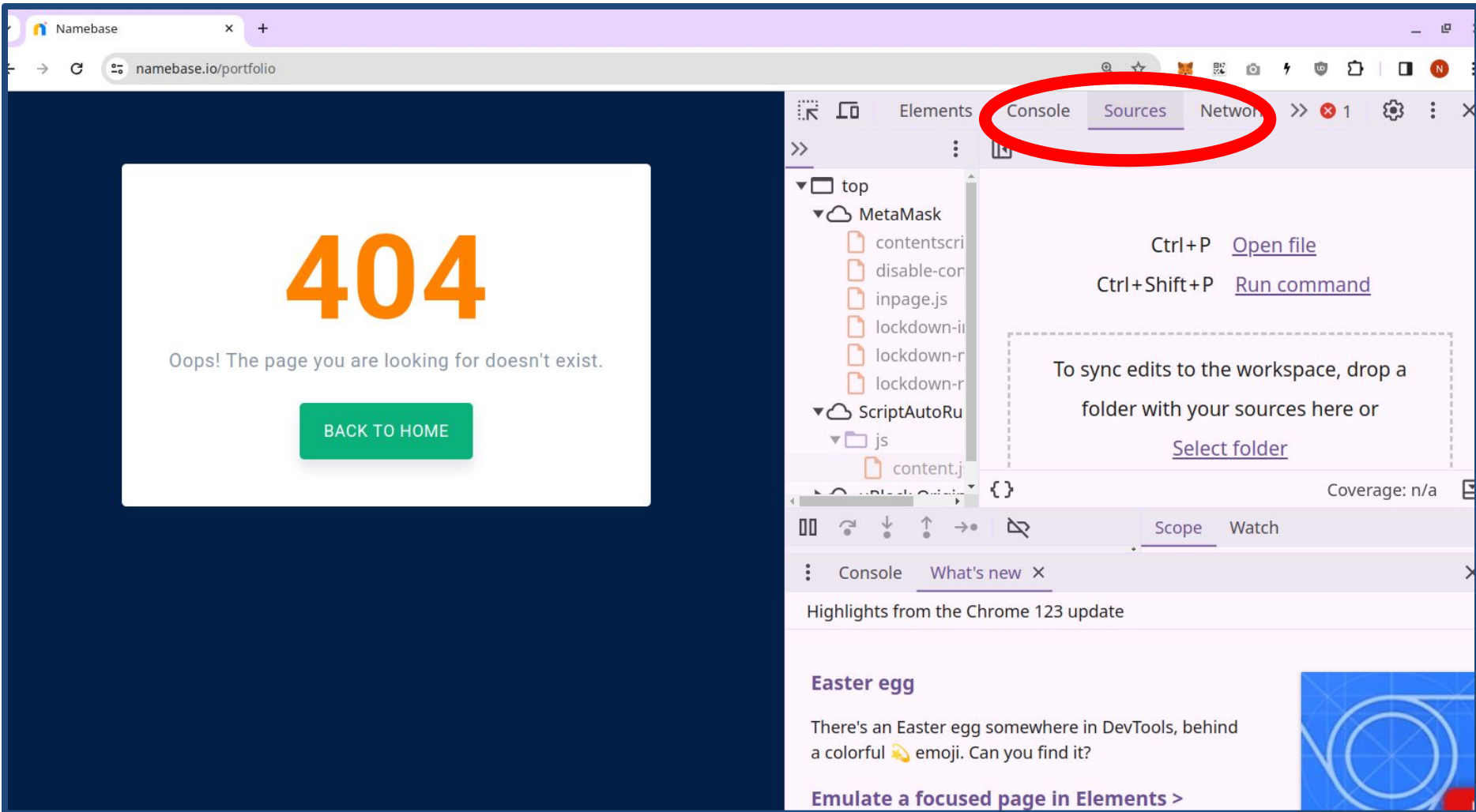
- USE only with Google Chrome
- ENSURE that you test extensively with non-important names first
- You can tag names and transfer only the tagged names first
- Be sure that you copy the complete address from Bob without errors
- Never share your SECRET with anyone
- Please reload the whole userscript between each batch
- Allow 2 to 14 days for the transfer to complete

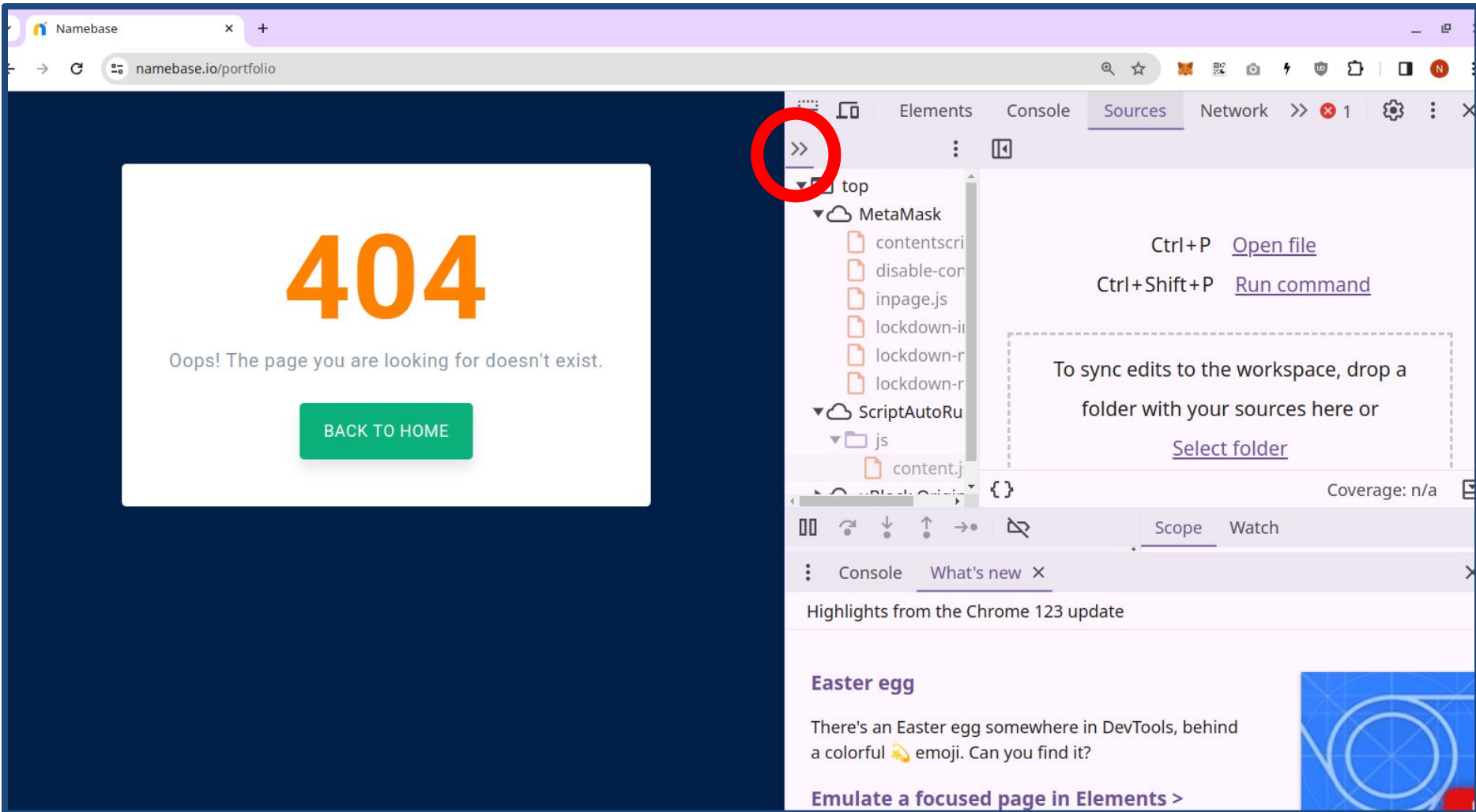


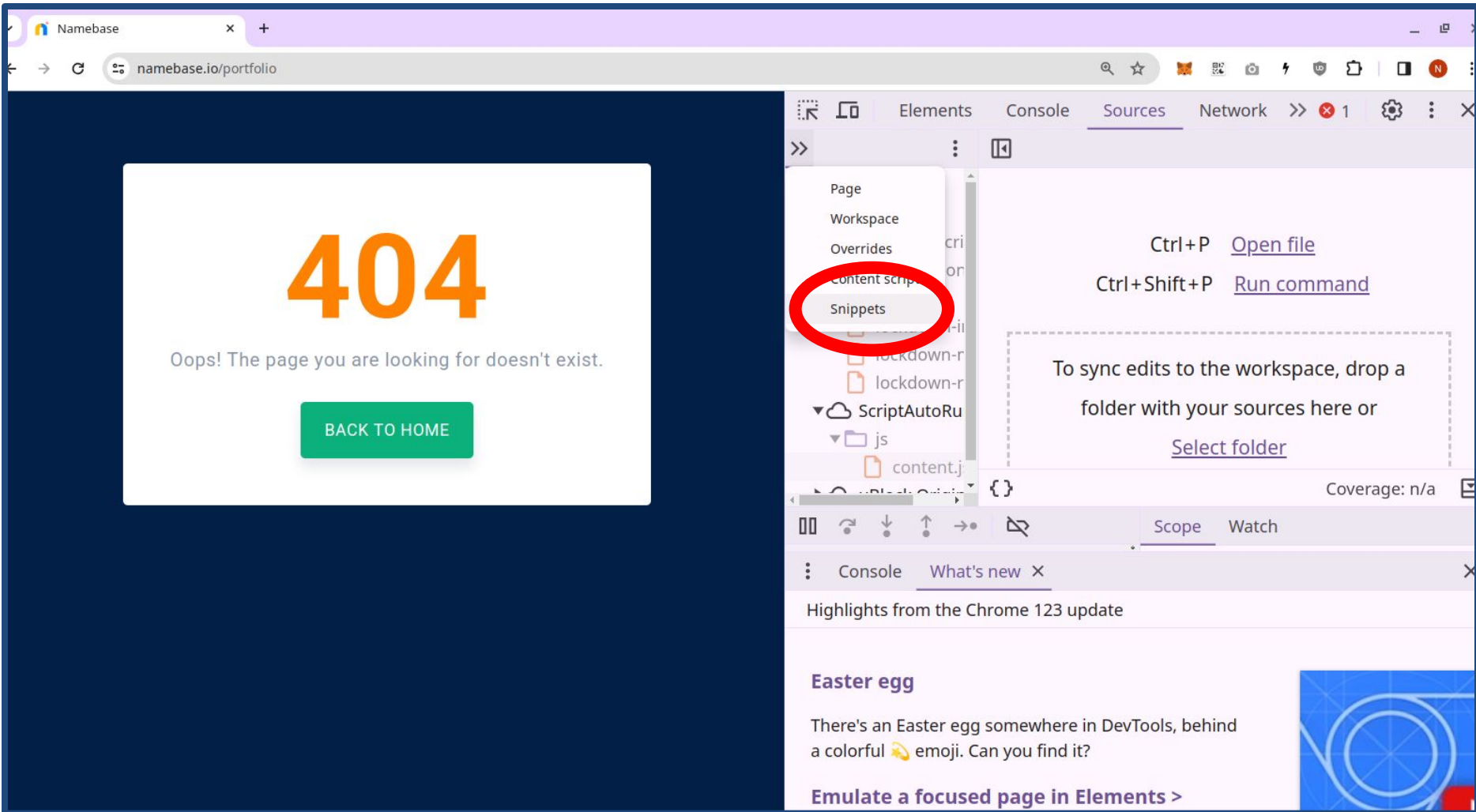
RECLASS/

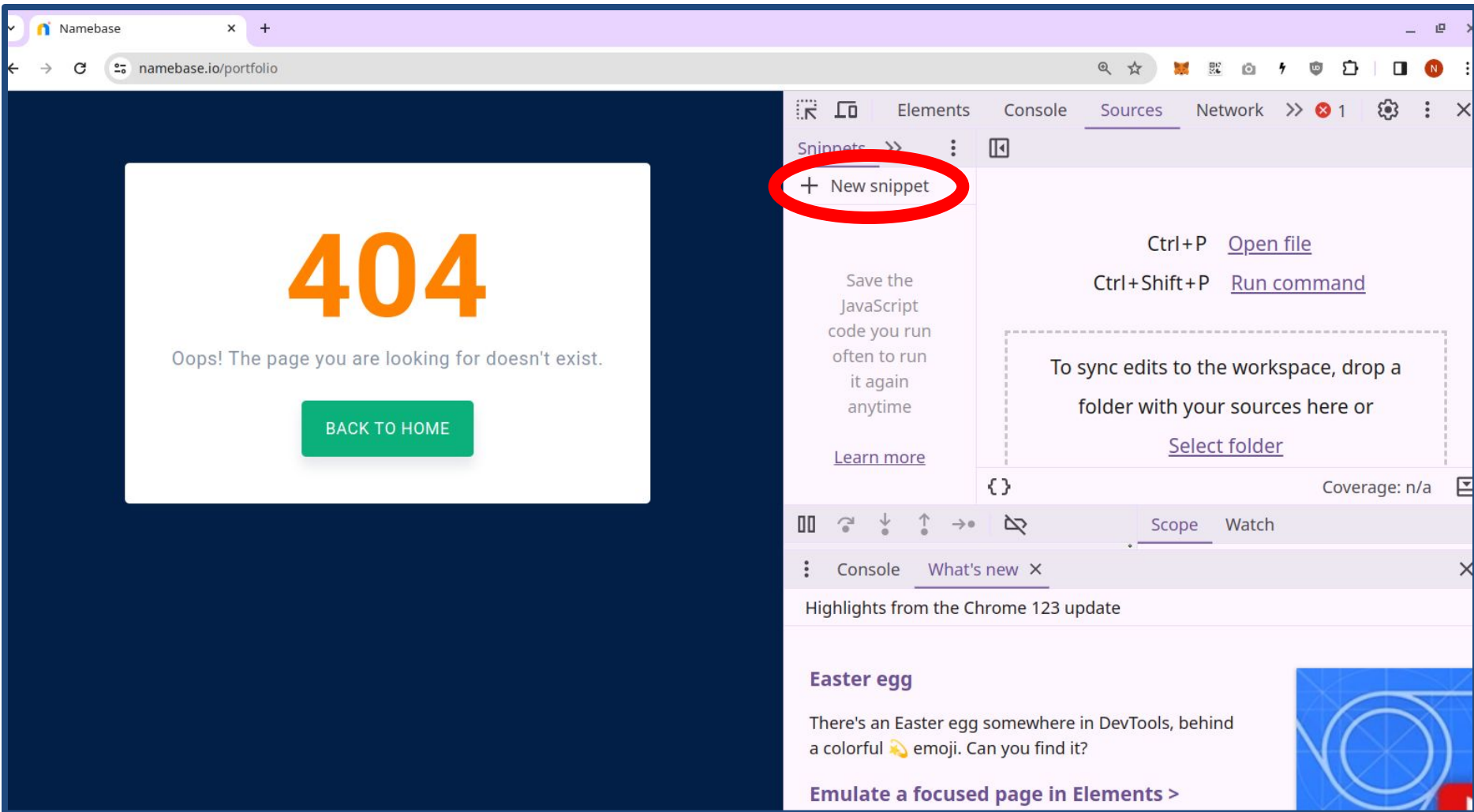
**INSTALLING
this userscript**

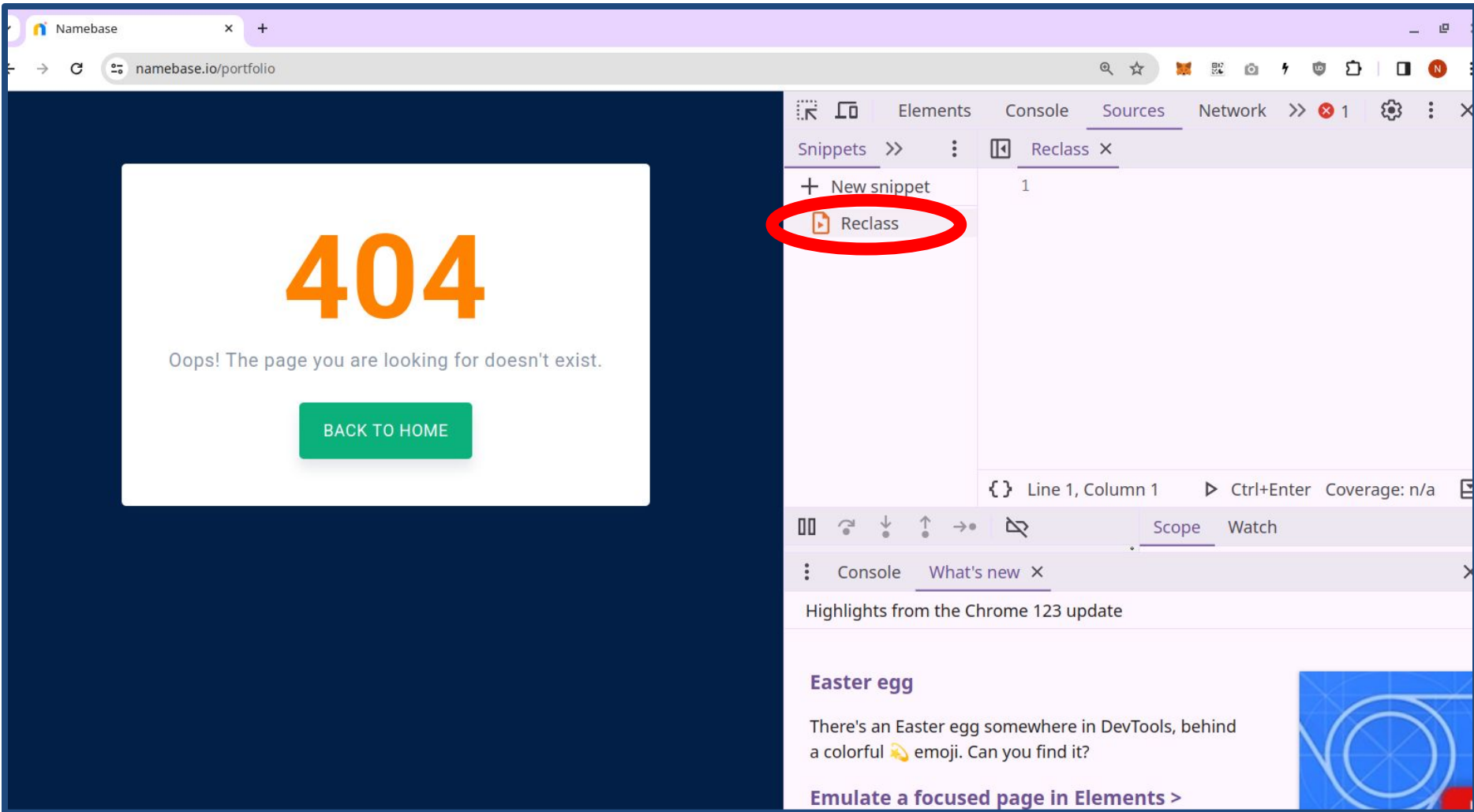












Oops! The page you are looking for doesn't exist.

**You copy the code
from Github**

+ New snippet

Reclass

```

3935
3936         page = new PageAbout();
3937         page.display();
3938     }
3939 }
3940
3941
3942 var app = new App();
3943 //window.addEventListener('hashchange', app
3944 // only one event handler - no add event l
3945 window.onhashchange = app.navigate;
3946 app.navigate();
3947

```

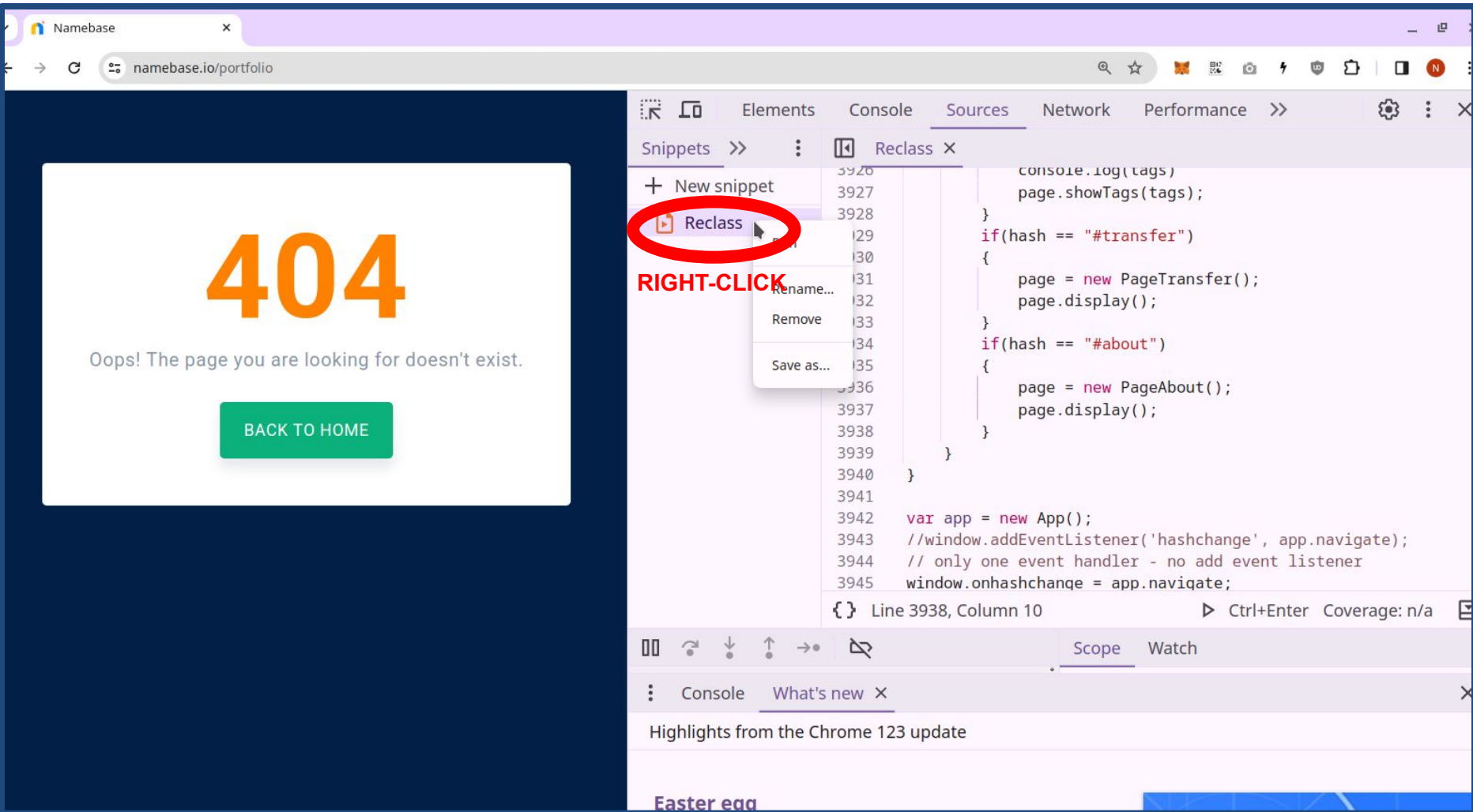
Line 3947, Column 1 Ctrl+Enter Coverage: n/a

Scope Watch

Easter egg

There's an Easter egg somewhere in DevTools, behind a colorful 🥚 emoji. Can you find it?

[Emulate a focused page in Elements >](#)



ABOUT

RECLASS/

RECLASS is a labelling tool allowing to transfert names of each category to a different wallet

If you like it and it saved you some time, please consider encouraging me by :

- Buying me a **coffee**
- Sending some **crypto**
- Investing in **.PROUDLY domains**
- Proposing me cool **contracts**



Elements Console Sources Network Performance >>

Snippets >> : [1] Reclass x

+ New snippet

Reclass

```
3926 console.log(tags);
3927 page.showTags(tags);
3928
3929
3930
3940
3941
3942 var app = new App();
3943 //window.addEventListener('hashchange', app.navigate);
3944 // only one event handler - no add event listener
3945 window.onhashchange = app.navigate;
```

{ } Line 3938, Column 10 ▶ Ctrl+Enter Coverage: n/a

Scope Watch

Console What's new

top Filter All levels No Issues

THE user script then load into the web page.



RECLASS/

**USING
this userscript**

PORTFOLIO

START LENGTH min 10 AGE newest SEARCH PAGE << 1 >>

place-naming iamhere financialofficer

pointoftime untasteful

mineralkingdom

biologicalmother professionalboxing couponsite

dipsomania paymentrate walletgreen pétillante

éducatif bézique plaçage hyposecretion

reification repoussé épure mêlée écarté

BESTS

zombiecorpse zeroskills zeroalarm zipped-up

zenithzone zombification zoogeographic

zeroexpertise zest4life zilkroad emoji 2W 3L

z-transform zestfulness

This is of no
use for the
transfer

But you can star
the portfolio
names, they then
appear in bests.

CLASSIFY

Please select the tag to apply :

en fr es 2W 3L emoji **emoji2** creation

START LENGTH any AGE any SEARCH PAGE << 1 >>

place-naming iamhere financialofficer

»»»»→ pointoftime untasteful

emoji2 emoji2

emoji2 emoji2 emoji2 emoji2

emoji2 emoji2

very-very

CLASSED

Please select the tag to display :

en fr es 2W 3L emoji **emoji2** creation



This is useful
for the
transfer

The name you
tagged appear in
the **CLASSED**
screen

TRANSFER

Yes !! You can transfert to Bob

You will have to priorize names by labels or by expiration month.

Step by Step

First you have to select tags ON or OFF :



TAGS DEACTIVATED

Then you have to configure the transfer :



MONTHS ACTIVATED

Then you have to choose the month to transfer :

Next expiration date is 10 JUNE 2024

Estimate : average of 89 names per month

☒ JUNE 2024 ☐ JULY 2024 ☐ AUGUST 2024

If for
example I
activate the
tags

TRANSFER

Yes !! You can transfert to Bob

You will have to priorize names by labels or by expiration

Step by Step

1 You have to select tags ON or OFF :



TAGS ACTIVATED

I select the
tag I want
to transfer

Choose a tag to transf

2 emoji2

3 ANALYZE

Then you have to configure the transfer :



MONTHS DEACTIVATED

Then you have to choose the month to transfer :

When you
analyze, the
list of names
is generated

Yes !! You can transfert to Bob

You will have to prioritize names by labels or by expiration month.

Step by Step

First you have to select tags ON or OFF






































































Choose a tag to transfer : emoji2

Then you have to configure the transfer



Then you have to choose the month to transfer :

You chose the tag emoji2

You have 7 transfers waiting such as :  ,   ,   ,   ,   ,  ,  ,  ,  ,  ,  ,  ,  ,  ,  ,  ,  ,  ,  ,  ,  ,  ,  ,  ,  ,  ,  ,  ,  ,  ,  ,  ,  ,  ,  ,  ,  ,  ,  ,  ,  ,  ,  ,  ,  ,  ,  ,  ,  ,  ,  ,  ,  ,  ,  ,  ,  ,  ,  ,  ,  ,  ,  , ,

Transfer infos

Namebase 2FA secret :

NN

Destination wallet:

hs1qlp8vmqj8vq8qa3ej5zhk82vjzxsr4xuwjqagly

TRANSFER NOW

**You can
check that
the names
are right**

**From the authenticat
or you
export the
secret**

This value goes into the Namebase 2FA secret

[illegible]

TRANSFER

Yes !! You can transfert to Bob

You will have to prioritize names by labels or by expiration month.

Step by Step

First you have to select tags ON or OFF :



TAGS ACTIVATED

Choose a tag to transfer : emoji2 ▾

ANALYZE

Then you have to configure the transfer :



MONTHS DEACTIVATED

Then you have to choose the month to transfer :

You chose the tag emoji2

You have 7 transfers waiting such as : 🌊🏄, 💧🏖️, 👨🏖️, 🏊🏖️, 🌴🏖️, 🏖️📅, 🏖️🏄...

Transfer infos



Transferring 📄🏄 ...
Picking flowers...

**After
clicking
Transfer
now**

TRANSFER

Yes !! You can transfert to Bob

You will have to prioritize names by labels or by expiration month.

Step by Step

First you have to select tags ON or OFF :



TAGS ACTIVATED

Choose a tag to transfer : emoji2 ▾

ANALYZE

Then you have to configure the transfer :



MONTHS DEACTIVATED

Then you have to choose the month to transfer :

You chose the tag emoji2

You have 7 transfers waiting such as : 🌊🏄, 💧🏖️, 👨🏖️, 🏊🏖️, 🌴🏖️, 🏖️📅, 🏖️🏄...

Transfer infos



Finished !!!

ABOUT

RECLASS/



RECLASS is a labelling tool allowing to transfert names of each category to a different wallet

If you like it and it saved you some time, please consider encouraging me by :

- Buying me a **coffee**
- Sending some **crypto**
- Investing in **.PROUDLY domains**
- Proposing me cool **contracts**



**Finally you
send me a
coffee !! I
like coffee**

If it did go well, and you saved a lot of time, you can take 2 minutes to go to the about page. Please consider buying me  a coffee  in the About page. 😊

RECLASS/

- Buying me a **coffee**
- Sending some **crypto**
- Investing in **.PROUDLY domains**
- Proposing me cool **contracts**





A
BEGINNER
TUTORIAL

RECLASS/

a userscript for tagging and batch-transfers