



246

Outpatient

700

Inpatient

946

Patient



Department

ANESTHESIOLOGY

CARDIAC SURGERY

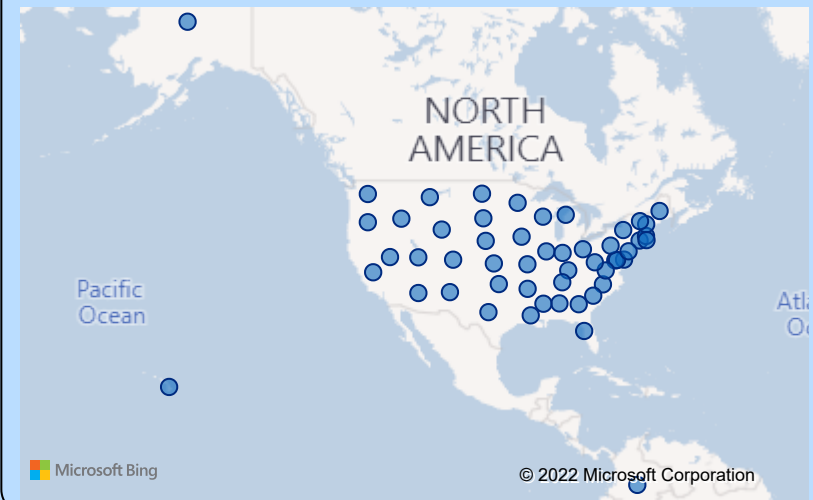
CARDIOVASCULAR DISEASE

DERMATOLOGY

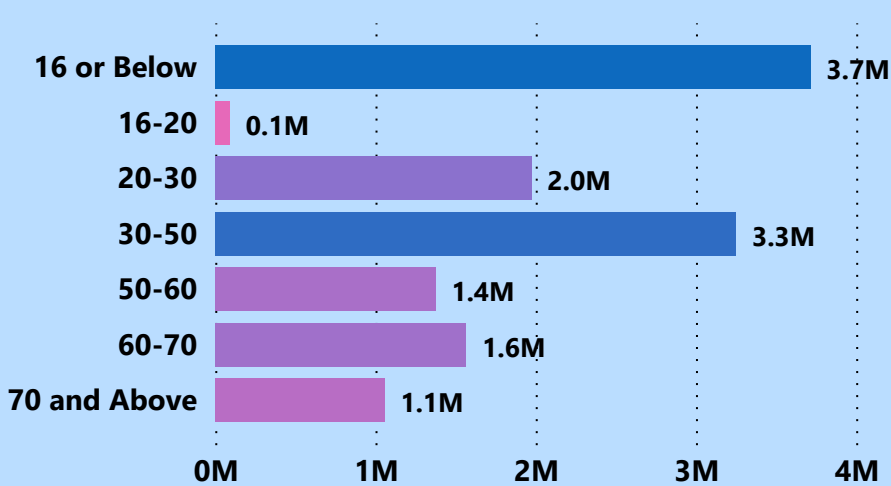
DIAGNOSTIC RADIOLOGY

FAMILY MEDICINE

State_name



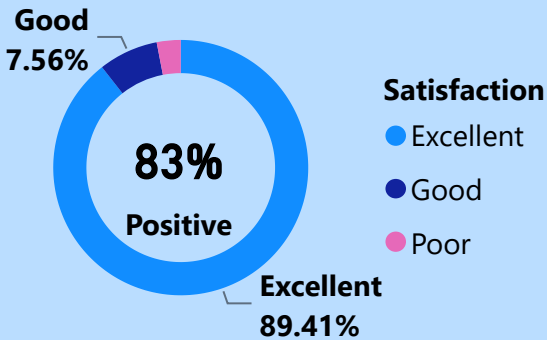
Total_Charge by Age Range



Summary

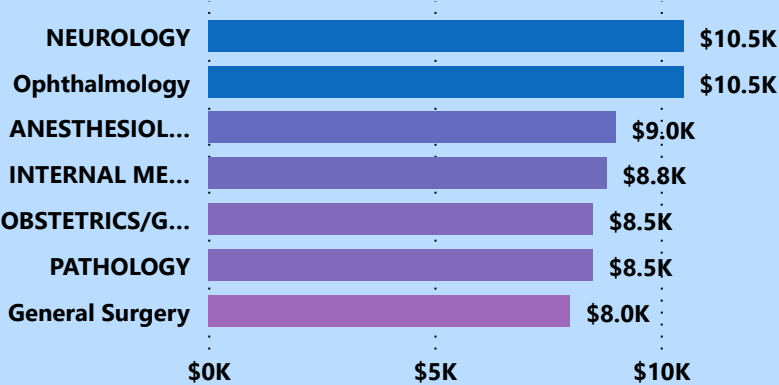
patient_n ame	no_days	age	State_na me	room_Ty pe	Satisfacti on	rating	Status	Condition
Aaron	0	22	Rhode Island		Excellent	★ 10	Outpatient	Rheumatoid Arthritis
Ab	9	63	Georgia	Mixed	Excellent	★ 10	Inpatient	Diabetes, Type 1
Abbott	9	26	Texas	Mixed	Excellent	★ 9	Inpatient	Diabetes, Type 1
Abe	0	8	Florida		Excellent	★ 7	Outpatient	Acne
Abel	1	27	Texas	Operati ons room	Excellent	★ 9	Inpatient	Kidney Infections
Abner	1	62	Florida	Private	Excellent	★ 10	Inpatient	Emergency

Rating by Satisfaction

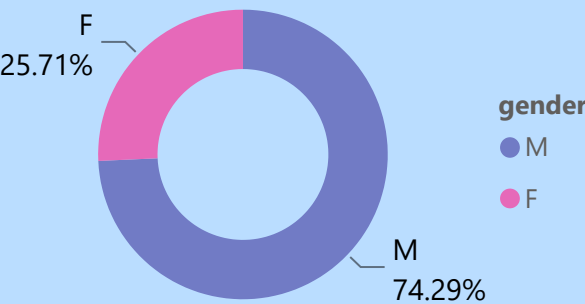





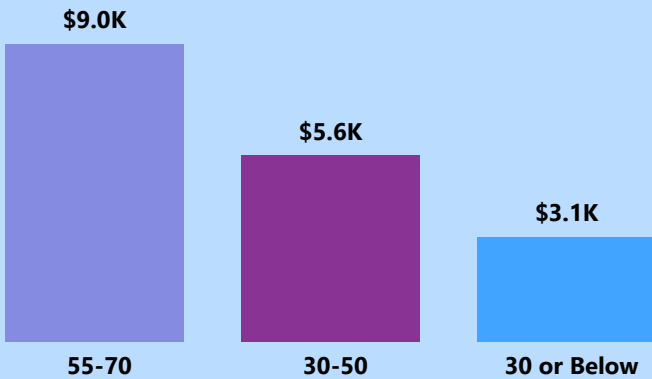
Max of salary by dept_name



Count of doctor_id by gender



Average of salary by Age range

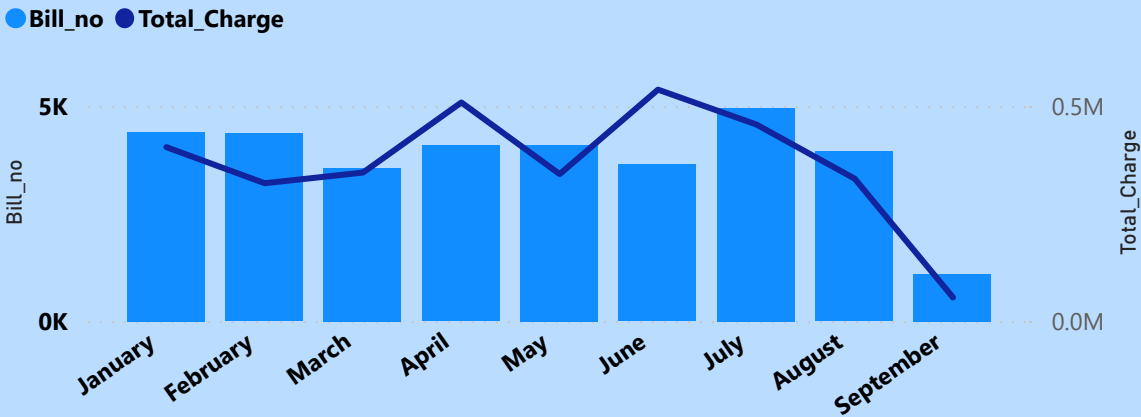


Summary

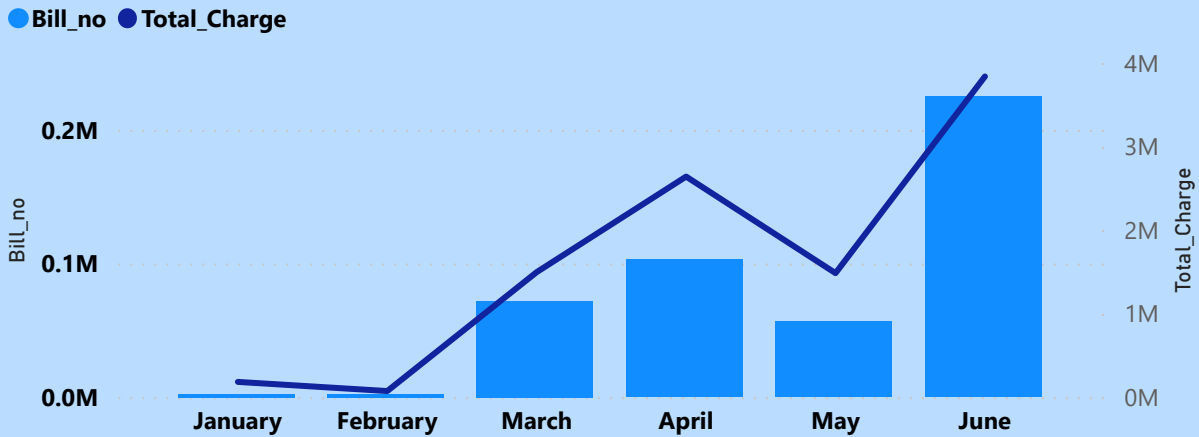
Doctor Name	age	salary	doctor_id	gender	dept_name	Count of Patient_ID
Irma	46	\$5,490	5637963	F		
Marrion	38	\$4,650	5624020	M	DIAGNOSTIC RADIOLOGY	8
Louise	52	\$7,200	5633460	M	FAMILY MEDICINE	9
Lucy	59	\$8,000	5626083	M	PHYSICAL THERAPY	10
Harvy	28	\$3,574	5642494	M	ANESTHESIOLOGY	11
Kirby	36	\$4,900	5620163	M	INTERNAL MEDICINE	11
Graham.	41	\$5,200	5642828	M	ANESTHESIOLOGY	11
Total		\$213,563				946



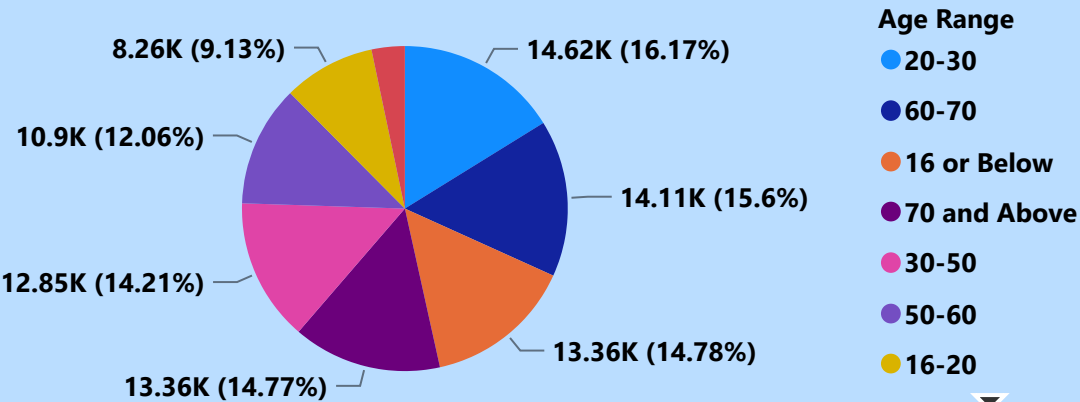
Bill_no and Total_Charge by Month of Oupatient



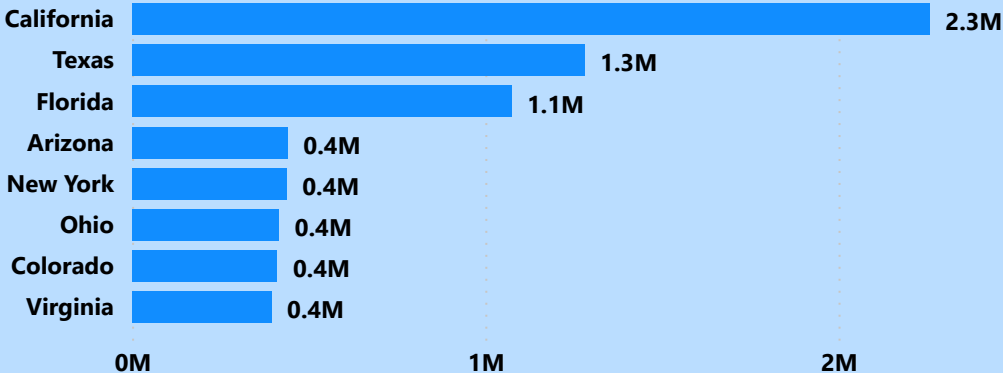
Bill_no and Total_Charge by Month for Inpatient



Average of Total_Charge by Age Range



Total_Charge by State_name



Status	Total_Charge	no_days
Inpatient	9,720,142.12	2694
Outpatient	3,296,067.04	0
Total	13,016,209.16	2694