


(6)


# US PRISONERS BY BRANCH

0 20,000 40,000 60,000 80,000 100,000


immigrants




minorities




U




U




U




U




U



U



U



Other

