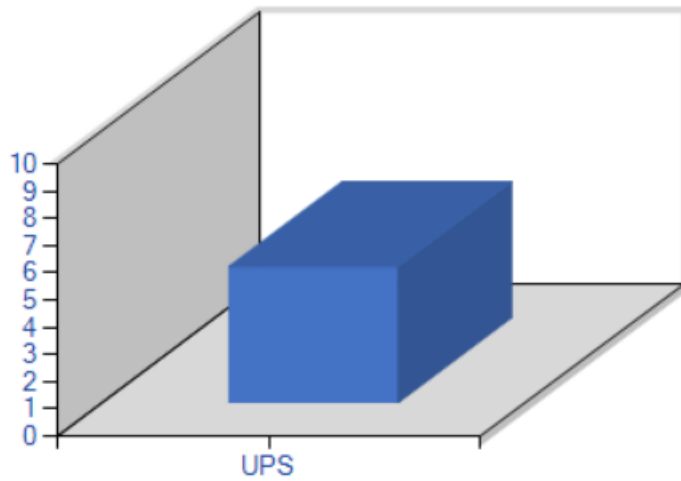


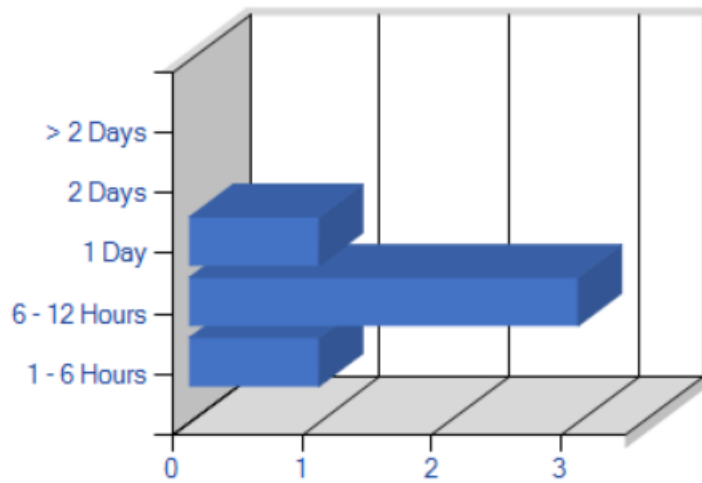
# Carrier Shipping Analysis

## A. On-Time Delivery Scorecard Weekly

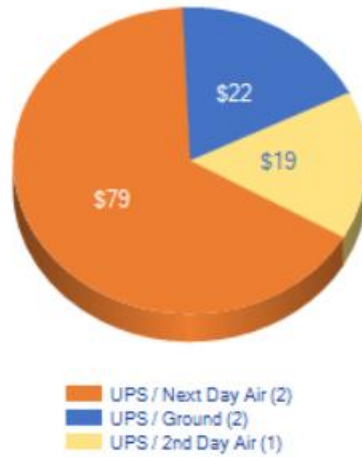
Late Shipments By Carrier



How Late Were Shipments?



Late Shipments By Service (Top 5)



\$119.06 for Shipments Delivered Late

Total Cost	Service Class	Count
\$78.55	UPS / Next Day Air	2
\$21.88	UPS / Ground	2
\$18.63	UPS / 2nd Day Air	1

Late Shipment Details										
Order	PO #	DO#	Ship Date	Carrier / Service	Cost	Scheduled Delivery	Actual Delivery	How Late	Tracking Number	Invoice #
S00016280		<a href="#">1446450</a>	07/08/19 06:15	UPS Next Day Air	\$31.74	07/09/19 10:30	07/09/19 10:56	26m	<a href="#">1ZAW92760109228988</a>	
S00016491		<a href="#">1469334</a>	07/08/19 06:12	UPS 2nd Day Air	\$18.63	07/10/19 11:00	07/11/19 06:09	19h 9m	<a href="#">1ZAW92760299424452</a>	
S00016517		<a href="#">1469418</a>	07/08/19 08:19	UPS Ground	\$10.94	07/10/19 11:00	07/11/19 10:51	11h 51m	<a href="#">1Z2VX4870328523350</a>	
S00016617		<a href="#">1476568</a>	07/08/19 06:37	UPS Next Day Air	\$46.81	07/09/19 10:30	07/09/19 05:15	6h 45m	<a href="#">1ZAW92760103875174</a>	
S00016755		<a href="#">1484140</a>	07/09/19 04:55	UPS Ground	\$10.94	07/12/19 11:00	07/13/19 10:23	11h 23m	<a href="#">1Z5X05050300109965</a>	

## B. Shipment Summary

	SUN	MON	TUE	WED	THU	FRI	SAT	Total
Shipments	0	249	74	126	107	137	77	770
Packages	0	249	74	126	107	137	77	770
Weight	0	587	165	303	232	298	163	1,748
Parcel	0%	100%	100%	100%	100%	100%	100%	100%
Freight	0%	0%	0%	0%	0%	0%	0%	0%
Carriers	0	1	1	1	1	1	1	1
Quotes	0	501	160	255	221	278	158	1,573

Metric	Description	Count
Frequency of expedited services	UPS 2nd Day Air	39
	UPS Next Day Air	12
Most used parcel shipping carriers	United Parcel Service	770
Dim was more than actual weight		13