

USER'S MANUAL V2.0 // SYTEM\_PRODUCTION

# ***AI FILM STUDIO***

The definitive guide to the world's most advanced AI-integrated production pipeline. From narrative synthesis to 4K cinematic rendering.

**Enter Console**

**Operations Manual**

# THE CREATIVE FRAMEWORK

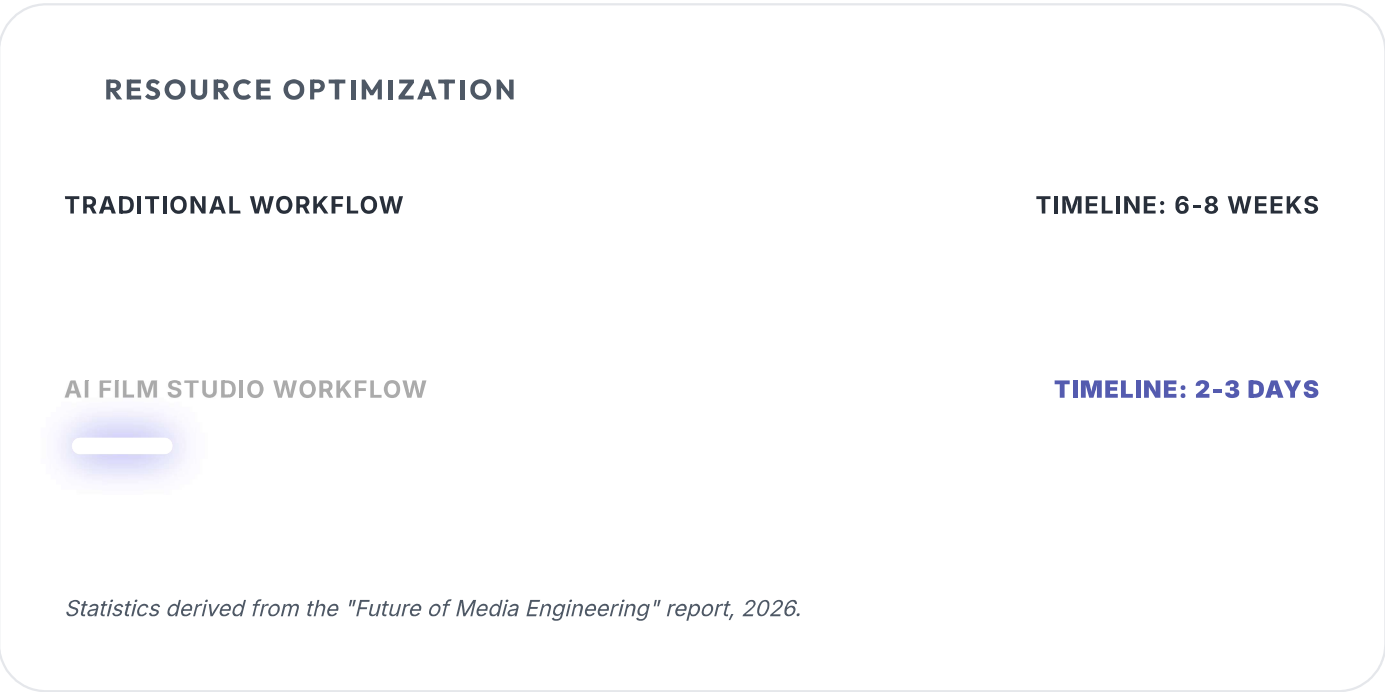
**AI Film Studio** bridges the gap between raw imagination and professional production. Our platform treats AI not as a gimmick, but as a core layer in the cinematic pipeline.

Every module—from the **Brand Intelligence** engine to the **4K Synthesis** core—is designed to maintain creative control while maximizing technical output.



**HYPER-VELOCITY PRODUCTION**

Decrease pre-production time by up to 92%.




# THE PRODUCTION FLOW

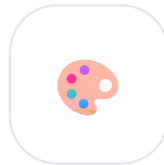
A systematic approach to AI-enhanced storytelling.




**PHASE 1**  
**BRAND & BRIEF**



**PHASE 2**  
**SCRIPTING**



**PHASE 3**  
**VISUAL STYLE**




**PHASE 4**  
**STORYBOARD**





**PHASE 5**  
**VIDEO SYNTH**



**PHASE 6**  
**EDIT & EXPORT**

## 01 ***BRAND INTELLIGENCE***

Start by defining your brand's core identity. Upload style guides, define brand colors, and set the emotional "north star" for your project.

- ✓ Consistency across all generated assets
- ✓ Multi-reference style guidance
- ✓ Director's Console for meta-instructions

## 02 ***AI SCREENWRITING***

Convert your brief into a structured screenplay. The AI doesn't just write text—it understands scene dynamics, lighting requirements, and character depth.

GEMINI OUTPUT EXCERPT:

SCENE 1 - INT. CONTROL ROOM - NIGHT

A heavy BLUE GLOW bathes the room. ELARA (30s) stares at the terminal. Her eyes reflect a matrix of data.

ELARA: "We're almost there..."

### 03 ***SHOT VISUALIZATION***

Generate shot-by-shot storyboards with Nanobanana Pro. Define camera angles (Wide, ECU, Low Angle) and movement (Pan, Tilt, Zoom).

SHOT 01

SHOT 02

SHOT 03

SHOT 04

### 04 ***TEMPORAL SYNTHESIS***

Animate your storyboards into 4K video clips. Use Sora 2 or Veo3 engines for photorealistic motion and cinematic physics.

RESOLUTION: 4096X2304

FPS: 24.00



05

# ***THE DIRECTOR'S CONSOLE***

Once assets are generated, move into the Editor. A professional non-linear interface for trimming, organizing, and commenting on your production.

## **MEDIA POOL**

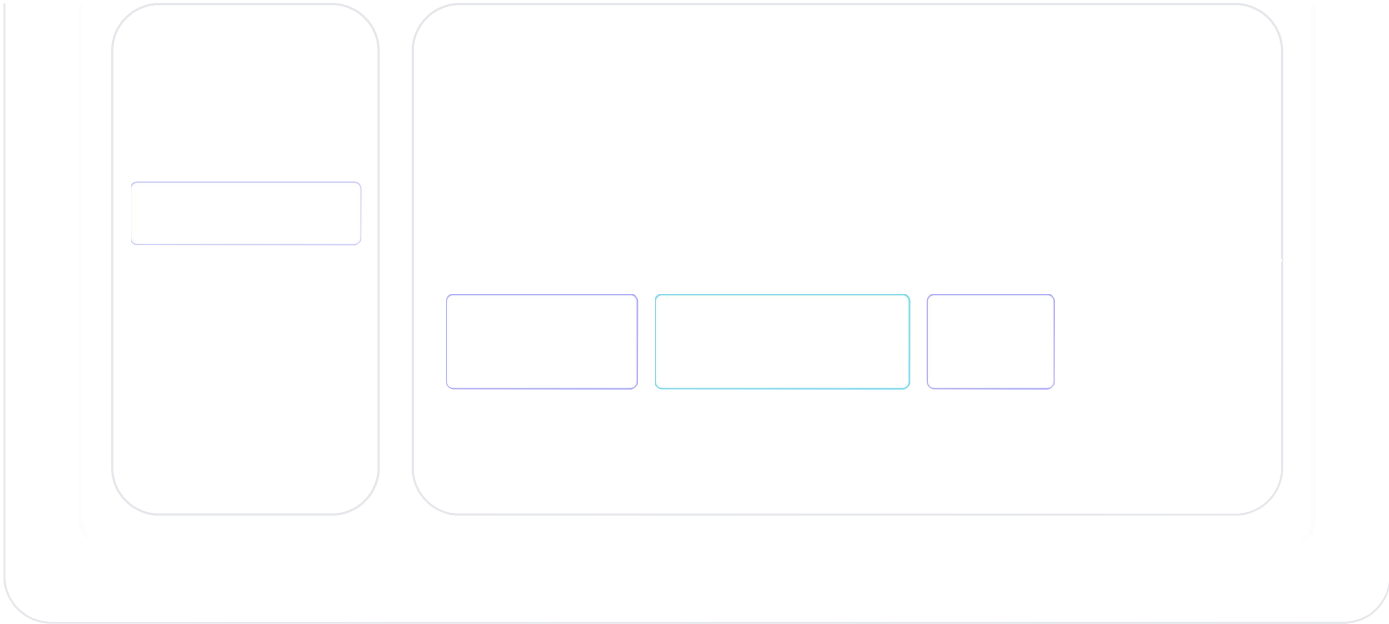
Manage all your generated clips and assets in one central repository.

## **MULTI-TRACK TIMELINE**

Arrange clips chronologically. Trim start and end points with frame precision.

## **INSPECTOR**

Adjust clip properties, volume, and view frame-specific metadata.



# OPERATIONAL INSIGHTS

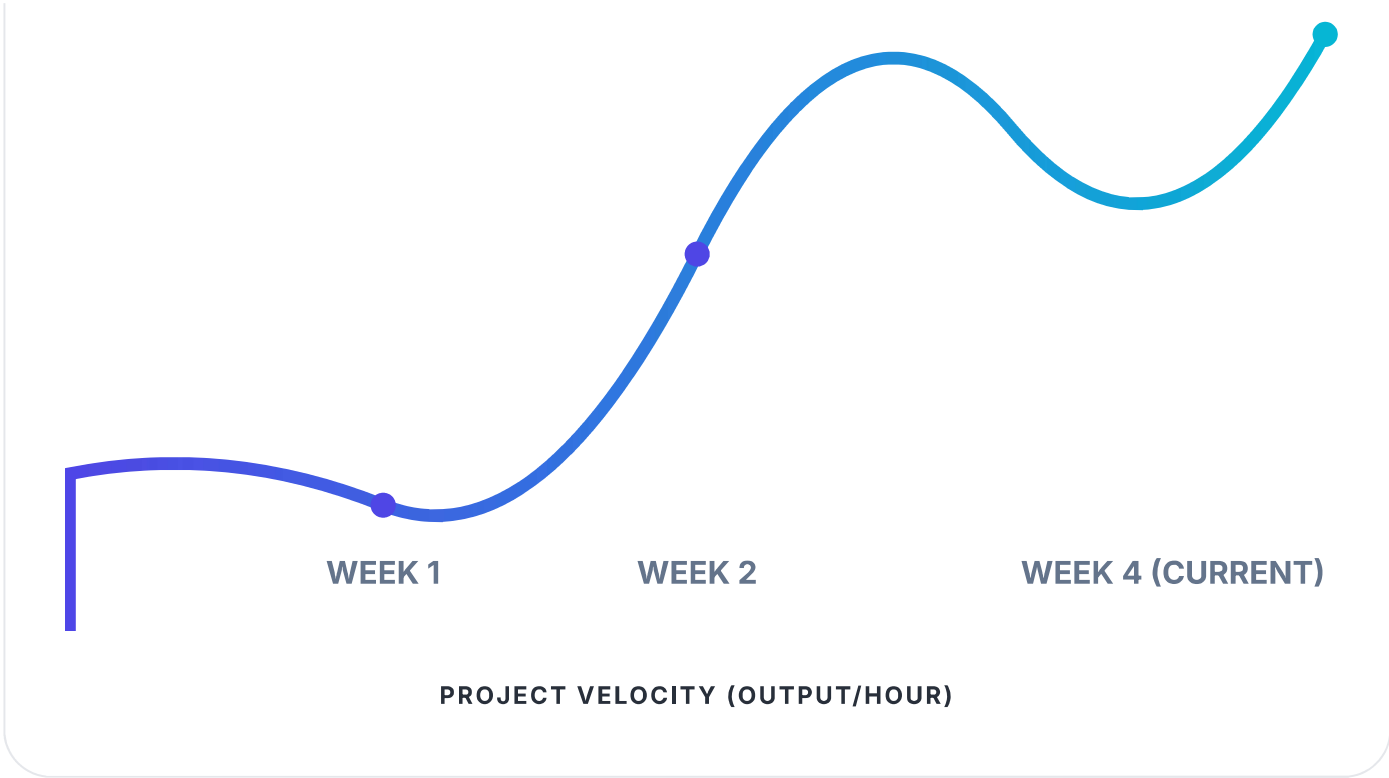
Mastering cost efficiency and resource management.

## Resource Allocation

COMPUTE (SORA 2)	45%
IMAGE GEN (NANOBANANA)	30%
TEXT SYNTH (GEMINI)	15%

*Pro-Tip: Use 1024px previews for storyboarding to save 60% of technical units before finalizing 4K renders.*

## Production Trends



# ***MASTER YOUR VISION***

You are now equipped with the technical knowledge to lead a production in the AI Film Studio. The only limit is your prompt engineering.

[GEMINI](#)

[NANOBANANA](#)

[SORA 2](#)

[VEO 3](#)

© 2026 AI FILM STUDIO. PROPRIETARY DOCUMENTATION. NO UNAUTHORIZED REPRODUCTION.