

Fotofolio Landscape Manual Guide



Fotofolio is a Wordpress Theme specialized for visual workers to show their portfolio. Fotofolio Landscape is a new version and replacement for our first Fotofolio theme.

Older Fotofolio Theme Beware !

This Fotofolio Landscape coded from the beginning, if you are a user of older Fotofolio you have to regenerate all images manually. (we still working on the script to generate the images)

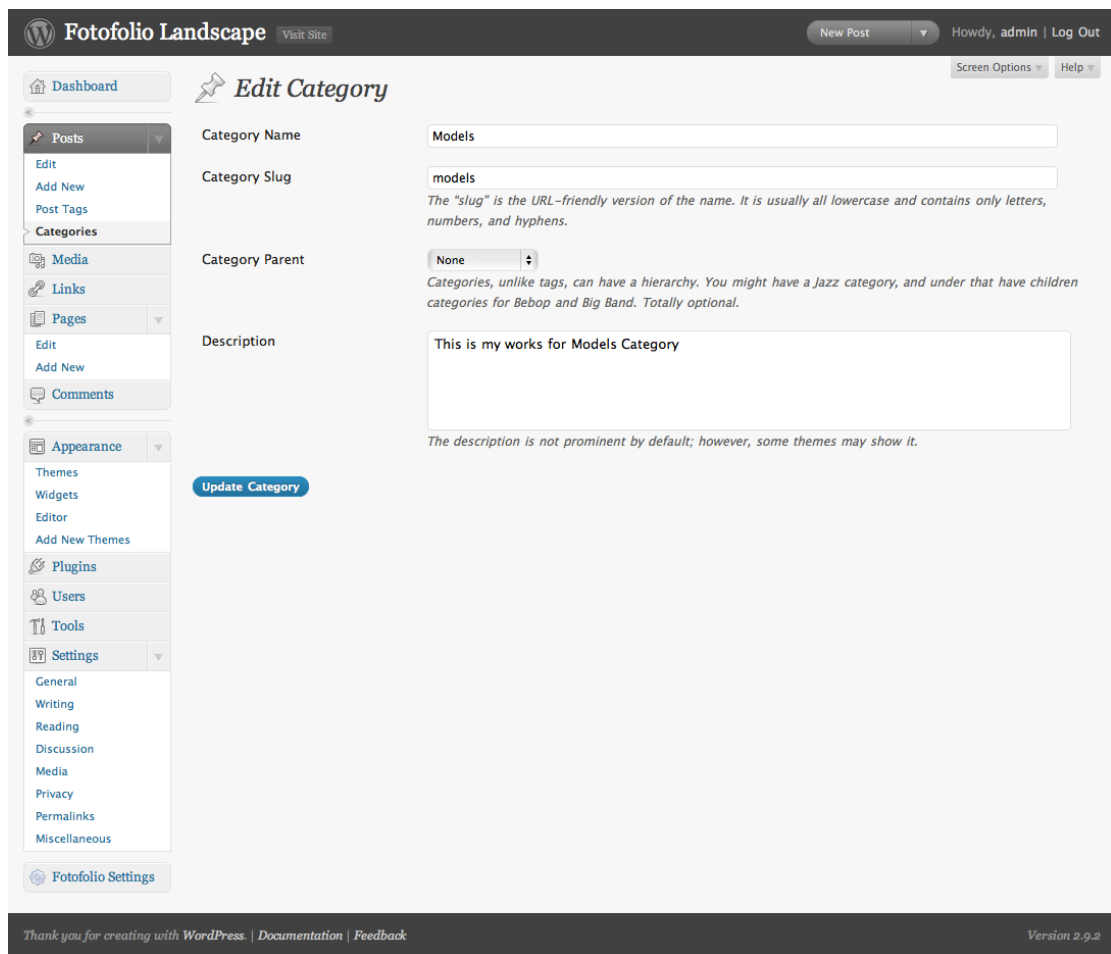
Requirement

1. Web server with PHP 5 and MySQL Database
2. PHP5 support GD Library
3. Wordpress with minimum version 2.9

Preparation

You could create the the categories later by demand, but it would be nice if you create initial categories beside the default **“Uncategorized”**. First of all, you need to create category for your **slideshow**.


Go to Post > Categories, and start add your text, I recommend you to also write the description field.



Then you need to create category for **Testimonial** section, do as slideshow category you just created. Categories you created for Slideshow and Testimonial will not appears in the category list within the sidebar.

Also add other categories as necessary, the category you created beside Slideshow and Testimonial will be normally appears.

Go to Fotofolio Settings Page and change the fields that necessary.



Upload date: February 25, 2010

Dimensions: 747 × 500

Edit image

Title

Country Girl

Alternate text

Alt text for the image, e.g. "The Mona Lisa"

Caption

Description

Link URL

http://demo.wordspop.com/fotofolio-landscape/wp-content/uploads/2010,

None

File URL

Post URL

Enter a link URL or click above for presets.

Alignment

☒ None

☐ Left

☐ Center

☐ Right

Size

☐ Thumbnail
(150 × 150)

☒ Medium
(300 × 200)

☐ Large

☐ Full size
(747 × 500)

Insert into Post

[Use as thumbnail](#)

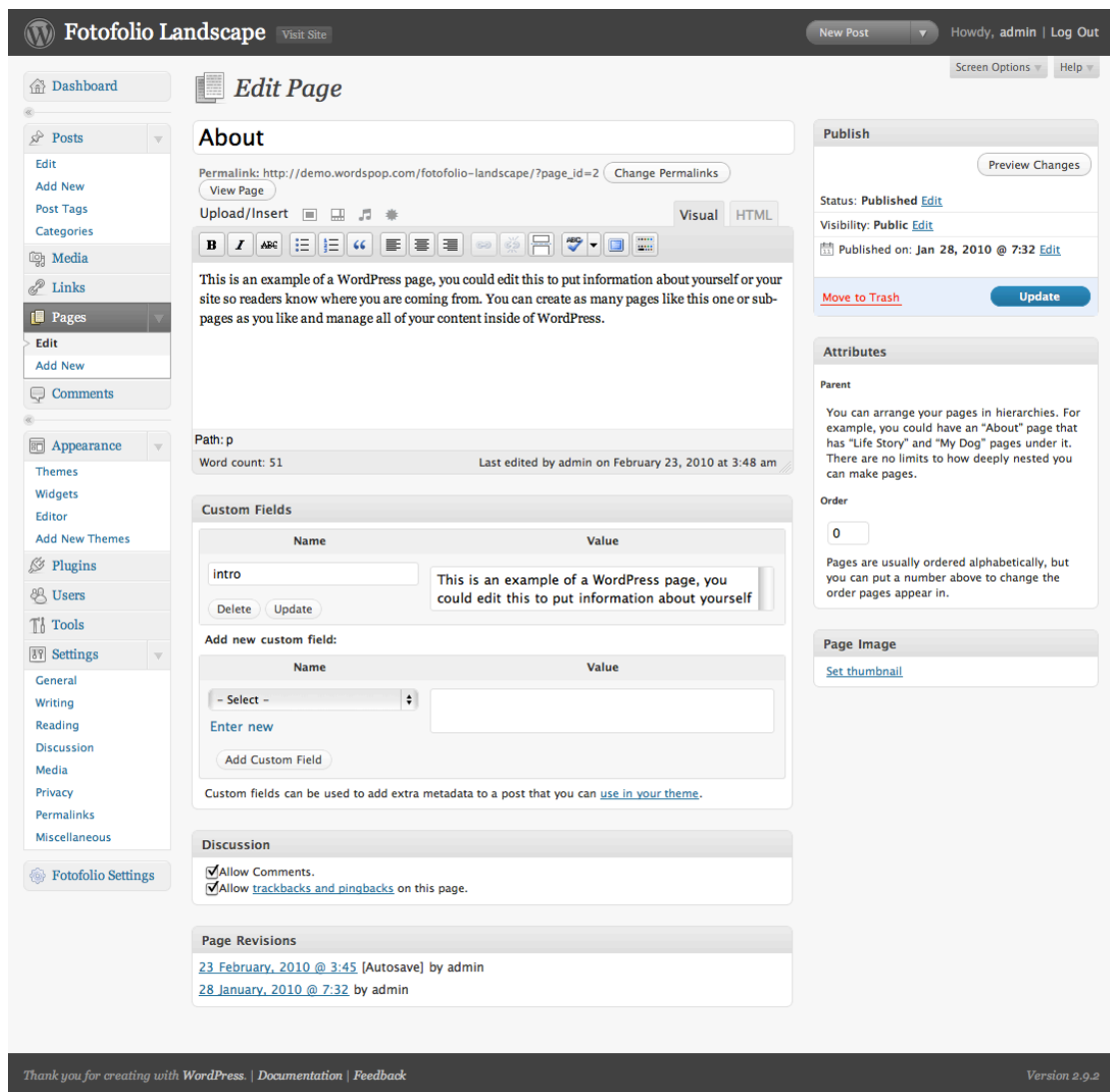
[Delete](#)

Save all changes

Edit the necessary fields, and **save all changes**. Close the upload media window without clicking “inster into post” button, and publish the post.

Adding Page

Adding page in Fotofolio just like you use default theme, in addition, we provide a custom field named “intro” just incase you want to add a emphasis pharagraph / brief introduction.



Support Forum

Come and join our support forum if you have any problems or ideas.

Donate Us

If you like the theme, you can help us to pay our hosting bills by donating.

Commercial / Copyright Removal

If you interested using this theme for commercial use or removing our link for your convenience. Please buy this theme.

Copyright

This theme distributed under Creative Common Licence.

Disclaimer

We are not responsible for any damage while using this theme, use it at your own risk.