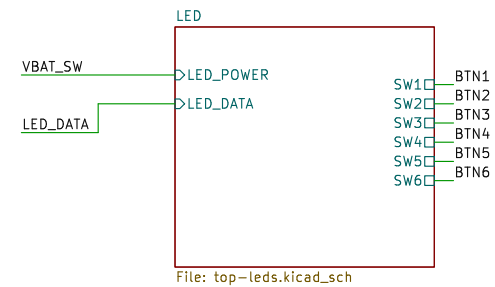
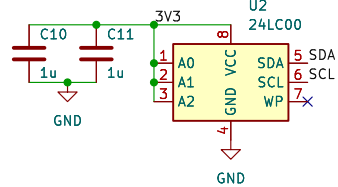
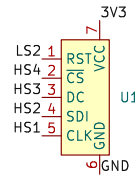
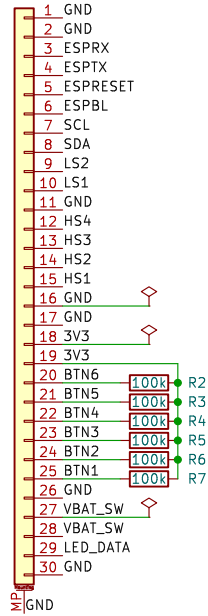


J1  
Conn\_01x30\_MountingPin



Sheet: /		
File: tildagon-top.kicad_sch		
Title:		
Size: A4	Date:	Rev:
KiCad E.D.A. 8.0.4-rc2		Id: 1/2

