


# 18- to 24-Year-Old Voter Turnout Rates



## Midterm vs. Presidential Election Years

### Midterm Election Years



17.8% reported they voted


### Presidential Election Years



38.7% reported they voted


## Turnout by Level of Education

### High School Graduate



21.1% reported they voted

### Some College or Associate's Degree



35.1% reported they voted

### Bachelor's Degree



43.0% reported they voted


## Turnout by Race

### White, non-Hispanic




28.7% reported they voted

### Black




31.8% reported they voted

### Asian



15.8% reported they voted

### Hispanic



19.1% reported they voted