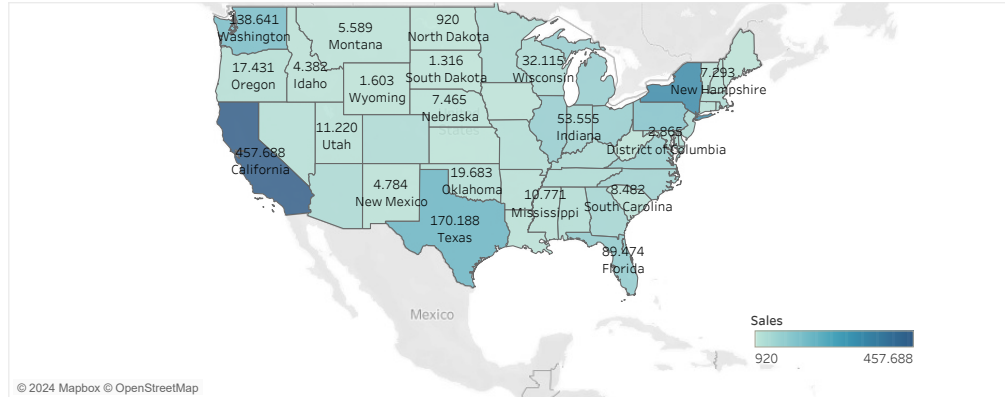
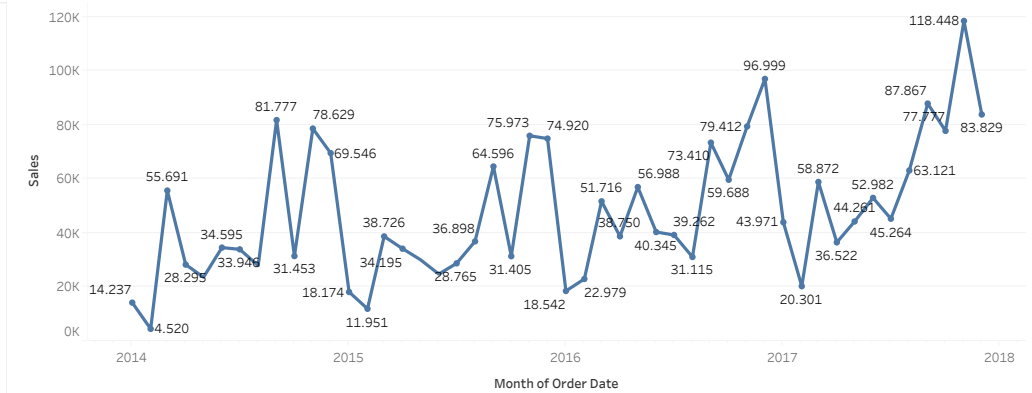




Sales per State



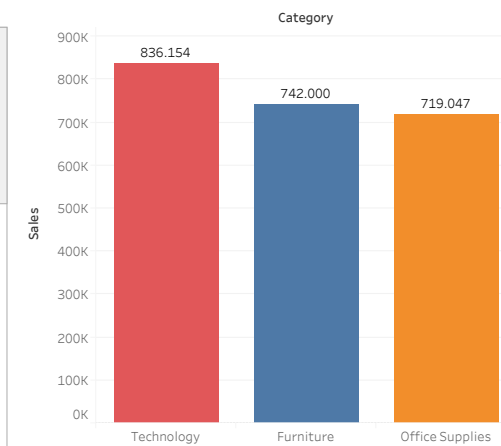
Trend Sales



Detail

| Country       | State                | Profit  | Quantity | Sales   |
|---------------|----------------------|---------|----------|---------|
| United States | Alabama              | 5.787   | 256      | 19.511  |
|               | Arizona              | -3.428  | 862      | 35.282  |
|               | Arkansas             | 4.009   | 240      | 11.678  |
|               | California           | 76.381  | 7.667    | 457.688 |
|               | Colorado             | -6.528  | 693      | 32.108  |
|               | Connecticut          | 3.511   | 281      | 13.384  |
|               | Delaware             | 9.977   | 367      | 27.451  |
|               | District of Columbia | 1.060   | 40       | 2.865   |
|               | Florida              | -3.399  | 1.379    | 89.474  |
|               | Georgia              | 16.250  | 705      | 49.096  |
|               | Idaho                | 827     | 64       | 4.382   |
|               | Illinois             | -12.608 | 1.845    | 80.166  |
|               | Indiana              | 18.383  | 578      | 53.555  |
|               | Iowa                 | 1.184   | 112      | 4.580   |
|               | Kansas               | 836     | 74       | 2.914   |
|               | Kentucky             | 11.200  | 523      | 36.592  |
|               | Louisiana            | 2.196   | 156      | 9.217   |
|               | Maine                | 454     | 35       | 1.271   |
|               | Maryland             | 7.031   | 420      | 23.706  |
|               | Massachusetts        | 6.786   | 491      | 28.634  |

Sales per category



Category Quantity

