




4.5 - 75V In  
50V Cap

VIN P1



GND

C14



+



Q2

Q1




Q1



C1 R4 R5



L1



10A DCDC  
ER 2024

C16



+

C15




+



VOUT

GND

0.8-24V Out



DZ1



C6 C7



C12 C8



C4 C3 C2

