

Crimes Per Month

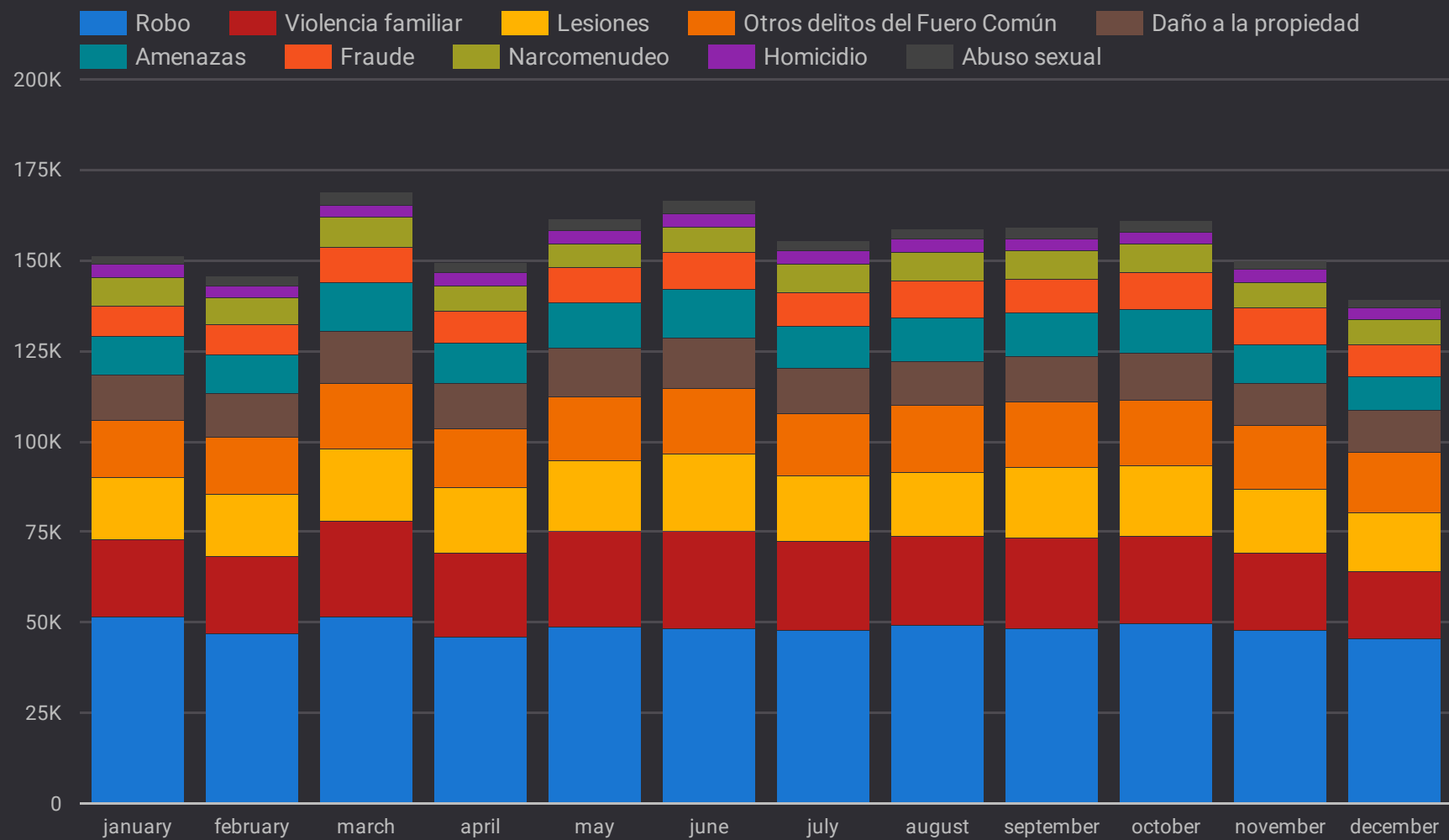
Jan 1, 2015 - Mar 31, 2024

entity_name

crime_type

year_nbr: 2023

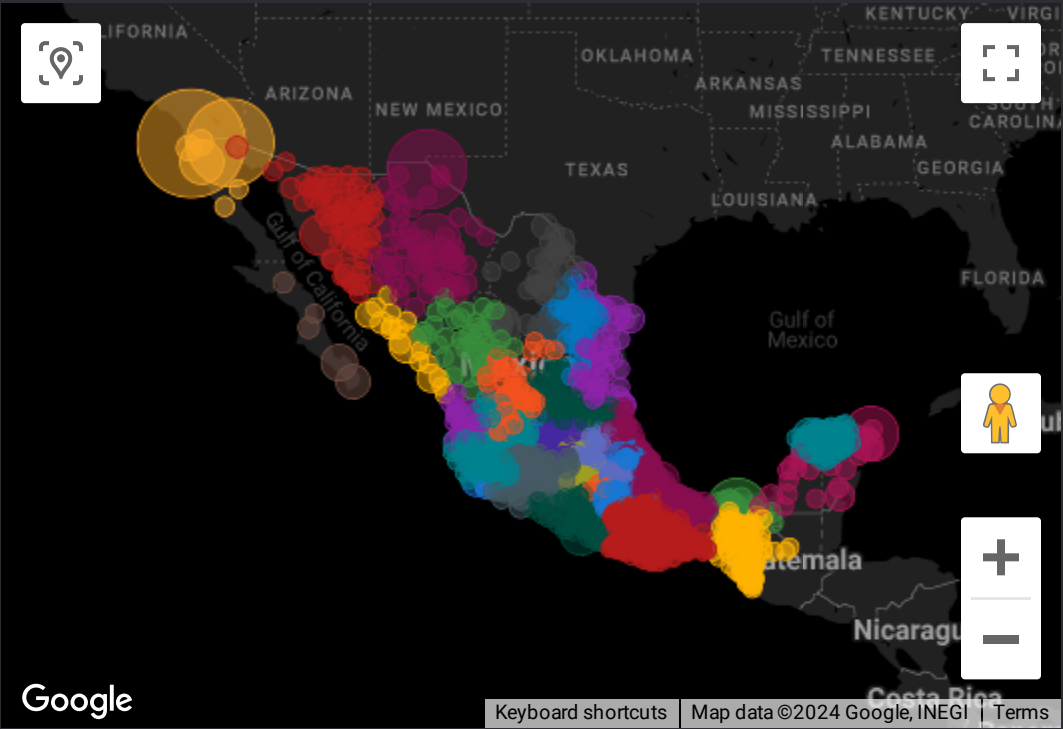
(1)



Crimes Per Geographical Region

Jan 1, 2015 - Mar 31, 2024

crimes
> 0



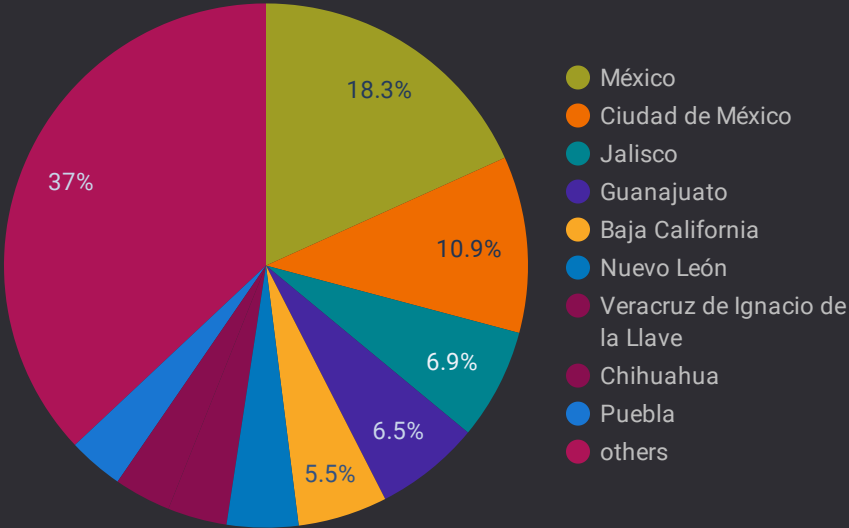
crime_type

entity_name	crimes
México	3,268,152
Ciudad de México	1,949,444
Jalisco	1,227,568
Guanajuato	1,162,205
Baja California	988,513
Nuevo León	788,757
Veracruz de Ignacio de la Llave	655,921
Chihuahua	628,142
Puebla	612,537

1 - 32 / 32

crimes
1 441,507

entity_name
Baja California México Jalisco
Guanajuato Chihuahua



	entity_name	municipality_na...	crimes
1.	Baja California	Tijuana	441,507
2.	México	Ecatepec de Morelos	402,108
3.	Jalisco	Guadalajara	383,196
4.	Guanajuato	León	363,410
5.	Baja California	Mexicali	341,905
6.	Chihuahua	Juárez	301,006
7.	Ciudad de México	Cuauhtémoc	299,509
8.	Ciudad de México	Iztapalapa	291,449
9.	Querétaro	Querétaro	288,856

1 - 100 / 2467