

12.64M

Revenue

1.47M

Total profit

11.61%

Profit margin

0.01%

Return rate

504.99

Cart value

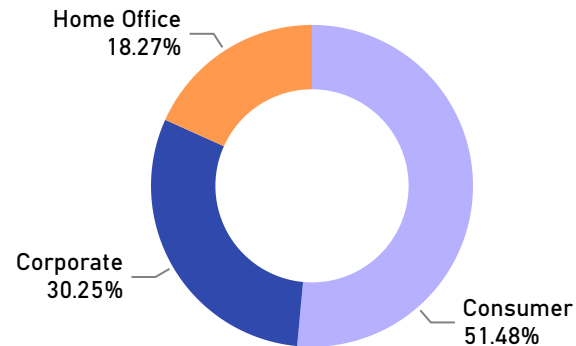
17.45%

CAGR

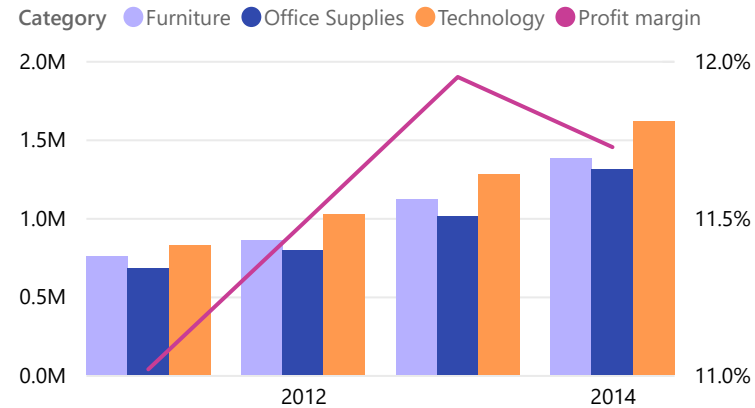
51.54%

Revenue YoY%

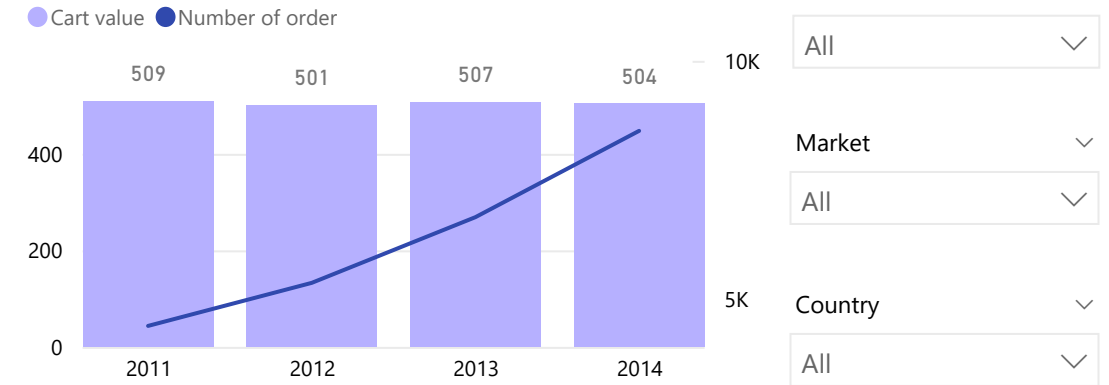
Sales by Segment



Sales and profit margin changes over time



Change in cart value and number of order



Year, Quarter, Month

All

Market

All

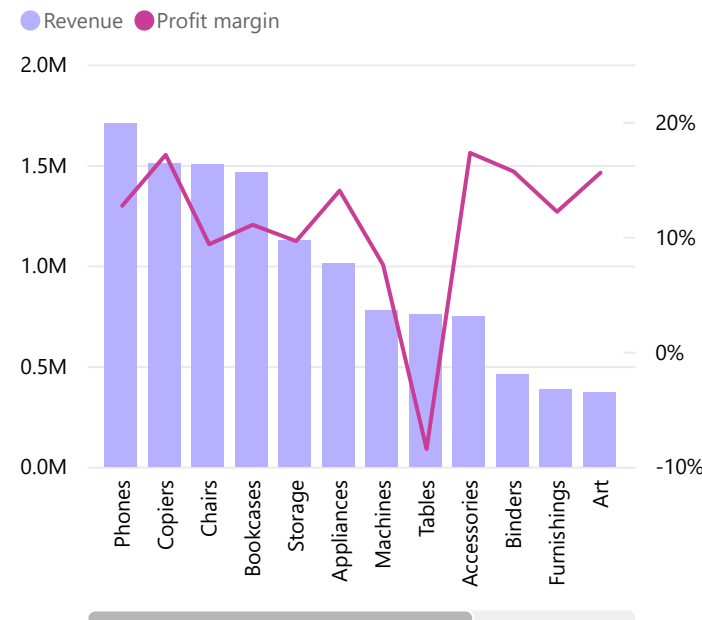
Country

All

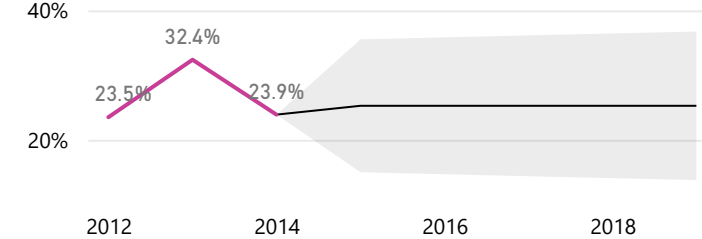
Sales by country

Market	Country	Sales
US	United States	2,297,200.86
APAC	Australia	925,235.85
EU	France	858,931.08
APAC	China	700,562.03
EU	Germany	628,840.03
LATAM	Mexico	622,590.62
APAC	India	589,650.11
EU	United Kingdom	528,576.30
APAC	Indonesia	404,887.50
LATAM	Brazil	361,106.42
EU	Italy	289,709.66
EU	Spain	287,146.68
Total		12,642,501.91

Sales and profit margin by Sub-Category



Yearly profit growth forecast



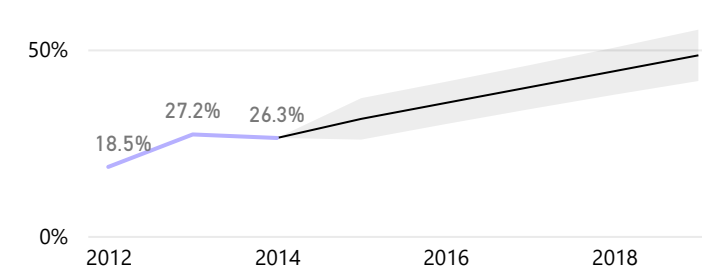
Segment

All

Category

All

Yearly revenue growth forecast



Ship Mode

All

Returned

All