


## Data Professional Survey Breakdown

## Country of Survey Takers

Country	Percentage
United States	45%
Other	55%
India	15%
United Kingdom	10%
United Kingdom	10%
Canada	10%

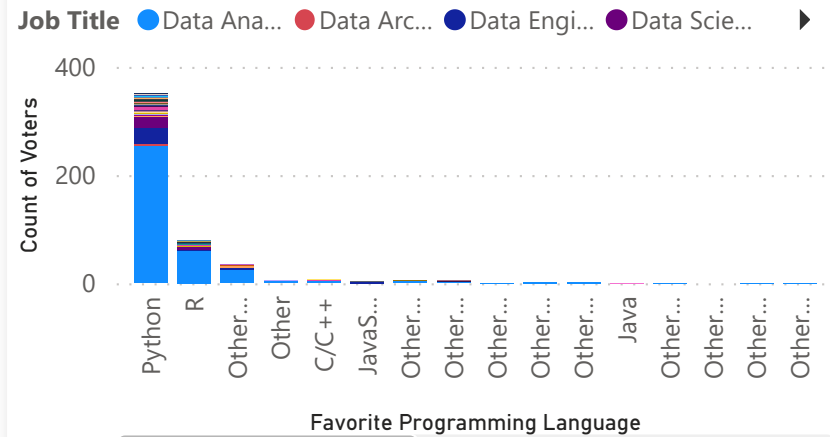


## Favorite Programming Language

**Job Title** ● Data Ana... ● Data Arc... ● Data Engi... ● Data Scie...

The chart displays the count of voters for various programming languages, categorized by job title. The y-axis represents the 'Count of Voters' from 0 to 400. The x-axis lists the programming languages: Python, R, Other..., C/C++, JavaS..., Other..., Other..., Other..., Other..., Other..., Java, Other..., Other..., Other..., and Other... The legend indicates four job titles: Data Analyst (blue), Data Architect (red), Data Engineer (dark blue), and Data Scientist (purple). Python is the most popular language, with a count of approximately 250 for Data Analysts. R is the second most popular, with a count of approximately 80 for Data Analysts. The other languages have much lower counts, mostly below 20.

Favorite Programming Language	Data Analyst	Data Architect	Data Engineer	Data Scientist
Python	250	10	10	10
R	80	5	5	5
Other...	30	5	5	5
Other...	5	5	5	5
C/C++	5	5	5	5
JavaS...	5	5	5	5
Other...	5	5	5	5
Other...	5	5	5	5
Other...	5	5	5	5
Other...	5	5	5	5
Other...	5	5	5	5
Java	5	5	5	5
Other...	5	5	5	5
Other...	5	5	5	5
Other...	5	5	5	5
Other...	5	5	5	5



630

Count of Survey Takers

29.87

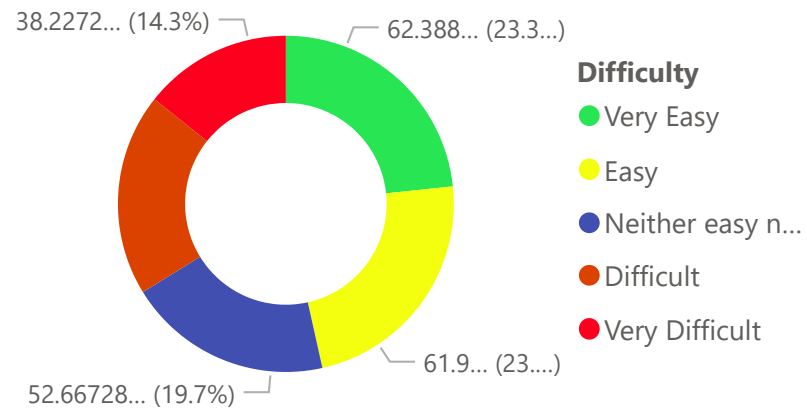
Average of Survey Takers

### Difficulty To Break into Data

**Difficulty**

- Very Easy
- Easy
- Neither easy nor difficult
- Difficult
- Very Difficult

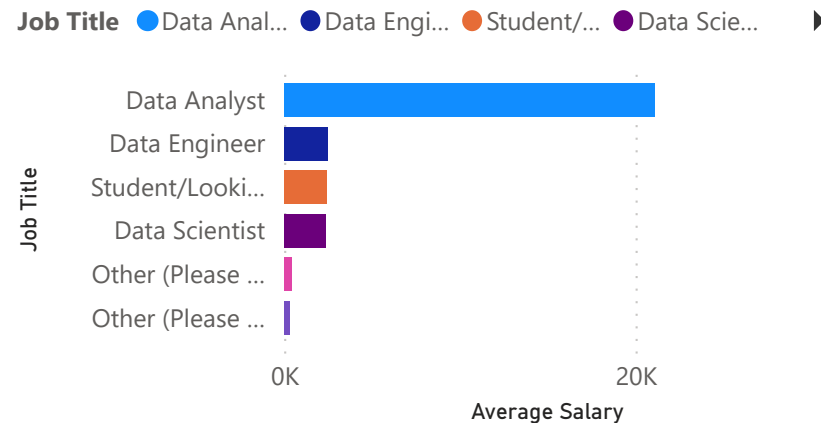
Difficulty	Percentage
Very Easy	23.3%
Easy	23.3%
Neither easy nor difficult	19.7%
Difficult	14.3%
Very Difficult	14.3%




## Average Salary By Job Title

**Job Title** ● Data Anal... ● Data Engi... ● Student/... ● Data Scie...

Job Title	Average Salary
Data Analyst	~20K
Data Engineer	~5K
Student/Looki...	~5K
Data Scientist	~5K
Other (Please ...)	~1K
Other (Please ...)	~1K



### Happiness With Work Life Balance




0 5.74 10

Category	Score
Happiness With Work Life Balance	5.74



### Happiness With Salary



0 4.27 10

