




Manual For nSales


The Perfect Sales/Purchase Solution



When you run the Application this login window appears. Enter username and Password to login.

Click This icon to go to Sales/Purchase window. This is the default window When you run the Application.

The screenshot shows the 'Point of Sales' application window. The title bar at the top reads 'Point of Sales'. Below it is a menu bar with 'File', 'Options', 'Others', and 'About'. A toolbar contains icons for a shopping bag (highlighted with a red box), recycling, a document with a pencil, a yellow diamond warning sign, a notepad, hands holding money, a calculator, and a shield. The main header area features a pink 'ANNAN' logo, the store name 'Mannan Cloth Store' in cursive, and a user profile icon. The central part of the screen displays 'Sales and Purchases' in large bold letters above a table. The table has columns for Model, Generic, Type, Price, Quantity, Sub Total, and an empty column. On the left, there are three vertical tabs: 'Products' (selected), 'Accounting', and 'Info and Ledgers'. At the bottom, there's a control panel with 'Remove' (trash icon) and 'Clear' (X icon) buttons, 'Sell' (shopping cart icon) and 'Purchase' (shopping bag icon) buttons, a summary box showing 'Total: 0', 'Less: 0', and 'Payment: 0', and a 'Calculate' button (calculator icon).



Mannan Cloth Store

Date: 2012-12-03

Name of the Party:

Address:

Mobile:

Telephone:


Payment Type: ☒ Advance ☐ Due

Product ID	Unit Price	Quantity	Sub Total
a200002	3250	1	3250

Sign of Issuer: Amount: TK
Issued By: NR

Continue Without Printing Print Memo

This is the memo for any sales or Purchases. Fill up the fields for saving the customer's Information in Database.



Mannan Cloth Store

Date: 2012-12-03

Name of the Party:

Address:

Mobile:

Telephone:

Payment Type: ☒ Advance ☐ Due

Product ID	Unit Price	Quantity	Sub Total
a200002	3250	1	3250

Transaction is Successful

OK

Sign of Issuer: Amount: TK
Issued By: NR

Continue Without Printing Print Memo









Print the memo or you can continue transaction without printing it.



[illegible]

Now Click on this tab to view Accounting Section.
There are four sections:
Banking, Salary(Worker),
Parties and Expenses

Point of Sales

File Options Others About

 Mannan Cloth Store 

Banking Salary Parties **Expenses**

Products

Accounting

Info and Ledgers

Amount Spent: 8000









Spent on: Official Expenses



Issued By: NR

Entry

Point of Sales

File Options Others About

 Mannan Cloth Store 

Show Party Ledger History Show General Ledger History Show Bank Transaction History Sales and Purchased History

Products

Accounting

Info and Ledgers

By clicking on any of the indicated area You can go to the ledger section.

Point of Sales

FileOptionsOthersAbout

Mannan Cloth Store

Products

Show Party Ledger History

Show General Ledger History

Show Bank Transaction History

Sales and Purchased History

Accounting

Party Ledger

Filter by Date: 12/ 3/2012 TO 12/ 3/2012 Show All

ID	Date	Party Name	Payment	Amount	Issued By	Mobile	Phone	Address
<input type="checkbox"/> 1	12/3/2012	nainam	Advance	5000	Sign of Issuer:	0167...		habijabi
<input type="checkbox"/> 2	12/3/2012	nainam	Advance	3250	Sign of Issuer:	0167...		KUET, Khulna

Clear All

Remove

Info and Ledgers

Point of Sales

FileOptionsOthersAbout

Mannan Cloth Store

Products

Show Party Ledger History

Show General Ledger History

Show Bank Transaction History

Sales and Purchased History

Accounting

General Ledger

Filter by Date: 12/ 3/2012 TO 12/ 3/2012 Show All

Account Name: Discount Account

Date	Particulars	Amount
12/2/2012	Purchases Account	3900
12/2/2012	Sales Account	3900
12/2/2012	Sales Account	1950
12/2/2012	Sales Account	19750
12/3/2012	Sales Account	36150
12/3/2012	Purchases Account	9750
12/3/2012	Sales Account	11700
12/3/2012	Sales Account	8350
12/3/2012	Sales Account	2500
12/3/2012	Sales Account	3900
12/3/2012	Sales Account	3900
12/3/2012	Sales Account	3900
12/3/2012	Sales Account	3900
12/3/2012	Sales Account	3900

Info and Ledgers

© 2013 Pearson Education, Inc. or its affiliate(s). All rights reserved. This publication is protected by copyright. Any unauthorized distribution or reproduction of this work is illegal. All other rights reserved.

11



Click here for
Challan Option.

MANNAN

Mannan Cloth Store

Date: 2012-12-03

Name of Party:

No. of Carriage: Weight:

Truck Number:

Total Amount: TK

Issued By: NR

Challan

[Show Challan History](#)



Click here for
Gate Pass Option.

MANNAN

Mannan Cloth Store

Date: 2012-12-03

Subject:

Amount: TK

Issued By: NR

Gate Pass

[Show Gate Pass History](#)



Click here for
Code Converter.

ConverterManual

Converter

Amount

Code

Code

Amount



User Name

Password

Re-type Password

User Type

Click here to add new user.

Shortcut Keys:

Ctrl+M
Ctrl+Shift+C
Ctrl+R

Manual Control
Code Converter
Registration