



People Analytics Report

Non-Travel

Travel_Frequen...

Travel_Rarely

Overall Employee

1470

Attrition

237

Attrition Rate

16.1%

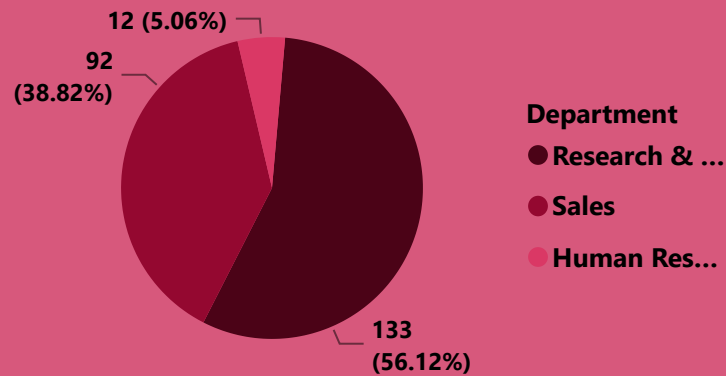
Active E mployee

1233

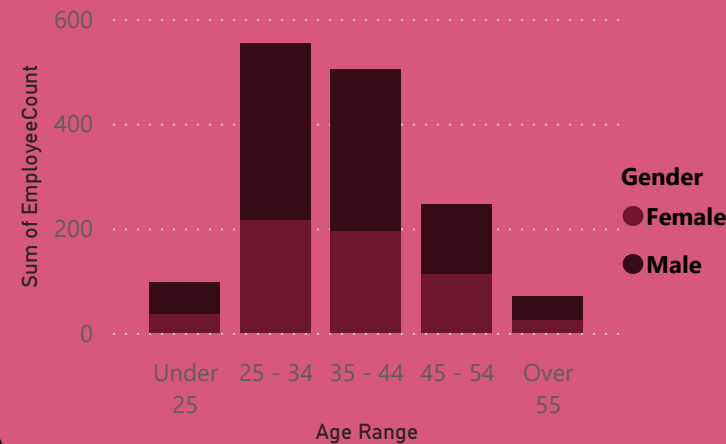
Average Age

37

Sum of Attrition Attrition By Department

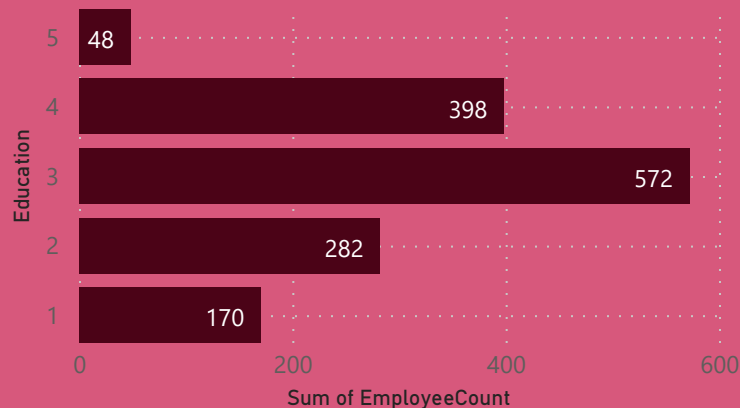


Employee Count By Age Bracket and Gender



EducationField	1	2	3	4	Total
Human Resources	6	8	5	8	27
Life Sciences	113	101	188	204	606
Marketing	33	40	35	51	159
Medical	95	87	148	134	464
Other	16	16	23	27	82
Technical Degree	26	28	43	35	132
Total	289	280	442	459	1470

Attrition Count By Education




Attrition Count by Gender for Different Age Groups

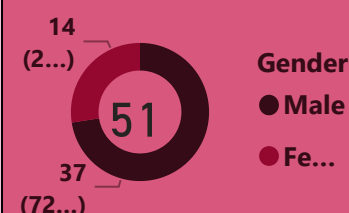
Under 25



25 - 34



35 - 44



45 - 54

