

# **Fulfulde Fonts**

## **Keyboard Layout Charts**

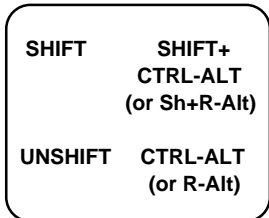
for use with the

**Fulfulde - Aissata, Fulfulde - Fuuta, and Fulfulde - Pulaar Fonts**

by

Abdoulaye and Ibrahima Barry

2008




**Diacritical Marks:** • There are three vowel-doubling signs: ̥ (shift-A) for over ɓ only, and two for other vowels, ̥̥ (shift-I) over letters, and ̥̥̥ (shift-P) (below line, between or after letters).

- Use the apostrophe ̣̣ on shift-n for elision (ʔ̣̣). The apostrophe on ' is the English single quote.

**ZWNJ:** Zero-width non-joiner (shift-J). Enters an invisible character that stops letter joining.

- For short portions of isolated-character text, type shift-J before each letter.
- For long portions of isolated-character text, use the Fulfulde - Aissata font, or type linked text in the Fulfulde - Fuuta font, select the text, and change the font to Fulfulde - Aissata.

**ZWJ:** Zero-width joiner (shift-H). Type shift-H (zwj) after isolated character to force initial, before isolated character to force final, or before and after isolated character to force medial.



Placement of Characters on Keys:

SHIFT	SHIFT+ CTRL-ALT (or Sh+R-Alt)
UNSHIFT	CTRL-ALT (or R-Alt)


**Diacritical Marks:**

- There are three vowel-doubling signs: ̥ (shift-A) for over ɓ only, and two for other vowels, ̥̥ (shift-I) over letters, and ̥̥̥ (shift-P) (below line, between or after letters).
- Use the apostrophe ʼ on shift-n for elision (ɓʼɓ). The apostrophe on ' is the English single quote.

**ZWNJ:** Zero-width non-joiner (shift-J). Enters an invisible character that stops letter joining.

- For short portions of isolated-character text, type shift-J before each letter.
- For long portions of isolated-character text, use the Fulfulde - Aissata font, or type linked text in the Fulfulde - Fuuta font, select the text, and change the font to Fulfulde - Aissata.

**ZWJ:** Zero-width joiner (shift-H). Type shift-H (zwj) after isolated character to force initial, before isolated character to force final, or before and after isolated character to force medial.



Placement of  
Characters on Keys:

SHIFT	SHIFT+ CTRL-ALT (or Sh+R-Alt)
UNSHIFT	CTRL-ALT (or R-Alt)

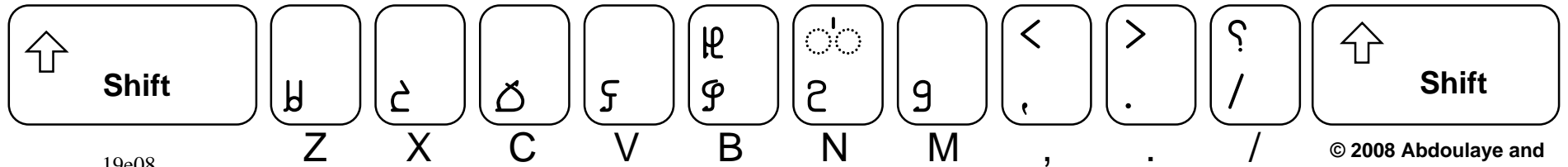
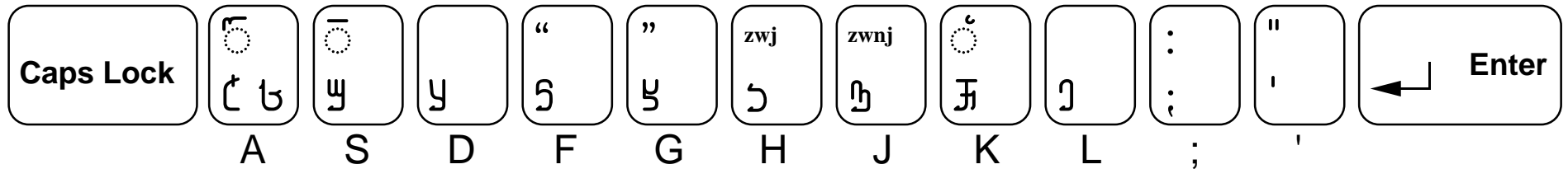
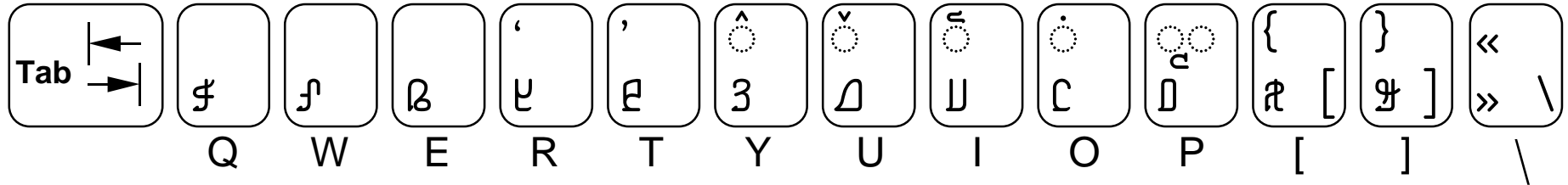
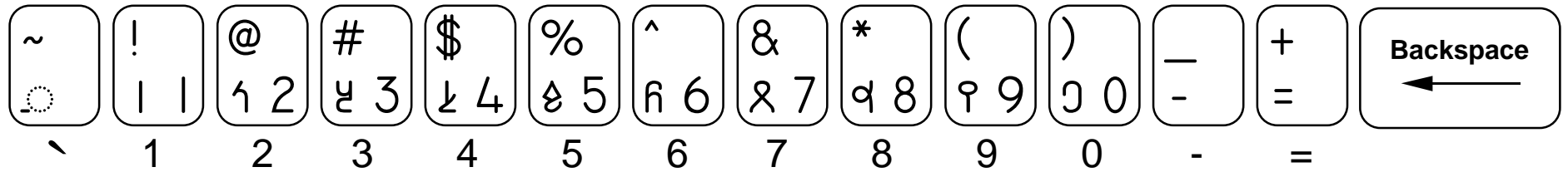
**Diacritical Marks:** • There are three vowel-doubling signs: ā (shift-A) for over ɓ only, and two for other vowels, ē (shift-I) over letters, and ē̄ (shift-P) (below line, between or after letters).

- Use the apostrophe ʼ on shift-n for elision (ɓʼɓ). The apostrophe on ' is the English single quote.

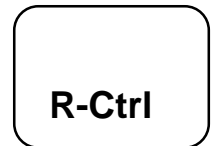
**ZWNJ:** Zero-width non-joiner (shift-J). Enters an invisible character that stops letter joining.

- For short portions of isolated-character text, type shift-J before each letter.
- For long portions of isolated-character text, use the Fulfulde - Aissata font, or type linked text in the Fulfulde - Fuuta font, select the text, and change the font to Fulfulde - Aissata.

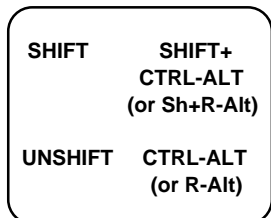
**ZWJ:** Zero-width joiner (shift-H). Type shift-H (zwj) after isolated character to force initial, before isolated character to force final, or before and after isolated character to force medial.



© 2008 Abdoulaye and  
Ibrahima Barry



Placement of  
Characters on Keys:



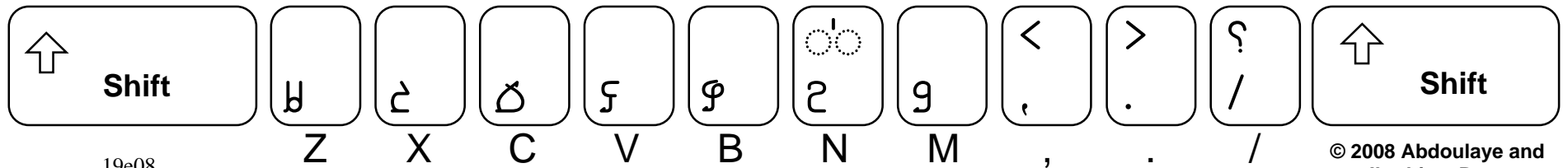
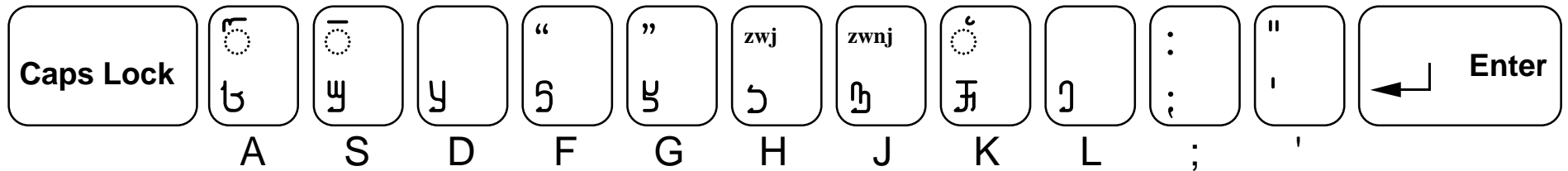
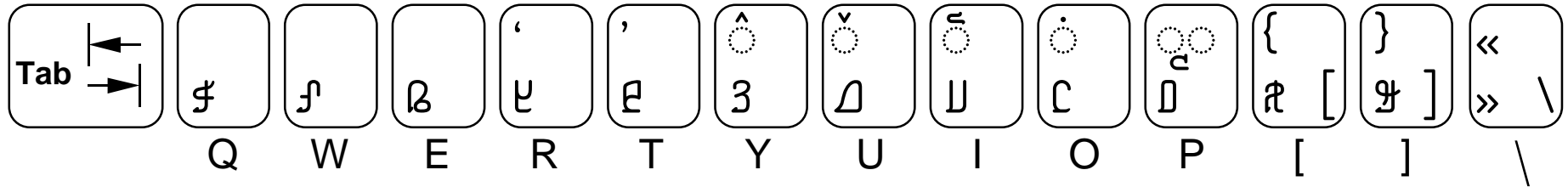
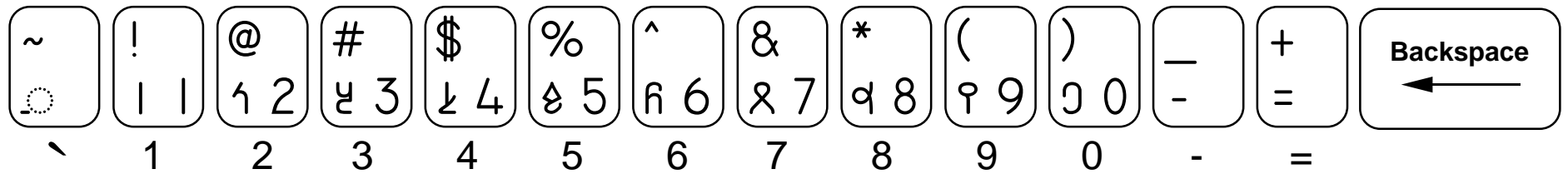
**Diacritical Marks:**

- There are three vowel-doubling signs: ɓ̂ (shift-A) for over ɓ only, and two for other vowels, ɓ̃ (shift-I) over letters, and ɓ̣ (shift-D) (below line, between or after letters).
- Use the apostrophe ɓ̣ on shift-n for elision (ɓ̣ɓ̣). The apostrophe on ' is the English single quote.

**ZWNJ:** Zero-width non-joiner (shift-J). Enters an invisible character that stops letter joining.

- For short portions of isolated-character text, type shift-J before each letter.
- For long portions of isolated-character text, use the Fulfulde - Aissata font, or type linked text in the Fulfulde - Fuuta font, select the text, and change the font to Fulfulde - Aissata.

**ZWJ:** Zero-width joiner (shift-H). Type shift-H (zwj) after isolated character to force initial, before isolated character to force final, or before and after isolated character to force medial.

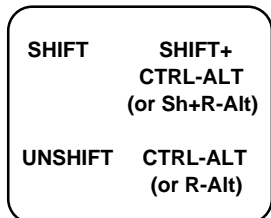


19e08

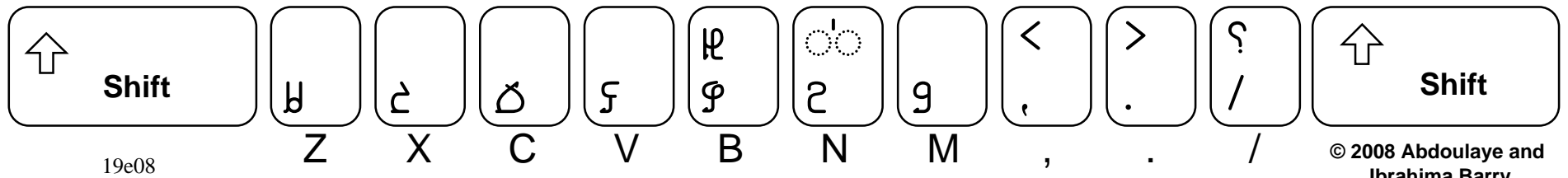
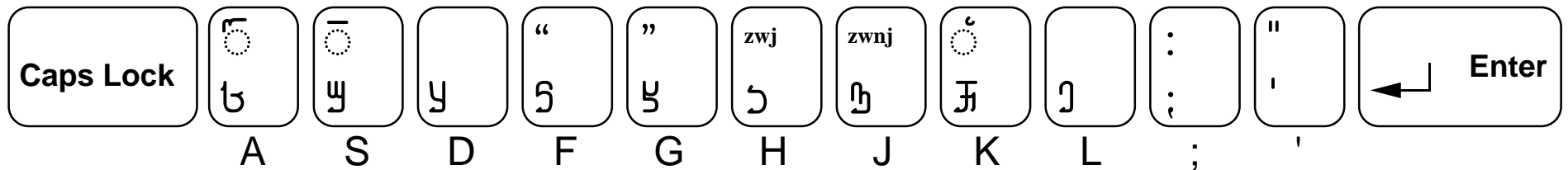
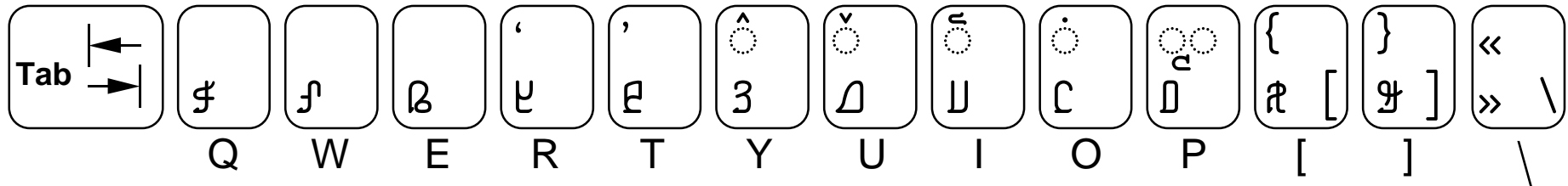
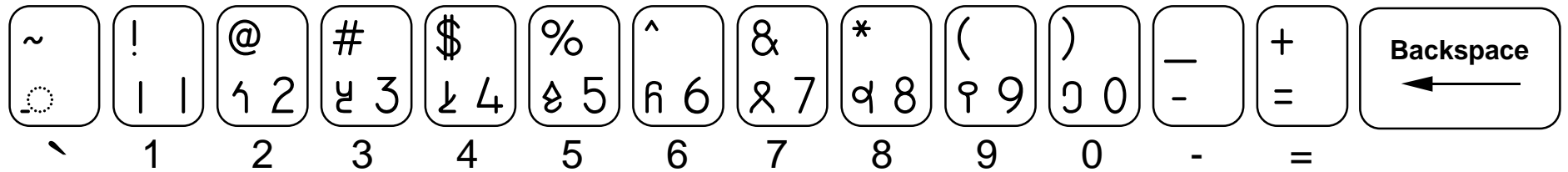
© 2008 Abdoulaye and  
Ibrahima Barry



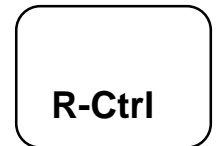
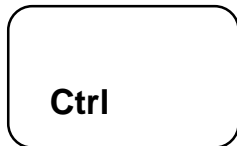
Placement of  
Characters on Keys:



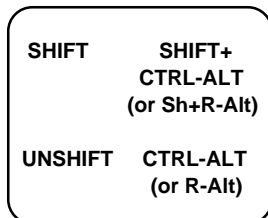
**Diacritical Marks:** • There are three vowel-doubling signs: ̊ (shift-A) for over ɓ only, and two for other vowels, ̋ (shift-I) over letters, and ̌ (shift-P) (below line, between or after letters).  
• Use the apostrophe ʼ on shift-n for elision (ɓʼɗ). The apostrophe on ' is the English single quote.  
**ZWNJ:** Zero-width non-joiner (shift-J). Enters an invisible character that stops letter joining.  
• For short portions of isolated-character text, type shift-J before each letter.  
• For long portions of isolated-character text, use the Fulfulde - Aissata font, or type linked text in the Fulfulde - Fuuta font, select the text, and change the font to Fulfulde - Aissata.  
**ZWJ:** Zero-width joiner (shift-H). Type shift-H (zwj) after isolated character to force initial, before isolated character to force final, or before and after isolated character to force medial.



© 2008 Abdoulaye and  
Ibrahima Barry



Placement of  
Characters on Keys:



**Diacritical Marks:** • There are three vowel-doubling signs: ɓ̌ (shift-A) for over ɓ only, and two for other vowels, ɗ̌ (shift-I) over letters, and ɓ̈ (shift-P) (below line, between or after letters).

• Use the apostrophe ɔ̌ on shift-n for elision (ɣ̌ɔ̌). The apostrophe on ' is the English single quote.

**ZWNJ:** Zero-width non-joiner (shift-J). Enters an invisible character that stops letter joining.

• For short portions of isolated-character text, type shift-J before each letter.

• For long portions of isolated-character text, use the Fulfulde - Aissata font, or type linked text in the Fulfulde - Fuuta font, select the text, and change the font to Fulfulde - Aissata.

**ZWJ:** Zero-width joiner (shift-H). Type shift-H (zwj) after isolated character to force initial, before isolated character to force final, or before and after isolated character to force medial.