

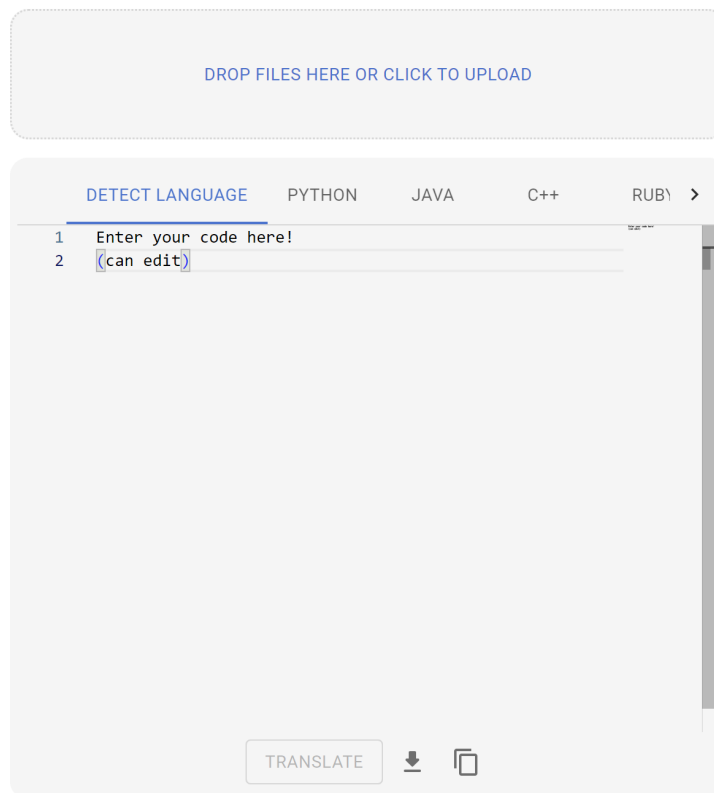
Ananas User Guide – How To Use?

1. Sign in / Sign up with email and password or with an authorized third party



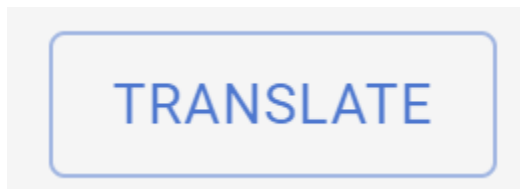
a.

2. Upload or type input code



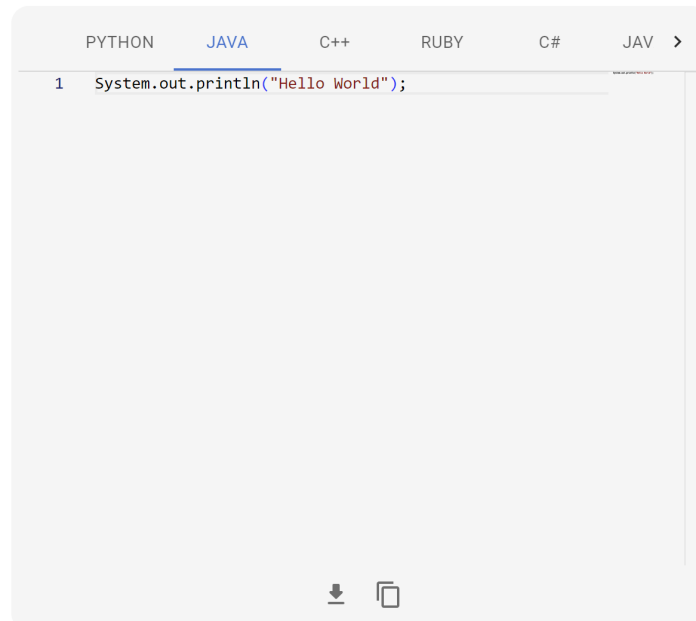
a.

3. Select output language & Hit translate



a.

4. Observe translated code and copy or download.



a.

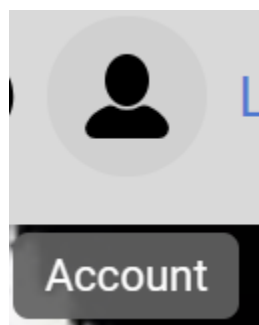
5. View Previous Translations in translation history below

Translation History

Python → Java Date: 3/26/2024, 6:46:16 PM	▼	👁	🗑
Detect Language → Python Date: 3/26/2024, 6:06:00 PM	▼	👁	🗑
Detect Language → Python Date: 3/26/2024, 6:05:41 PM	▼	👁	🗑

a.

6. Manage / Delete account details



a.



Account Details

Name: Ananas

Email: Ananas@gmail.com

UPDATE NAME

DELETE ACCOUNT

b.