

CSC 342 Project Proposal

Web Development Members

Team 6

Monis Khan mmkhan2@ncsu.edu

Eric Davis emdavis@ncsu.edu

Design Members

Team 1

Mark Malek mwmalek@ncsu.edu

Chelsea Brown cabrown8@ncsu.edu

Tagline:

Improving project management through visual timelines and qualitative analysis.

Approach:

They key user interface items that they want to be delivered are a functioning animated timeline that has the ability to be shifted in two week chunks. Also, they want the opacity to change based on what state the timeline and selection are in. They want the ability to have an accordion type list that will open with a “foldering” motion. They also wanted to include their graph image in the final analysis display.

To implement their design we will be using jQuery to animate changes so they are transitions and not immediate and jarring. We will be using state changes to make elements hidden/shown for display purposes. In addition, we will be using some of their rendered images for backgrounds and such.

As our references, we will be looking at codepen to see if there are any timelines or accordions that we can base our designs off of. We will also be using a fair number of jQuery calls to use the animate and transition of opacity. We will also be searching for the ‘foldering’ design that they wanted to employ.

Early prototypes:

Please see attached images below from the design members. We are going to try to bring their design to life as close as possible.

Grading milestones:

Milestone	Potential Credit
Static surrounding UI (pretty)	15%
Working timeline <ol style="list-style-type: none">1. Gradient coloring based on time shift from current date2. Drag to move in two week increments3. Color coded to match different projects4. Things become opaque based on project state	35%
Click on project <ol style="list-style-type: none">1. Causes other parts of the UI to become opaque2. Displays date relevant to the current selected project3. Allows filtering by project details	25%
Graph of analysis <ol style="list-style-type: none">1. Graph that details information about a project	25%
Foldering effects <ol style="list-style-type: none">1. Pretty animated effect when certain parts of UI 'open' to show details	+10% Extra credit
Comments page <ol style="list-style-type: none">1. Shows comments that have been made about a project	+10% Extra credit

Image 1:

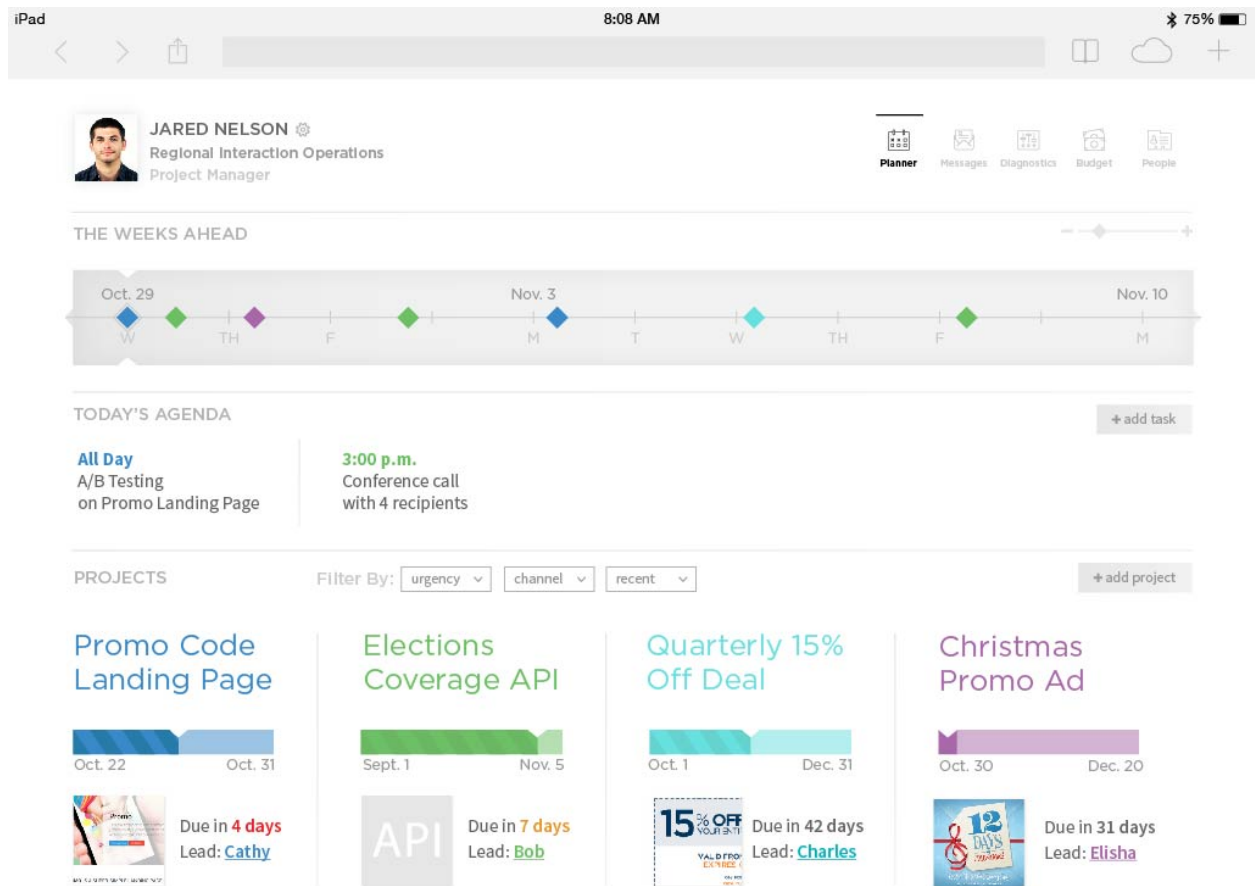


Image 2:

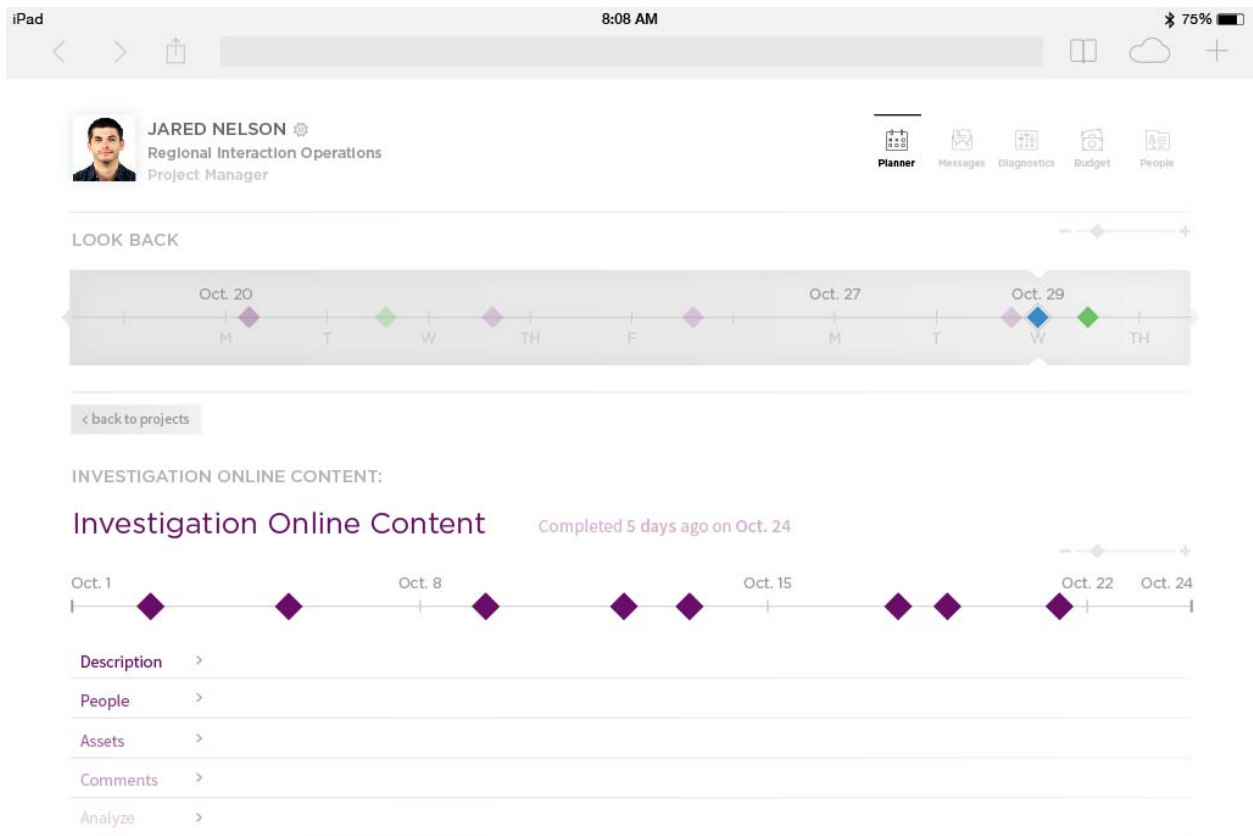


Image 3:

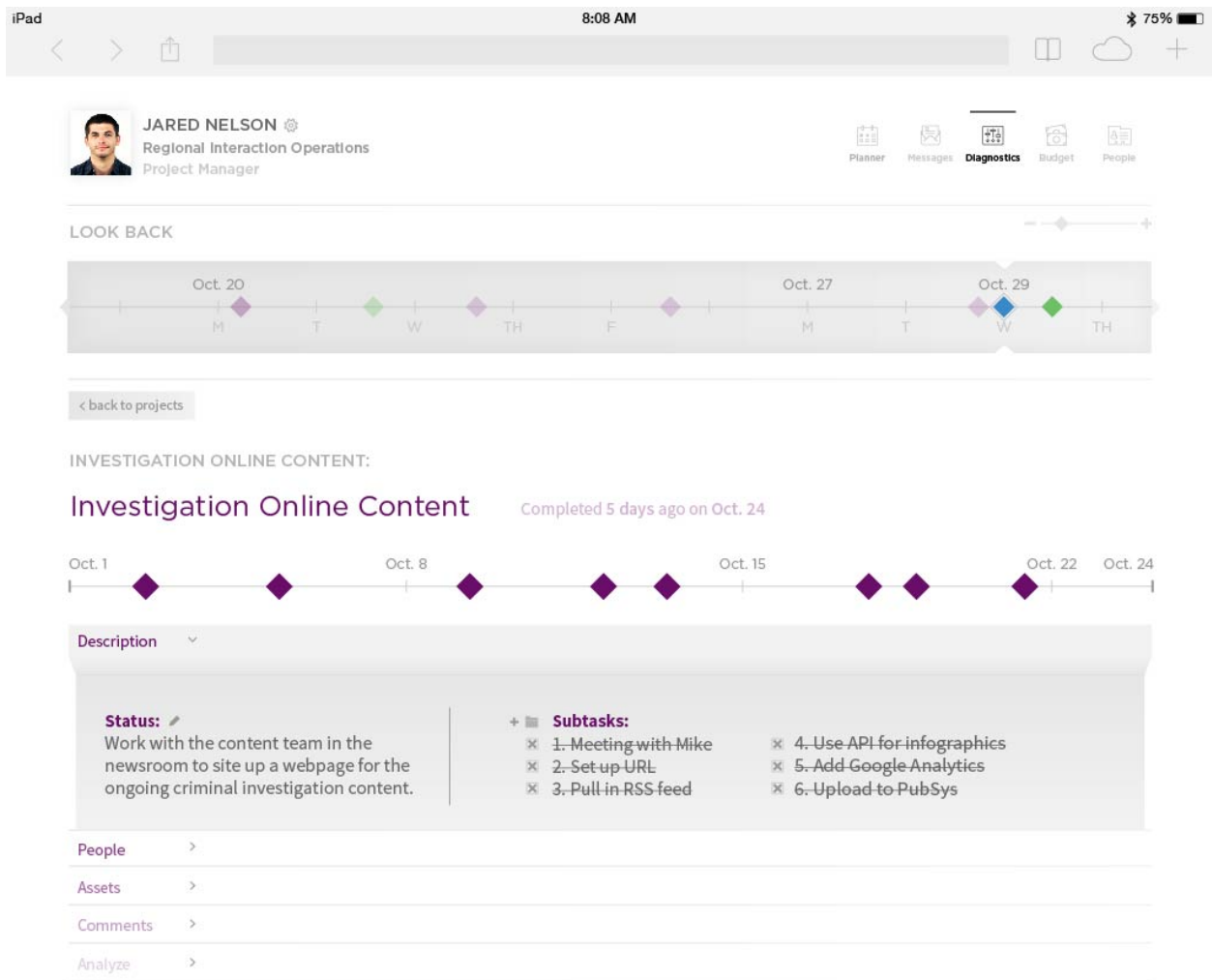


Image 4:

