



Formação Power BI Analyst

Desafio de Projeto da DIO

Sales Report

Seleção de Datas

01/09/2013



01/12/2014



118,73 Mi

Total de Vendas

1,13 Mi

Unidades Vendias

9,21 Mi

Total de descontos

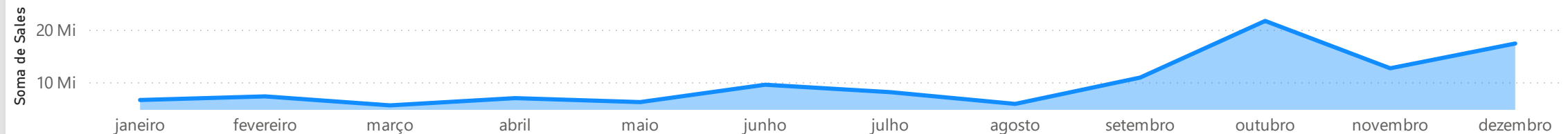
9,21 Mi

Total de descontos

101,83 Mi

Soma de COGS

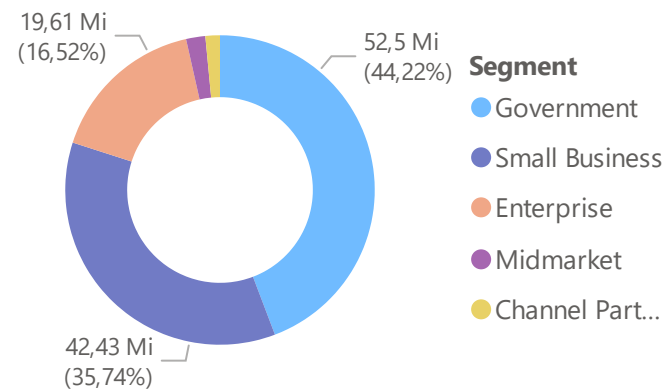
Soma de Sales por Mês



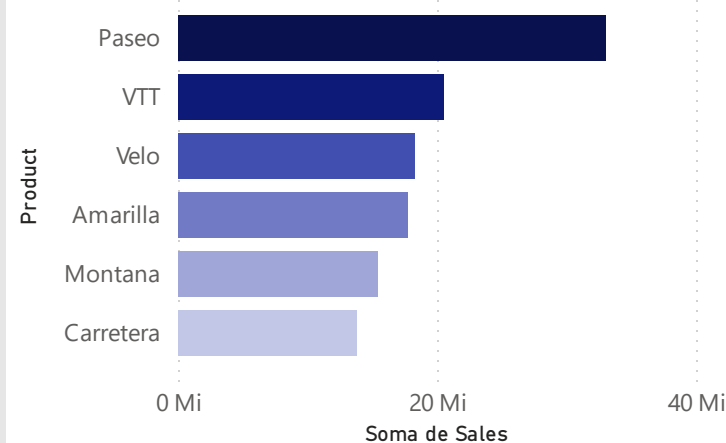
Vendas Pie

Bar Chart

Pie Chart



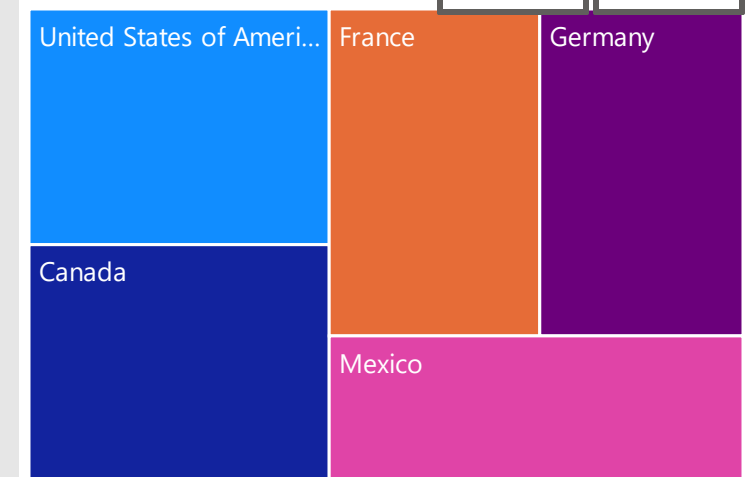
Soma de Sales por Product



Vendas x Tree

Geo Chart

Tree Chart





Report de Lucro Detalhado

2013

2014

Ano

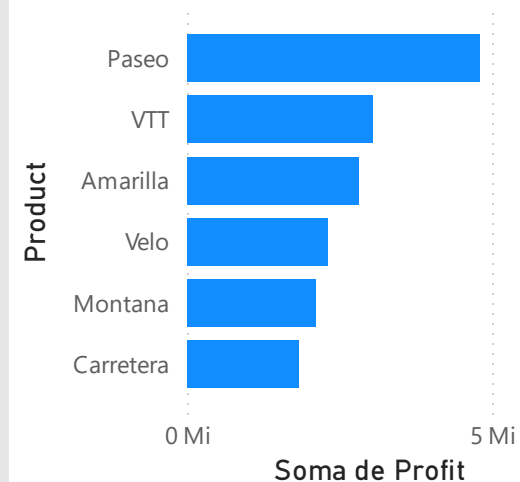
Country

Soma de Profit
16.893.702,26


2013
3.878.464,51

2014
13.015.237,75

Soma de Profit por Product



Soma de Profit por Segment



Soma de Profit por Trimestre

