



# AtliQ - Presence Insights

Month

01 April 2022

02 May 2022

01 June 2022

77%

Presence %

11.09%

WFH %

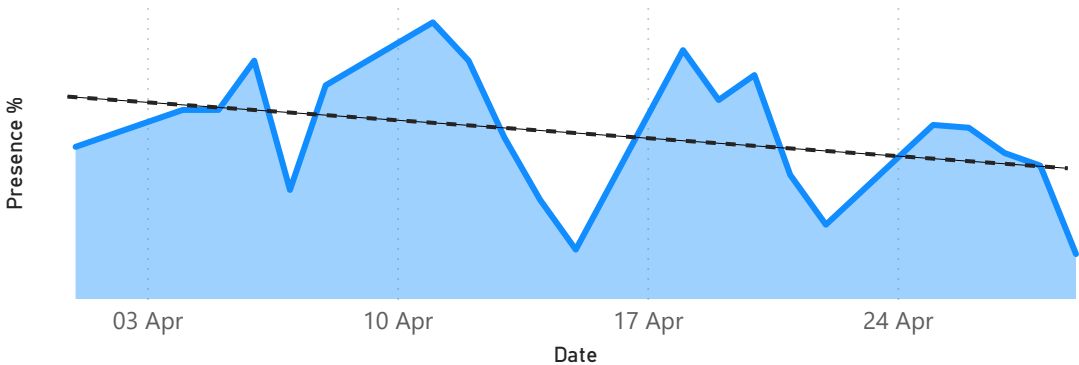
0.43%

SL %

Name	Presence %	WFH %	SL %
Bo Cordova	38.10%	37.50%	0.00%
Boston Morse	100.00%	0.00%	0.00%
Briley Orr	90.48%	5.26%	0.00%
Cason David	85.71%	5.56%	2.38%
Caylee Meadows	61.90%	23.08%	0.00%
Chad Macias	57.14%	33.33%	0.00%
Total	76.97%	11.09%	0.43%

Name	01 April 2022	04 April 2022	05 April 2022
Adriel Pace	P	P	P
Adyson Moyer	P	P	P
Ana Little	P	P	HPL
Andrew Cummings	P	P	P
April Ayers	P	P	P
Ayanna Atkins	WFH	P	P
Total	HML	HPL	HPL

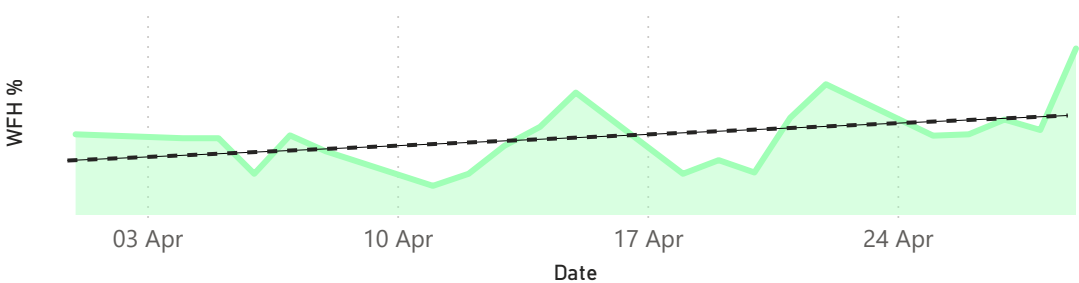
Presence % by Date



1 Day of week Presence %

Fri	70.98%
Mon	82.96%
Thu	71.92%
Tue	80.58%
Wed	79.87%
Total	76.97%

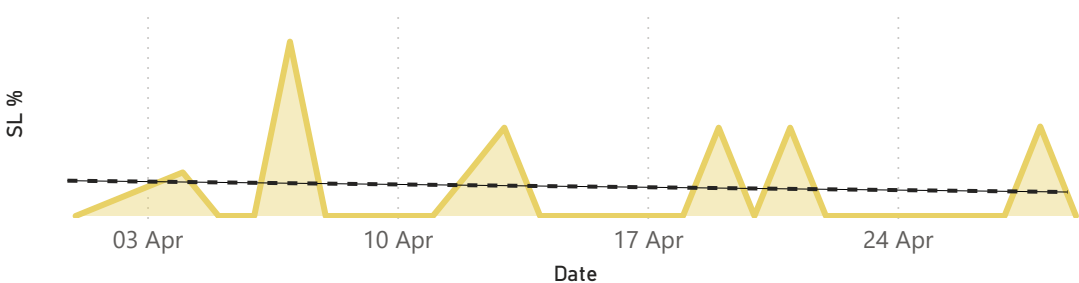
WFH % by Date



1 Day of week WFH %

Fri	0.16
Mon	0.08
Thu	0.13
Tue	0.09
Wed	0.09
Total	0.11

SL % by Date



1 Day of week SL %

Fri	0.00
Mon	0.00
Thu	0.01
Tue	0.00
Wed	0.00
Total	0.00