

Already have an account? [Sign in](#)

Welcome to GitHub!


Let's begin the adventure

Enter your email*

→ enuris2023@gmail.com

Continue


By creating an account, you agree to the [Terms of Service](#). For more information about GitHub's privacy practices, see the [GitHub Privacy Statement](#). We'll occasionally send you account-related emails.

 © 2024 GitHub, Inc. [Terms](#) [Privacy](#) [Security](#) [Status](#) [Docs](#) [Contact](#) [Manage cookies](#) [Do not share my personal information](#)

Welcome to GitHub!

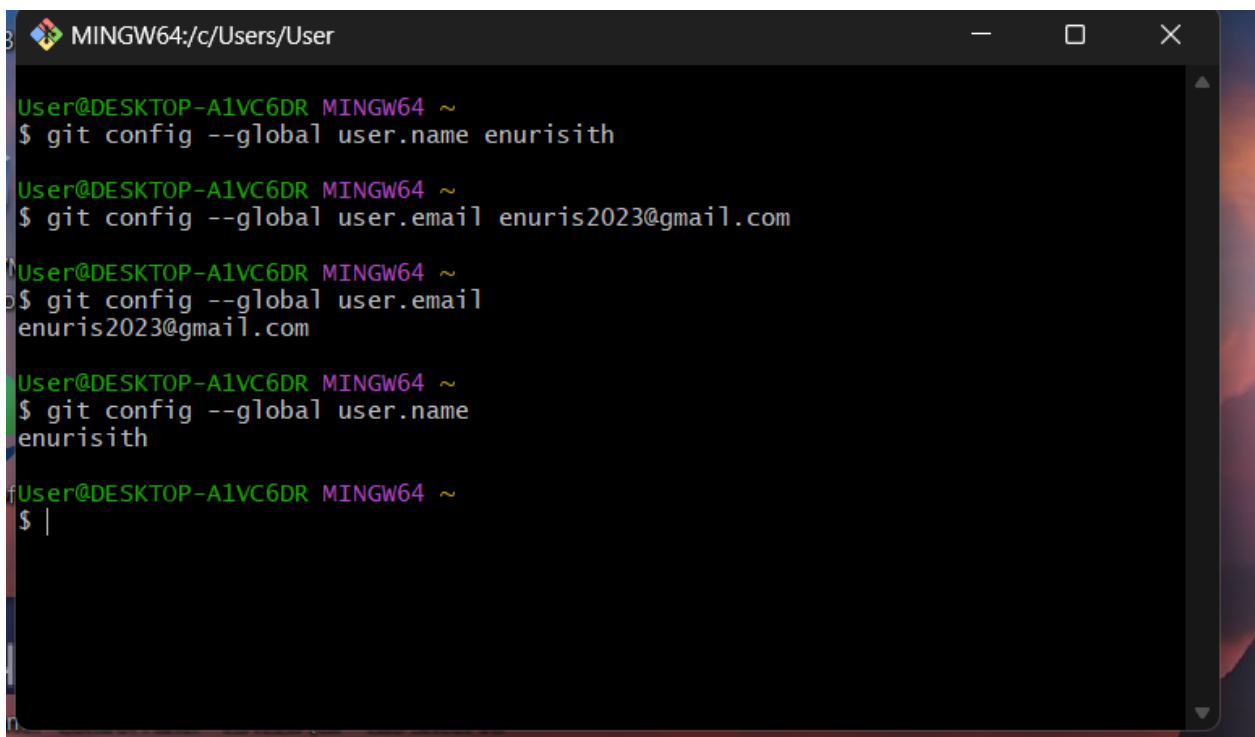
Let's begin the adventure

Verify your account



By creating an account, you agree to the [Terms of Service](#). For more information about GitHub's privacy practices, see the [GitHub Privacy Statement](#). We'll occasionally send you account-related emails.

Your account was created successfully. Please sign in to continue

A screenshot of a Windows terminal window titled "MINGW64:/c/Users/User". The terminal shows a series of git configuration commands being entered and executed. The prompt is "User@DESKTOP-A1VC6DR MINGW64 ~". The commands are: 1. "\$ git config --global user.name enurisith", 2. "\$ git config --global user.email enuris2023@gmail.com", 3. "\$ git config --global user.email enuris2023@gmail.com", 4. "\$ git config --global user.name enurisith", and 5. "\$ |". The terminal has a dark background with light-colored text. The window has standard Windows window controls (minimize, maximize, close) in the top right corner.

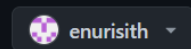
```
MINGW64:/c/Users/User
User@DESKTOP-A1VC6DR MINGW64 ~
$ git config --global user.name enurisith
User@DESKTOP-A1VC6DR MINGW64 ~
$ git config --global user.email enuris2023@gmail.com
User@DESKTOP-A1VC6DR MINGW64 ~
$ git config --global user.email
enuris2023@gmail.com
User@DESKTOP-A1VC6DR MINGW64 ~
$ git config --global user.name
enurisith
User@DESKTOP-A1VC6DR MINGW64 ~
$ |
```

Create a new repository

A repository contains all project files, including the revision history. Already have a project repository elsewhere? [Import a repository.](#)

Required fields are marked with an asterisk (*).

Owner *



Repository name *

SCS1303

✔ SCS1303 is available.

Great repository names are short and memorable. Need inspiration? How about **musical-octo-barnacle** ?

Description (optional)

This is a course introduction

☒  **Public**

Anyone on the internet can see this repository. You choose who can commit.

☐  **Private**

You choose who can see and commit to this repository.

Initialize this repository with:






☒ **Add a README file**

This is where you can write a long description for your project. [Learn more about READMEs.](#)

Add .gitignore

.gitignore template: **None**

Choose which files not to track from a list of templates. [Learn more about ignoring files.](#)


ues  Pull requests  Actions  Projects  Wiki  Security  Insights  Settings

SCS1303 /



Drag additional files here to add them to your repository

Or [choose your files](#)

 Untitled Diagram.drawio




Commit changes




Add files via upload


Add an optional extended description...


[Issues](#) [Pull requests](#) [Actions](#) [Projects](#) [Wiki](#) [Security](#) [Insights](#) [Settings](#)


 **SCS1303** Public



[Pin](#) [Unwatch](#) 1



 main  1 Branch  0 Tags





[Add file](#) 

[Code](#) 

 **enurisith** Add files via upload 6a30ffa · now  **3 Commits**

 README.md	Update README.md	12 minutes ago
 Untitled Diagram.drawio	Add files via upload	now

 **README** 

SCS1303

This is a course introduction This is a new line