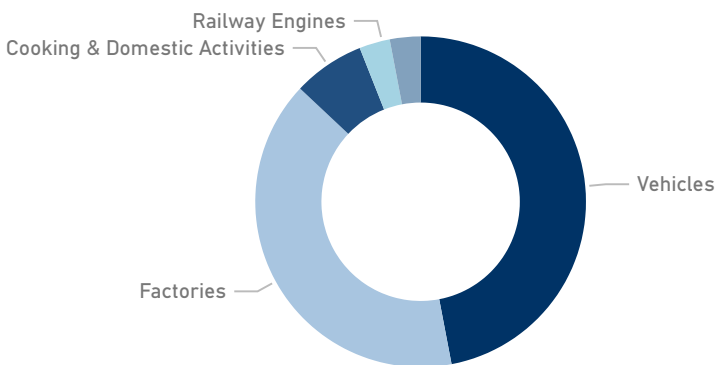


Global Air Pollution Analysis

This dashboard provides an analysis of global air pollution sources and emissions by pollutant, year, continent, and country income group. The data is presented in charts and graphs for China, Germany, and the United States, as well as various regions including North America, Europe, Asia, Africa, and South America.

Data source: ourworldindata.org
github.com/enverUslu

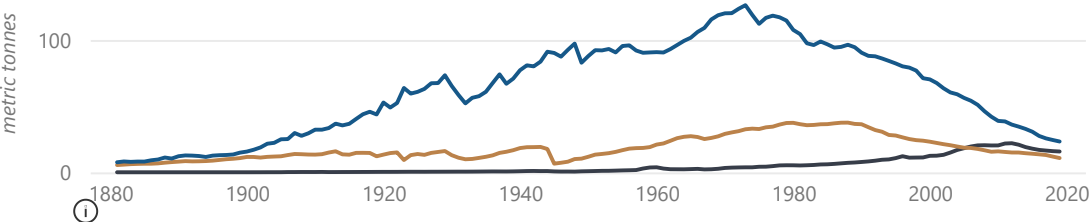
Sources of Air Pollution



Pollutant Emissions Over Time

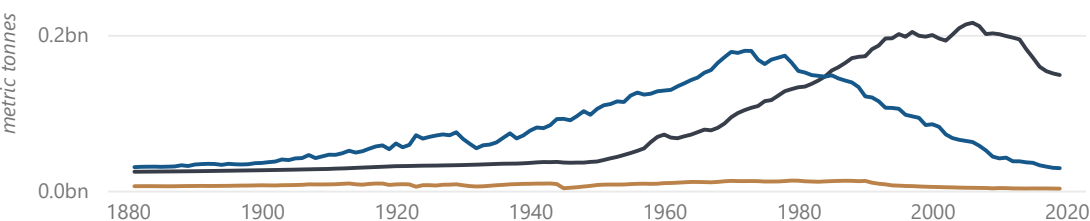
Nitrogen oxide (NOx) Emission

Entity ● China ● Germany ● United States



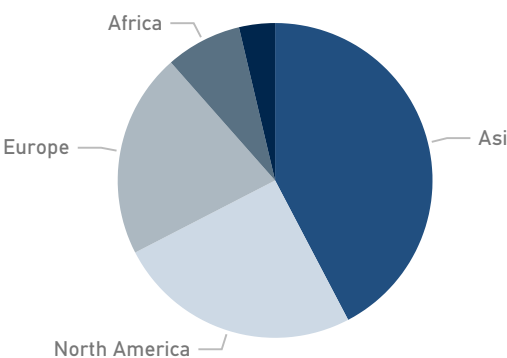
Carbon monoxide (CO) Emission

Entity ● China ● Germany ● United States

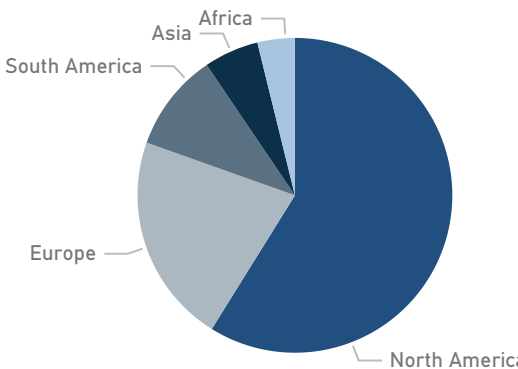


Tracking Air Pollutants (CO, NOx) by Continent and Income Group

Carbon monoxide (CO) Emission by Continent



Nitrogen oxide (NOx) by Continent



Air Pollutant Emissions by Country Income Group

