



Sales Report

Selecione a Data

01/09/2013

01/12/2014



118,73 Mi

Vendas

1 Mi

Unidades Vendidas

9,21 Mi

Descontos

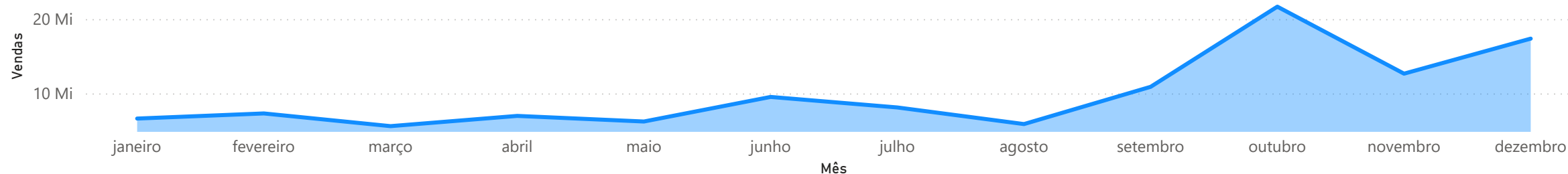
127,93 Mi

Venda Bruta

101,83 Mi

COGS

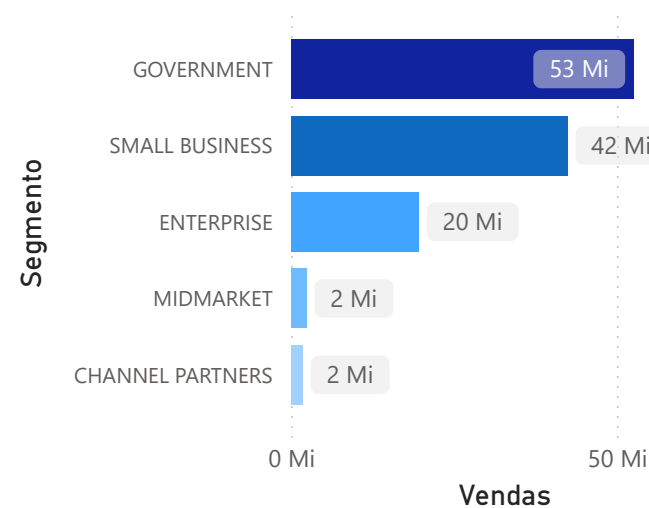
Vendas por Mês



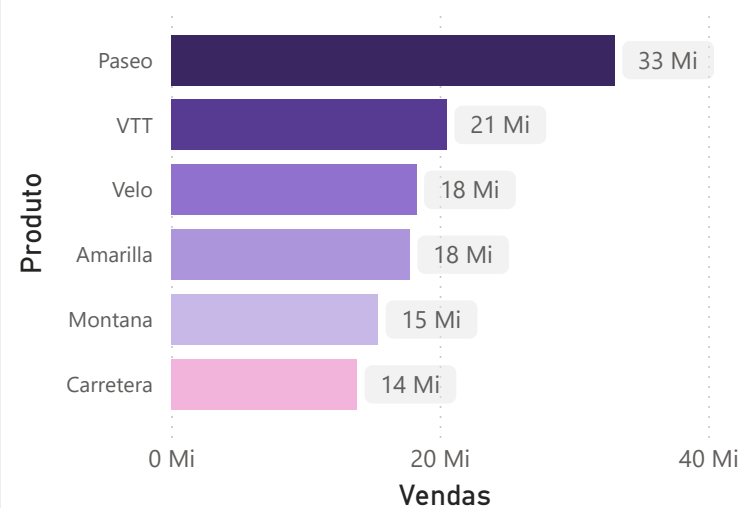
Vendas X Segmento Barras

Pizza

Barras



Vendas por Produto



Vendas por País Mapa

Treemap

Mapa





Report de Lucro Detalhado

2013

2014

🔍 Ano

2013

🔍 País

Lucro
16.893.702,26

2013

3.878.464,51

2014

13.015.237,75

Canada
803.671,78

France
811.332,17

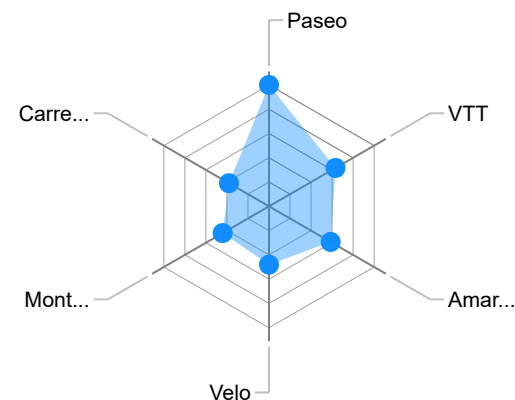
Germany
1.118.219,47

Mexico
592.670,26

United States of Ameri.
552.570,83

Lucro por Produto

Axis ● Lucro



Lucro por Segmento

GOVERNMENT

SMALL BUSIN...

11,39 Mi

4,14 Mi

CHANN...

1,32 Mi

M...

0,...

Lucro por Trimestre

● Aumentar ● Diminuir ● Total

