


48	47	46	45	44	43	42	41	40	39	38	37
----	----	----	----	----	----	----	----	----	----	----	----



J2

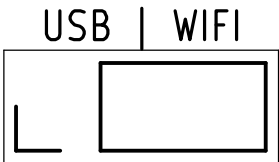
A8	A9	A10	A11	A12	A13	A14	A15	33	34	35	36
----	----	-----	-----	-----	-----	-----	-----	----	----	----	----

SYNC	PH1	A7	A6	A5	A4	A3	A2	A1	A0	D7	D6
------	-----	----	----	----	----	----	----	----	----	----	----



J1

RDY	IRQ	NMI	R/W	PH0	Reset	D0	D1	D2	D3	D4	D5
-----	-----	-----	-----	-----	-------	----	----	----	----	----	----




JP1

Channel

33	35	37	39	41	43	45	47
34	36	38	40	42	44	46	48

J3



Ositis A2-6502 Logic Analyzer

