

# VOGUE LTD SALES REPORT

Continet

All

Country

All

City

All

Year, Month

2020

2021

16.14M

TotalRevenue

7.62M

TotalCost

1.08M

TotalReturns

8.52M

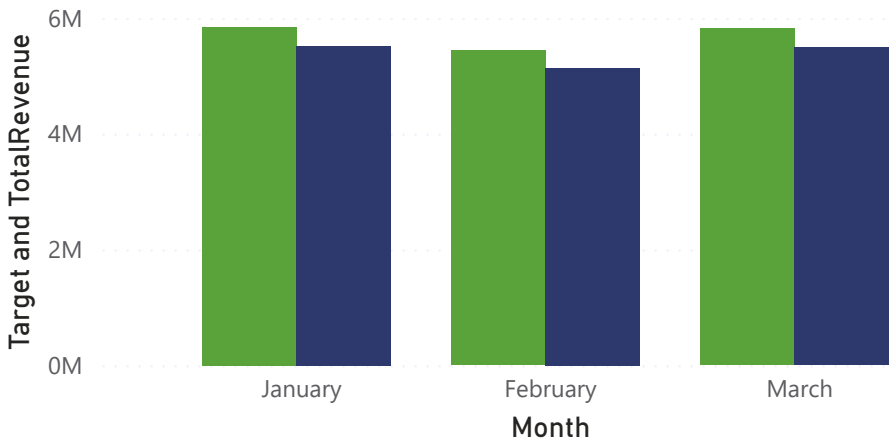
Profit

17.11M

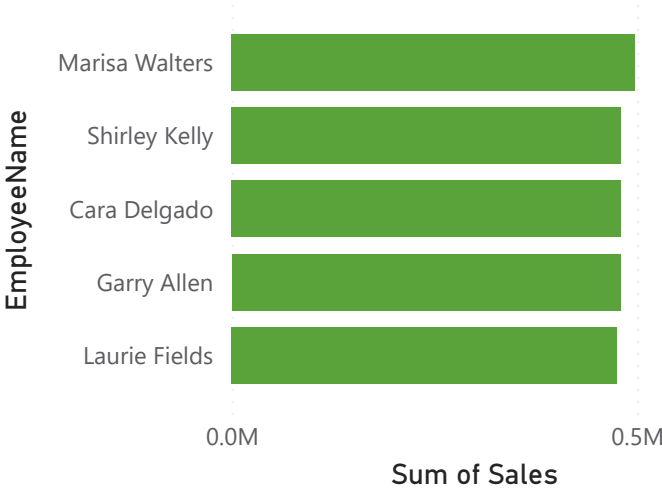
Target

Target and TotalRevenue by Month

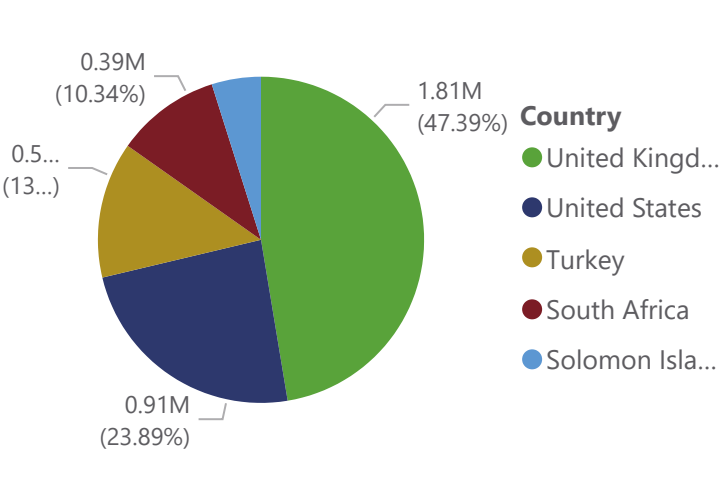
Target TotalRevenue



Sum of Sales by EmployeeName



Sum of Sales by Country



ProductName	CompanyName	EmployeeName	Continet	Country	City	Year	Month	Sum of ReturnedAmount	Sum of Cost	Sum of Sales
AC	Addudedar	Laurie Fields	Oceania	Australia	Busselton	2020	January	0.00	268.64	61.12
AC	Adhupedgar International Group	Larry Sampson	Oceania	Australia	Busselton	2020	January	68.76	302.22	68.76
AC	Adtumollentor WorldWide Group	Ronnie Cochran	Oceania	Australia	Queanbeyan	2020	January	0.00	369.38	84.04
AC	Cipbanicator	Erika Ramsey	Oceania	Australia	Busselton	2020	January	45.84	201.48	45.84
AC	Cipwerpor Direct Group	Janelle Larson	Oceania	Australia	Sydney	2020	January	0.00	335.80	76.40
AC	Emnipollax International Corp.	Shirley Kelly	Oceania	Australia	Sydney	2020	January	0.00	184.69	42.02
AC	Frodimex WorldWide Inc	Larry Sampson	Oceania	Australia	Sydney	2020	January	0.00	235.06	53.48
Total								1,082,207.86	7,624,020.67	16,140,539.37