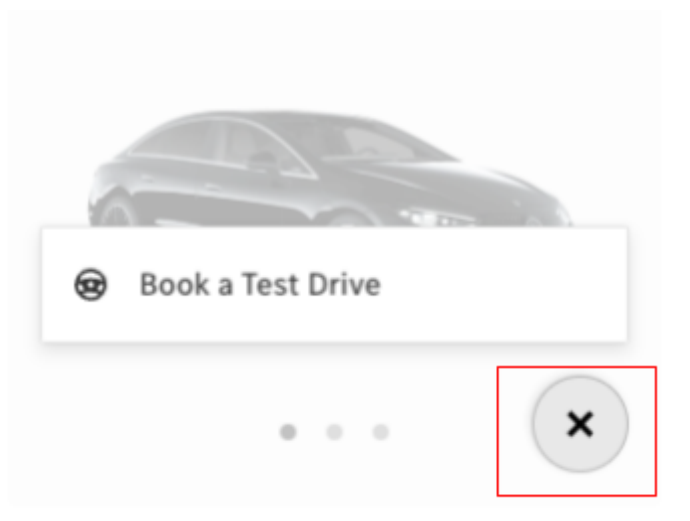


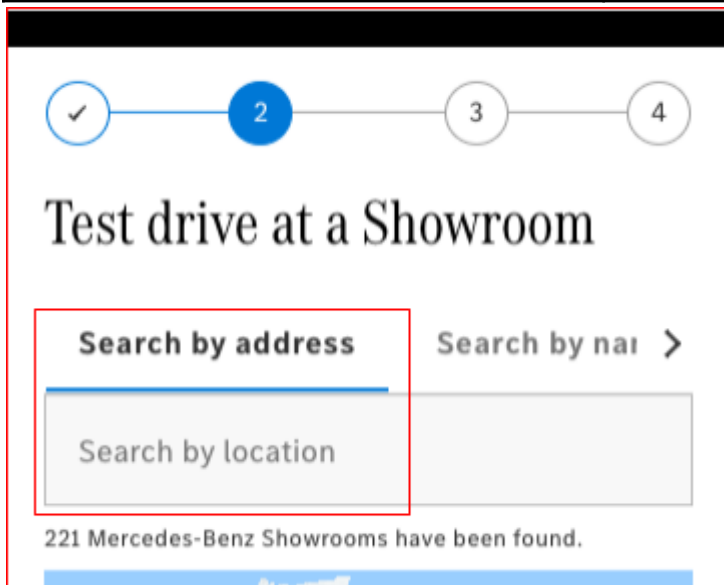
Scenario 1: Test Drive Booking

ID	#1
Reporter	Emanuel
Title	[Test Drive Booking] When select a vehicle displays close (X) button
Severity	Low
Description	When we are selecting a vehicle for a test drive the button close (X) (see screen attached)
Steps to Reproduce	1. Access to the app 2. Select a vehicle model
Actual Result	We see a X button
Expected Result	User don't need to have a button, just press outside the Book a Test Drive to dismiss.
Environment	IOS 16 Safari v16.5 Market: United Kingdom Date: 07/07/2023 Environment: Production Version: 6.0

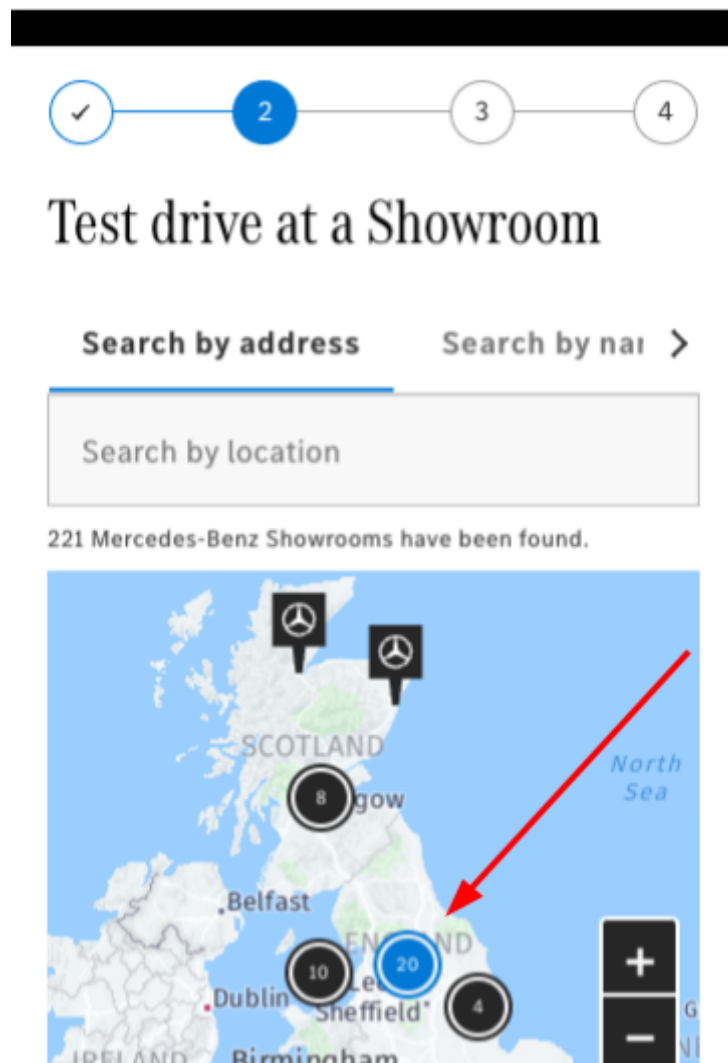


ID	#2
----	----

Reporter	Emanuel
Title	[Test Drive Booking] Select a Dealer - at Search by address the markdown text displays with wrong phrase
Severity	Low
Description	<p>When we are selecting a dealer and we are "Search by Address" the markdown text of search box displays "Search by location" and should display a different message "Write the address or location"</p> <p>See screenshot attached</p>
Steps to Reproduce	<ol style="list-style-type: none"> 1. Access to the app 2. Select a vehicle model 3. Click in the button Book a Test Drive
Actual Result	Current displays Search by location when we are in the tab Search by address
Expected Result	<p>Proper markdown message, location and address are different</p> <p>Propose "Write the address or location"</p>
Environment	<p>IOS 16</p> <p>Safari v16.5</p> <p>Market: United Kingdom</p> <p>Date: 07/07/2023</p> <p>Environment: Production</p> <p>Version: 6.0</p>



ID	#3
Reporter	Emanuel
Title	[Test Drive Booking] Select a Dealer - a dealer is automatically selected
Severity	Medium
Description	<p>When we are selecting a dealer, the map displays automatically a selected location, by stating a blue circle. This is not the expected behaviour, it should be the user selecting it.</p> <p>See screenshot attached</p>
Steps to Reproduce	<ol style="list-style-type: none"> 1. Access to the app 2. Select a vehicle model 3. Click in the button Book a Test Drive
Actual Result	One location is automatically selected, one location is with blue circle
Expected Result	No location should be selected automatically, all locations should be black grey.
Environment	<p>IOS 16 Safari v16.5 Market: United Kingdom Date: 07/07/2023 Environment: Production Version: 6.0</p>



ID	#4
Reporter	Emanuel
Title	[Test Drive Booking] Confirm vehicle and motorization - button Request a test drive is no on camel case
Severity	Low
Description	<p>In the screens Confirm vehicle and motorization, and confirm a date, the button "Request a test Drive" is not consisting with with first screen which is select a vehicle where we have "Book a Test Drive"</p> <p>See both screenshots attached</p>
Steps to Reproduce	<ol style="list-style-type: none"> 1. Access to the app 2. Select a vehicle model

	3. Click in the button Book a Test Drive 4. Select Showroom
Actual Result	Screen: Confirm vehicle and motorization - "Request a test drive" text button Screen: Confirm a date - "Request a test Drive" text button
Expected Result	"Request a Test Drive"
Environment	IOS 16 Safari v16.5 Market: United Kingdom Date: 07/07/2023 Environment: Production Version: 6.0

The image displays two side-by-side screenshots of a mobile application interface for requesting a test drive.

Left Screenshot:

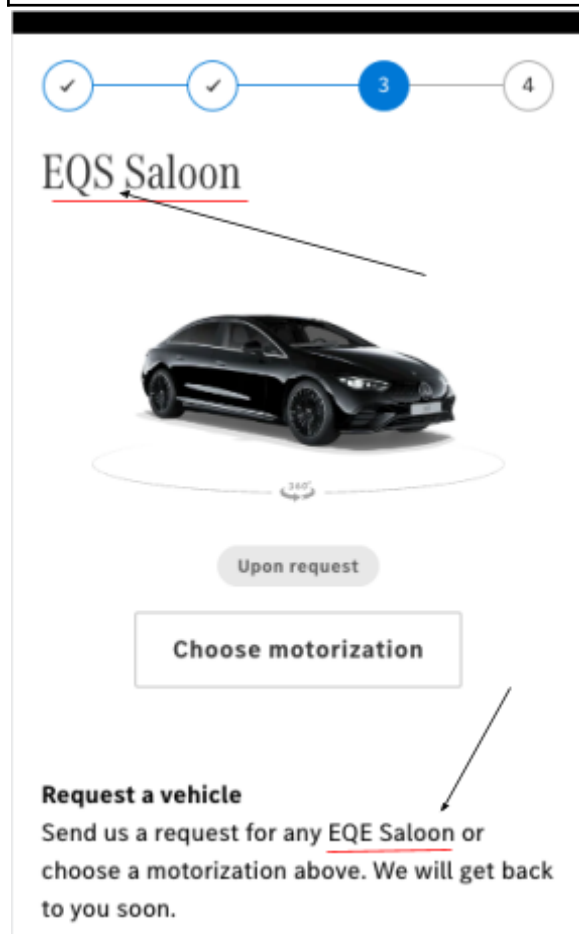
- At the top, there is a button labeled "Choose motorization".
- Below it, a section titled "Request a vehicle" contains the text: "Send us a request for any EQE Saloon or choose a motorization above. We will get back to you soon."
- At the bottom, there is a prominent blue button labeled "Request a test drive".

Right Screenshot:

- At the top, it says "Please select your preferred time slot".
- Below this, there are two radio button options: "Morning" (which is selected) and "Afternoon".
- At the bottom, there is a blue button labeled "Request a test Drive".

ID	#5
Reporter	Emanuel
Title	[Test Drive Booking] Confirm vehicle and motorization - wrong vehicle name
Severity	Low
Description	In the screen, we have EQS Sallon and in the below description we have EQE Sallon. The first title is incorrect. See both screenshots attached
Steps to Reproduce	1. Access to the app

	2. Select a vehicle model 3. Click in the button Book a Test Drive 4. Select Showroom
Actual Result	EQS Saloon
Expected Result	EQE Saloon
Environment	IOS 16 Safari v16.5 Market: United Kingdom Date: 07/07/2023 Environment: Production Version: 6.0



ID	#6
Reporter	Emanuel
Title	[Test Drive Booking] Fill personal info - UI issue on email field
Severity	Low

Description	<p>The email field doesn't have the same background colour</p> <p>See attached screenshot</p>
Steps to Reproduce	<ol style="list-style-type: none"> 1. Access to the app 2. Select a vehicle model 3. Click in the button Book a Test Drive 4. Select Showroom 5. Confirm the selected vehicle and choose a motorization 6. Choose a date and time 7. Fill personal info including email
Actual Result	The email background box is not grey as others
Expected Result	All fields should have the same background on there text box
Environment	<p>IOS 16</p> <p>Safari v16.5</p> <p>Market: United Kingdom</p> <p>Date: 07/07/2023</p> <p>Environment: Production</p> <p>Version: 6.0</p>



Your details

Title *
Dr. ▼

First name *
Tobias

Last name *
Sterling

Email *
tobiassterling.com

Contact number *
+441123456789

ID	#7
Reporter	Emanuel
Title	[Test Drive Booking] Fill personal info - Missing the submit button
Severity	Urgent
Description	The user fill all their personal details, but we can't finish the Booking request, because we miss a button to submit.
Steps to Reproduce	1. Access to the app 2. Select a vehicle model 3. Click in the button Book a Test Drive 4. Select Showroom 5. Confirm the selected vehicle and choose

	a motorization 6. Choose a date and time 7. Fill personal info including email
Actual Result	No button to submit Test Drive request
Expected Result	Similar with confirm vehicle and confirm date and time, we should have a button to submit the Request a Test Drive
Environment	IOS 16 Safari v16.5 Market: United Kingdom Date: 07/07/2023 Environment: Production Version: 6.0



Your details

Title *

Dr.

First name *

Tobias

Last name *

Sterling

Email *

tobiassterling.com

Contact number *

+441123456789

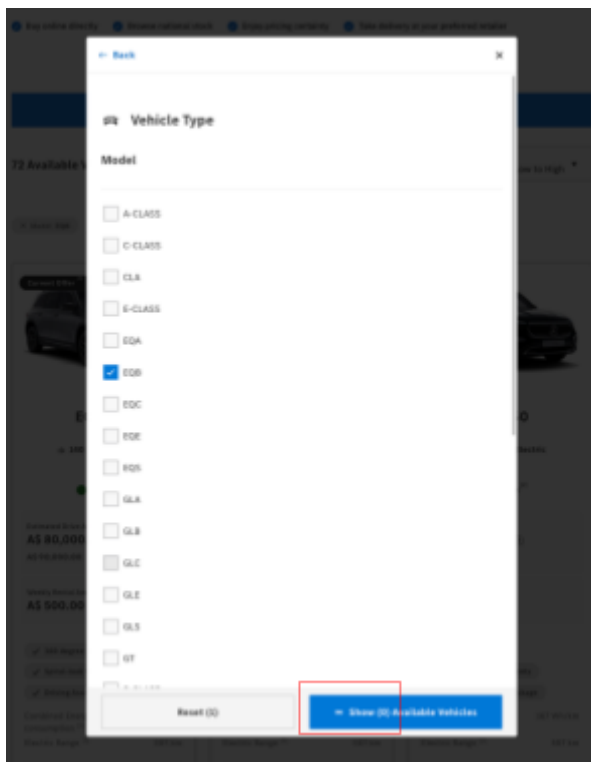
Please enter your telephone number with country code.

Additional information

Scenario 2: Search a vehicle

ID	#8
Reporter	Emanuel

Title	[Search a vehicle] Filter - Button Show Available Vehicles is not calculating
Severity	Medium
Description	<p>In the search of a vehicle page, when we filter a vehicle and select a type, the button Show X Available Vehicles is not being updated with available vehicles according to the vehicle type selected.</p> <p>See attached screenshot</p>
Steps to Reproduce	<ol style="list-style-type: none"> 1. Navigate to the search page; 2. Filter vehicles by vehicle type –EQB; 3. Observe the results
Actual Result	Button display 0 vehicles when we have 72 after applying the filter
Expected Result	Button should display correct value
Environment	<p>iPad Pro 12” Chrome v114.0.5735.198 Market: Australia Date: 07/07/2023 Environment: Production Version: 8.246</p>



Explore available vehicles

[Buy online directly](#)
[Browse national stock](#)
[Enjoy pricing certainty](#)

▼ All filters

72 Available Vehicles

X Model: EQB [Reset filter \(1\)](#)



EQB 250



EQB 250