

Credit Card Transaction Report

Week Start Date

All

Q4

Q3

Q2

Q1

F

5.99K

M

4.31K

Revenue

\$56.5M

Amount

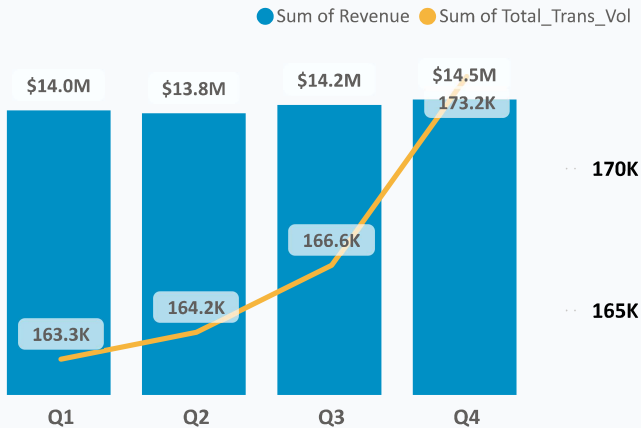
\$45.5M

Count

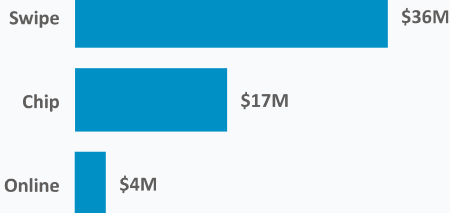
667K

Card_Category	Sum of Revenue	Sum of Total_Trans_Amt	Sum of Interest_Earned
Blue	\$4,71,88,612	\$3,78,40,749	\$66,14,173
Silver	\$56,59,109	\$46,47,596	\$8,21,923
Gold	\$25,33,682	\$20,91,362	\$3,84,755
Platinum	\$11,35,608	\$9,53,314	\$1,61,629
Total	\$5,65,17,011	\$4,55,33,021	\$79,82,480

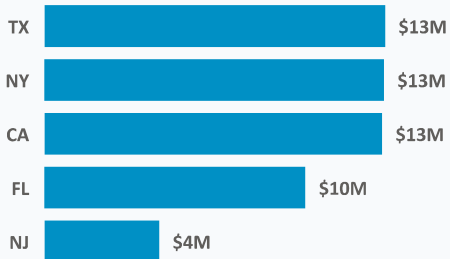
Revenue and Transaction Count



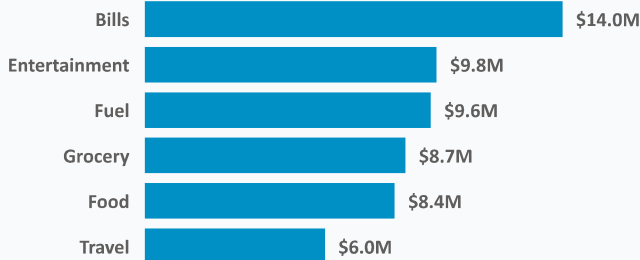
Revenue by Usage



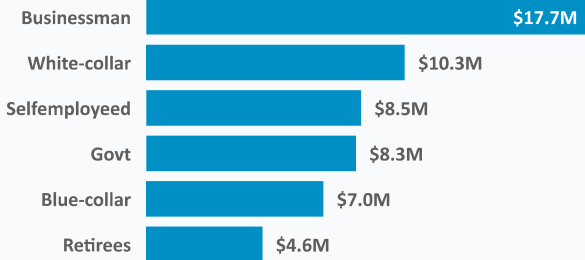
Top 5 States



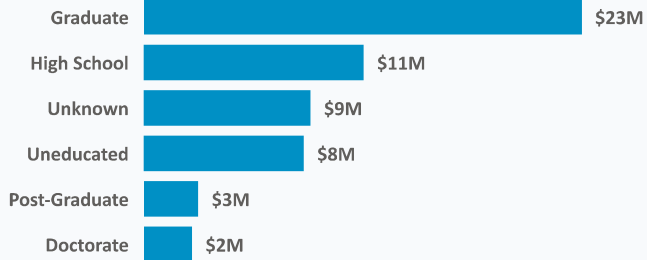
Revenue by Expenditure



Revenue by Job Profile



Revenue by Education



Credit Card Customer Report

Week Start Date

All

M

\$30.9M

F

\$25.6M

Q4

Q3

Q2

Q1

Revenue

\$56.5M

Income

\$57.09K

CSS

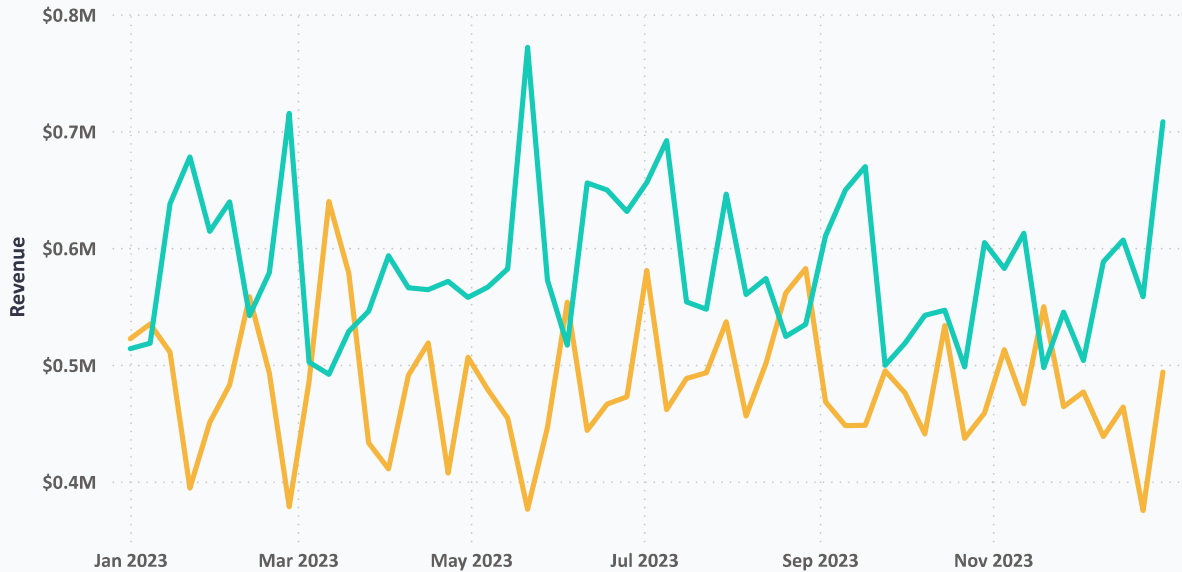
3.19

Interest

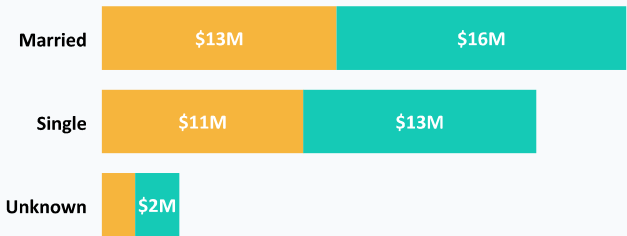
\$7.98M

Customer_Job	Average of Income	Revenue %	Interest Earned %
Businessman	\$98,372.32	31.31%	32.38%
White-collar	\$67,530.99	18.19%	18.35%
Govt	\$58,452.21	14.75%	14.81%
Selfemployeed	\$29,550.96	15.12%	14.30%
Blue-collar	\$45,776.41	12.46%	12.12%
Retirees	\$49,323.37	8.17%	8.04%

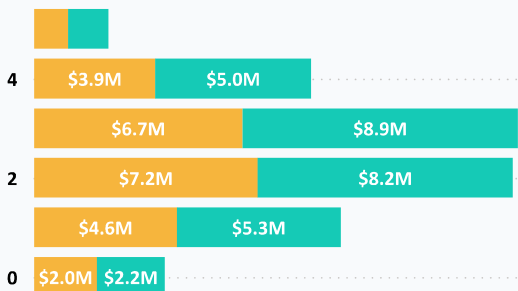
Revenue By Week



Revenue by Marital Status



Revenue by Dependents



Revenue by Age

