

## Neon Event Project.

Any user can register and login, create event, edit, delete, logout.

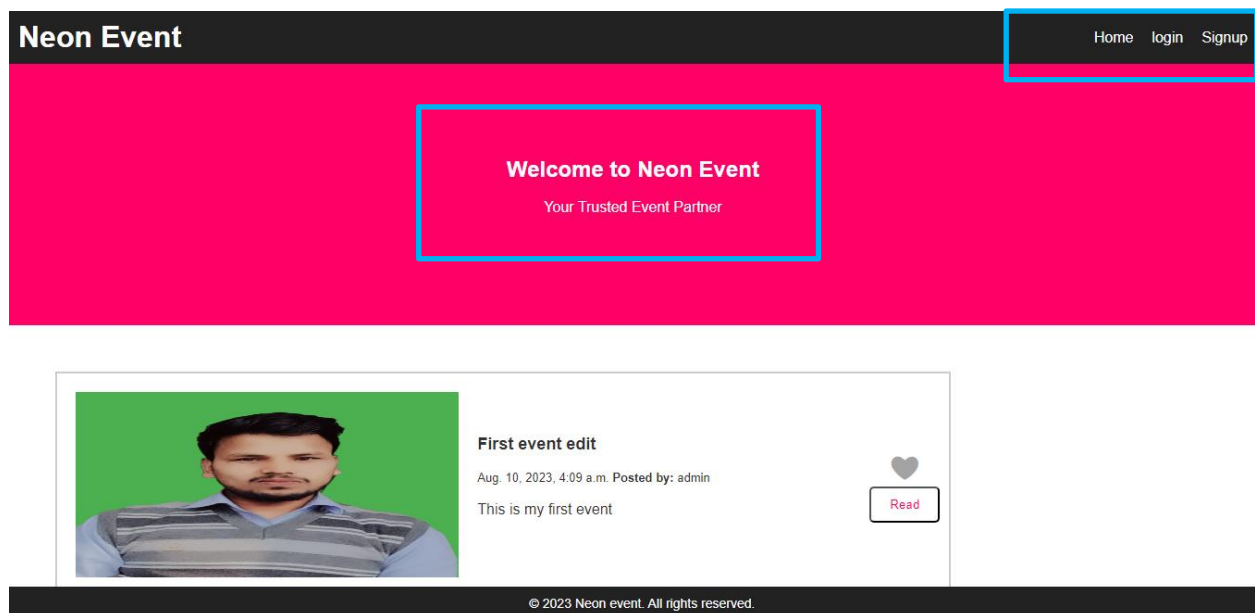
Software: Vscod

Frontend: Html, css, bootstrap

Framework: django, python

### If user not login:

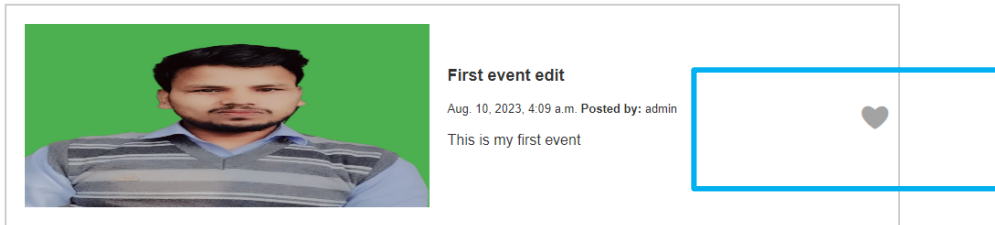
User can see all event, signup or login.



Click "Read" button.

Open an event detail page.

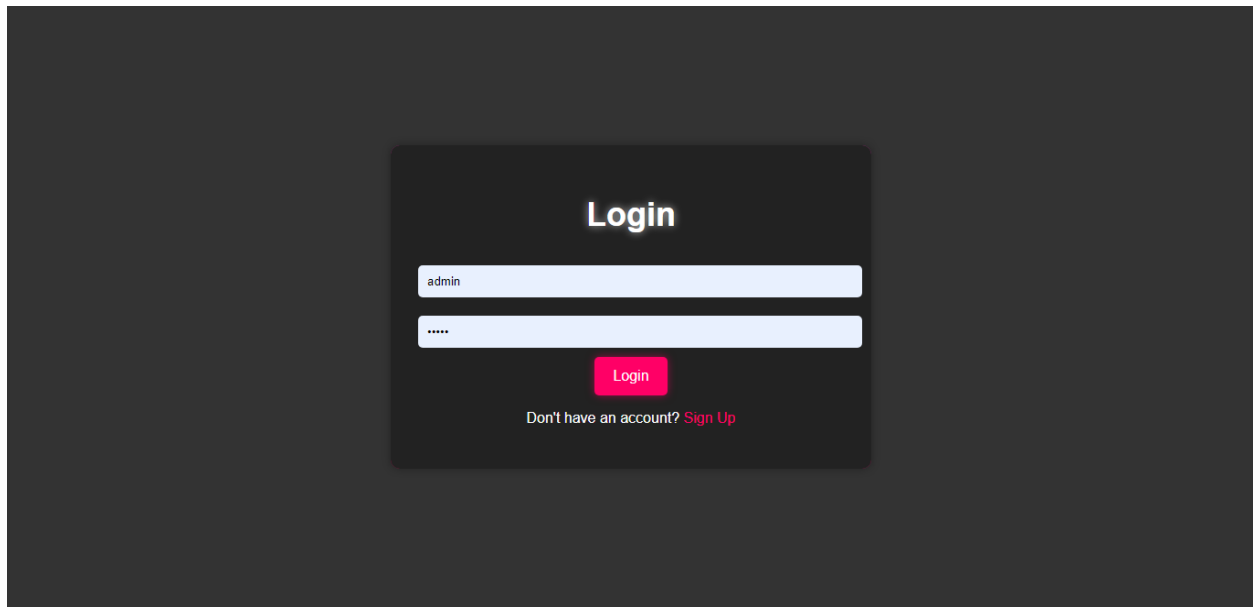
## Event Detail



User goes to signup page: make a username and password.

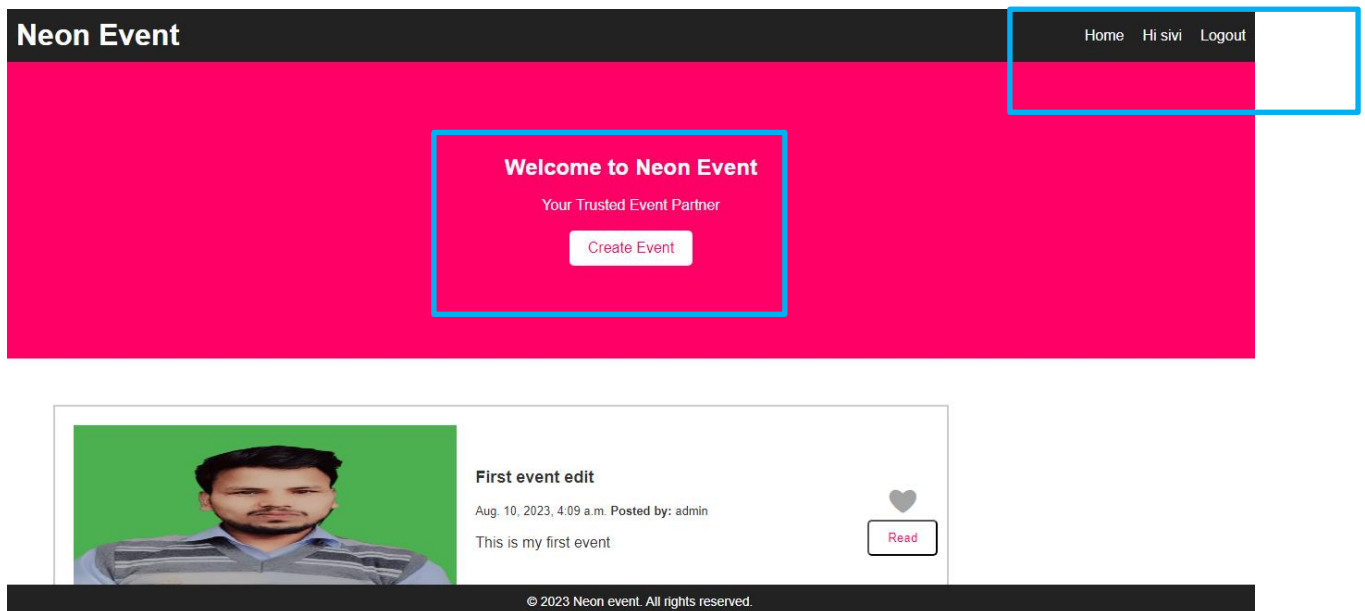
A screenshot of a "Sign Up" form. The form is centered on a dark gray background. It has a title "Sign Up" in white. Below the title are four input fields: "admin" (username), "Email", "\*\*\*\*\*" (password), and "Confirm Password". Below the input fields is a red "Sign Up" button. At the bottom of the form, there is a link that says "I have already account."

User will login with the help of username and password.



If user login:

This is home page offer login.



User make event click the “**Create Event**” button

Neon Event

HomeHi siviLogout

Make a Event

Event Title:

Event Content:

Event Image:

Choose FileNo file chosen

Post Event

© 2023 Neon event. All rights reserved.


If user clicked on an event that he did not post.

Neon Event

HomeHi siviLogout

Event Detail

Create Event



First event edit

Aug. 10, 2023, 4:09 a.m.

Posted by: admin

This is my first event

Heart icon

© 2023 Neon event. All rights reserved.

If user clicked on an event that he posted.

## Event Detail

[Create Event](#)



Waiting for IVCam connection...



### Sivi 2

Aug. 10, 2023, 10:02 a.m.

This is sivi event.

Posted by: sivi

♥

[Edit](#) [Delete](#)

Click “Edit” button.

## Make a Event

Title:

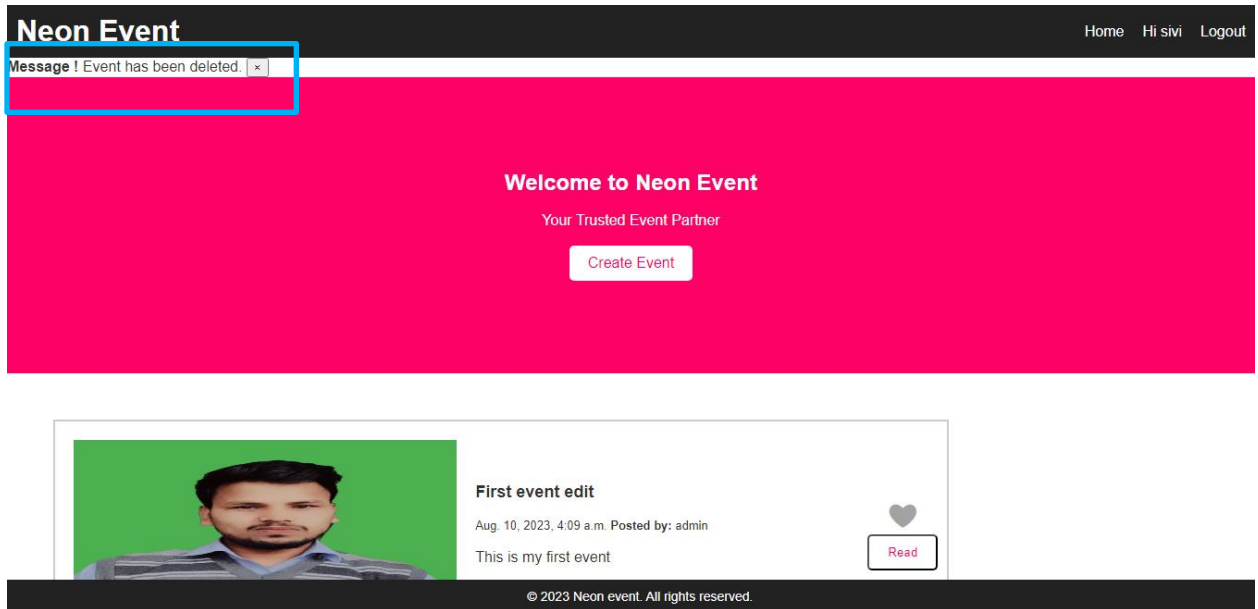
Sivi 2

Dec:

This is sivi event.

[Edit](#)

Click “Delete” button.



Click "logout" button.

