

HR ANAYTICS DASHBOARD

Department

Human
Resources

Research &
Development

Sales

Count of Attrition by Gender

Male

Female

count of employees

1416

Attrition

229

Attrition rate

16.2%

avg age

37

avg salary

6.5K

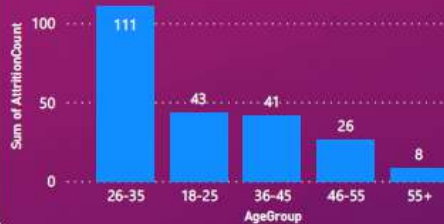
count of employees

7.0

Count of EmplID by EducationField

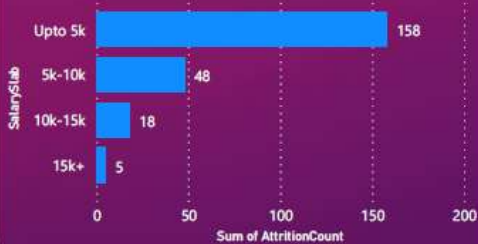


Sum of AttritionCount by AgeGroup

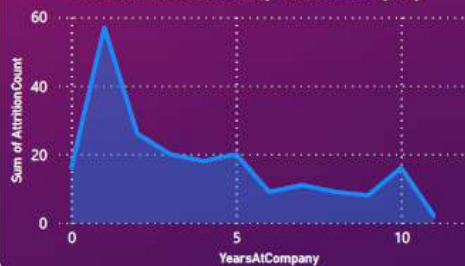


JobRole	1	2	3	4	Total
Sales Representative	7	10	9	7	33
Sales Executive	16	9	18	12	55
Research Scientist	11	10	14	9	44
Research Director	0	1	1	0	2
Manufacturing Director	2	2	3	2	9
Manager	1	2	1	1	5
Laboratory Technician	18	8	21	13	60
Human Resources	5	2	3	2	12
Healthcare Representative	2	2	1	4	9
Total	62	46	71	50	229

Sum of AttritionCount by SalarySlab



Sum of AttritionCount by YearsAtCompany



Sum of AttritionCount by JobRole

