

# QB JOSH ALLEN

TEAM: WYOMING

CL: JR

HT: 6' 5"

2017 GRADE: 74.1

POS RK: 6

WT: 233 LBS



	SNAPS	ATT	COMP	COMP%	YARDS	YDS/ATT	TD	INT
THREE YEAR STATS	1620	656	365	55.6%	5057	7.7	44	21
2017	600	271	152	56.1%	1812	6.7	16	6
2016	1005	378	209	55.3%	3202	8.5	28	15
2015	15	7	4	57.1%	43	6.1	0	0

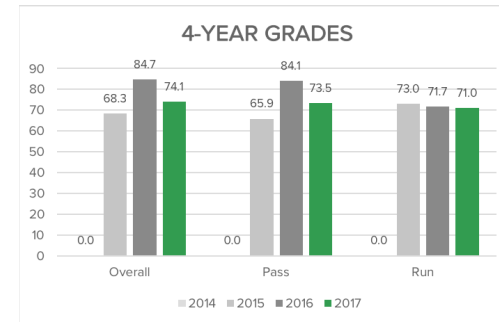
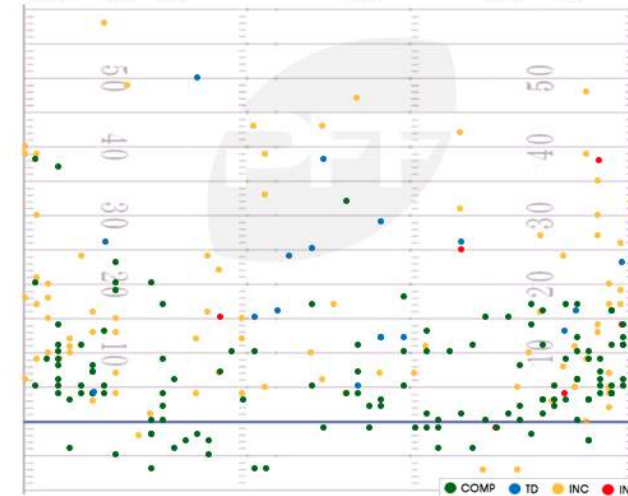
## OVERVIEW:

- Top-notch velocity and ability to create downfield opportunities both off-platform and when throwing on the run.
- Makes spectacular plays outside the pocket and on the run. Almost looks more comfortable there.
- Posted the 3rd-highest grade in the draft class in the red-zone last season.
- Ranked 7th in the draft class in big-time throw percentage last season after posting the highest percentage in 2016.
- Must make better decisions. Ranked 28th in the draft class at avoiding turnover-worthy plays last season.
- Short-area accuracy is an issue and ranked 24th in the draft class in PFF grade on short (0-9-yard) passes.
- Had the 4th-highest percentage of negatively graded throws in the draft class last season.

## BOTTOM LINE:

Allen certainly looks the part with his frame, athleticism, and cannon, but there's plenty of projection to his game. Even in a strong 2016 season, there were questions as to how well he can play within structure and in the short game, and that was before his performance took a step back in 2017. While the tools are tantalizing, and he can make the big-time throws necessary for the NFL, he must get better at handling the easy stuff, from working in the quick game to throwing with touch and accuracy to all levels of the field.

Att 271 Comp 152 Comp% 56.1% aComp% 66.5% Yds 1812 Y/A 1218 YAC 594 Y/A% 67.2% TD 16 INT 6 Off Success% 31.3% NFL Rating 87.1  
FBS AVG -> 59.8% 69.9% 51.4%



ADVANCED STATS	STAT	RANK
ADJUSTED COMP %	66.5%	48
ADJ COMP % VS. PRESSURE	52.6%	42
ADJ COMP % VS. BLITZ	60.4%	48
DEEP PASS ADJ COMP %	41.5%	34
DROP RATE	4.8%	43
AVG DEPTH OF TARGET	11.6	7

COMBINE RESULTS	STAT
ARM LENGTH	33 1/4
HANDS	10 1/8
BENCH	DNP
10-YARD SPLIT	DNP
40-YARD DASH	4.75
VERTICAL JUMP (INCHES)	33.5"
BROAD JUMP (INCHES)	9'11"
3-CONE DRILL	6.90
20-YARD SHUFFLE	4.40
60-YARD SHUFFLE	DNP

# QB KURT BENKERT

TEAM: VIRGINIA

CL: RS-SR

HT: 6' 4"

2017 GRADE: 72.1

POS RK: 15

WT: 215 LBS



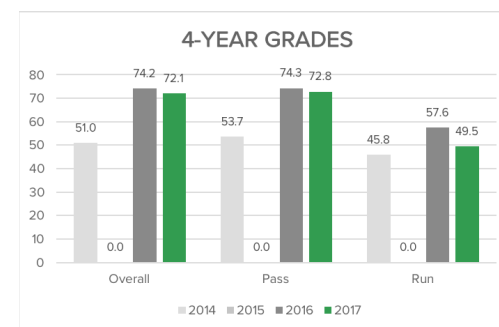
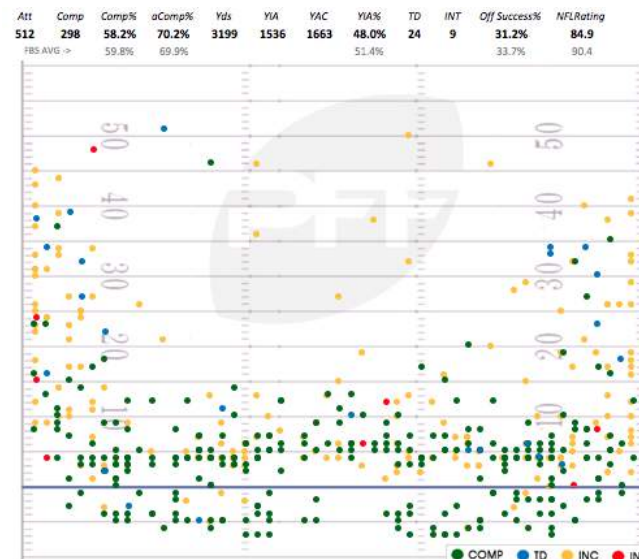
	SNAPS	ATT	COMP	COMP%	YARDS	YDS/ATT	TD	INT
THREE YEAR STATS	1607	925	527	57.0%	5758	6.2	45	20
2017	888	511	298	58.3%	3200	6.3	24	9
2016	719	414	229	55.3%	2558	6.2	21	11
2015	0	0	0	0.0%	0	0.0	0	0

## OVERVIEW:

- Loose arm creates easy velocity at all levels. Gets the ball down the field with ease.
- Posted the 4th-highest grade in the draft class in the red-zone.
- Ranked 36th out of 37 draft QBs in PFF grade when facing pressure.
- Ranked 30th out of 37 draft-eligible QBs at avoiding turnover-worthy plays last season.
- Ranked 35th in the draft class in adjusted completion percentage on deep (20-plus yard) throws (32.9 percent).
- Posted the 9th-highest percentage of negatively graded throws in the draft class last season.
- Throws well on the move, but he's a backyard player outside the pocket. Can drop it in a bucket or zip it into a tight window, but also forces too many passes late in the down.
- Too many poor fumbles when trying to do too much outside the pocket.
- Tape is littered with well-placed bucket throws.

## BOTTOM LINE:

Benkert is another tools-first prospect who has to clean up the finer points of his game. He'll make a few jaw-dropping throws down the field, either dropping them in a bucket or while on the move, but for every great throw there's another poor decision in there as well. He's a developmental prospect who must improve his accuracy and decision-making in order to succeed at the next level.



ADVANCED STATS	STAT	RANK
ADJUSTED COMP %	70.8%	28
ADJ COMP % VS. PRESSURE	57.1%	31
ADJ COMP % VS. BLITZ	68.3%	31
DEEP PASS ADJ COMP %	33.8%	47
DROP RATE	8.6%	5
AVG DEPTH OF TARGET	8.6	38

COMBINE RESULTS	STAT
ARM LENGTH	31
HANDS	9 1/2
BENCH	DNP
10-YARD SPLIT	DNP
40-YARD DASH	4.95
VERTICAL JUMP (INCHES)	31"
BROAD JUMP (INCHES)	9'4"
3-CONE DRILL	7.15
20-YARD SHUFFLE	4.33
60-YARD SHUFFLE	DNP

# QB SAM DARNOLD

TEAM: USC

CL: RS-SO

HT: 6' 4"

2017 GRADE: 83.6

POS RK: 2

WT: 220 LBS



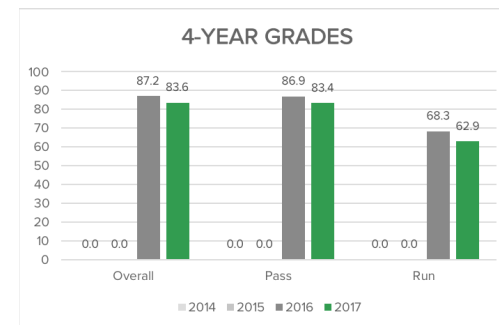
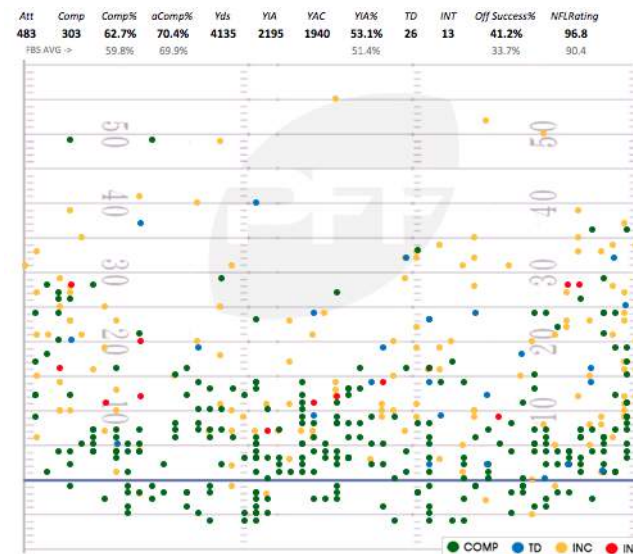
	SNAPS	ATT	COMP	COMP%	YARDS	YDS/ATT	TD	INT
THREE YEAR STATS	1749	853	549	64.4%	7221	8.5	57	22
2017	994	483	303	62.7%	4135	8.6	26	13
2016	755	370	246	66.5%	3086	8.3	31	9
2015	0	0	0	0.0%	0	0.0	0	0

## OVERVIEW:

- Excellent feel in the middle of the field. Throws with anticipation and knows how to throw receivers open against zone coverage.
- Posted the No. 2 grade on intermediate throws in 2016 but ranked only 23rd in the draft class last season.
- Ranked second in the draft class with a big-time throw percentage of 6.8.
- Throws well on the run, but will make a few ugly throws off-platform.
- Long throwing motion will get some publicity, but it's not an issue when he's playing confidently (2016). Was an issue at times last season, and there were some ugly fumbles on tape.
- Far too many poor decisions last season. Ranked 33rd out of 38 draft-class qualifiers at avoiding turnover-worthy throws.
- Tied for the 3rd-highest grade in the class on short (0-9-yard) passes.
- Still has work to do on the deep ball. Wasn't great in 2016, ranked 22nd in adjusted completion percentage last season.

## BOTTOM LINE:

There's plenty of concern after Darnold was much riskier with the ball in 2017, but his 2016 was one of the best seasons you'll see from a redshirt freshman. Even during his slump, the high-end plays were still present, as few college quarterbacks possess Darnold's anticipation and accuracy in the middle of the field. He must cut back on the turnover-worthy throws that littered his tape in 2017. His throwing motion, rightly or wrongly, will likely be dissected at the next level, but overall, Darnold's top end play is worth a first-round investment.



ADVANCED STATS	STAT	RANK
ADJUSTED COMP %	70.6%	31
ADJ COMP % VS. PRESSURE	59.8%	26
ADJ COMP % VS. BLITZ	70.3%	26
DEEP PASS ADJ COMP %	45.2%	21
DROP RATE	3.9%	52
AVG DEPTH OF TARGET	10.8	16

COMBINE RESULTS	STAT
ARM LENGTH	31
HANDS	9 3/8
BENCH	DNP
10-YARD SPLIT	DNP
40-YARD DASH	4.85
VERTICAL JUMP (INCHES)	26.5'
BROAD JUMP (INCHES)	8'9"
3-CONE DRILL	6.96
20-YARD SHUFFLE	4.40
60-YARD SHUFFLE	DNP

# QB LUKE FALK

TEAM: WASHINGTON ST. CL: RS-SR

HT: 6' 4"

2017 GRADE: 78.5

POS RK: 9

WT: 223 LBS



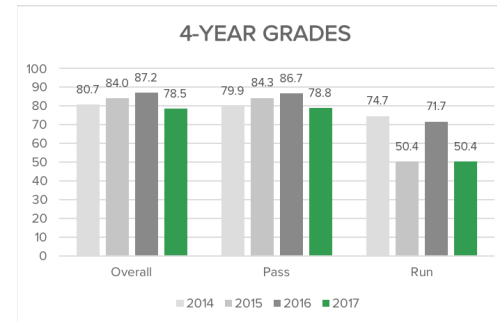
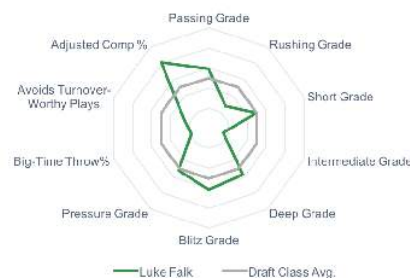
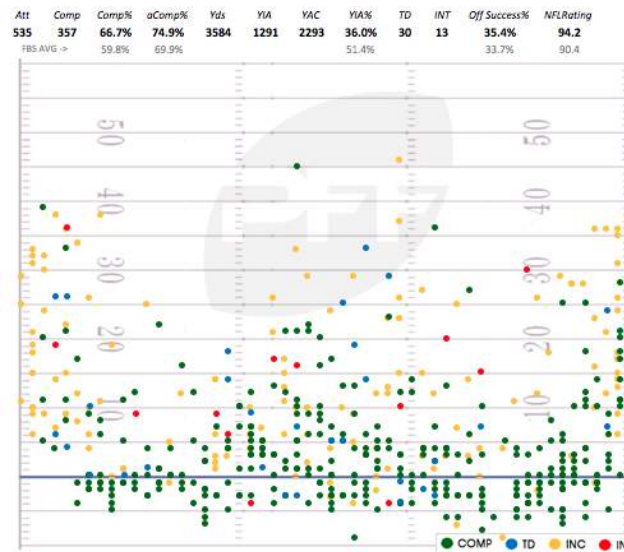
	SNAPS	ATT	COMP	COMP%	YARDS	YDS/ATT	TD	INT
THREE YEAR STATS	2699	1820	1247	68.5%	12634	6.9	106	32
2017	797	535	357	66.7%	3586	6.7	30	13
2016	980	636	443	69.7%	4468	7.0	38	11
2015	922	649	447	68.9%	4580	7.1	38	8

## OVERVIEW:

- Efficient, quick release. Touch thrower.
- Arm strength is a question mark, especially outside the numbers.
- Will get through reads and throws efficiently in the short game.
- Had the 2nd-highest percentage of turnover-worthy throws on intermediate (10-19-yards) attempts.
- Ranked 33rd in the draft class in PFF grade on intermediate throws.
- Inflated stats coming out of Washington State passing scheme and rarely faced heavy pressure.
- When he did face pressure last year, was sacked on 25.5 percent of his drop backs, 4th-highest in the draft class.
- Ranked 33rd in the draft class in big-time throw percentage last season.
- Ranked 27th in the draft class at avoiding turnover-worthy plays.
- Was better in previous seasons. Can he get back to previous form?

## BOTTOM LINE:

Last season did not go as planned for Falk, who took a step back while battling through injury. Even at his best, his arm strength is a question mark, as he struggles to consistently drive the ball outside the numbers on out-breaking routes. He has good touch and feel for in the short game, but arm strength and athleticism issues raise enough questions that he can create enough big plays at the next level.



ADVANCED STATS	STAT	RANK
ADJUSTED COMP %	75.2%	11
ADJ COMP % VS. PRESSURE	68.1%	6
ADJ COMP % VS. BLITZ	73.3%	16
DEEP PASS ADJ COMP %	43.5%	26
DROP RATE	5.8%	35
AVG DEPTH OF TARGET	7.0	53

COMBINE RESULTS	STAT
ARM LENGTH	32
HANDS	9 1/4
BENCH	DNP
10-YARD SPLIT	DNP
40-YARD DASH	DNP
VERTICAL JUMP (INCHES)	26.5"
BROAD JUMP (INCHES)	8'7"
3-CONE DRILL	DNP
20-YARD SHUFFLE	DNP
60-YARD SHUFFLE	DNP



# QB RILEY FERGUSON

TEAM: MEMPHIS

CL: RS-SR

HT: 6' 4"

2017 GRADE: 82.5

POS RK: 17

WT: 210 LBS



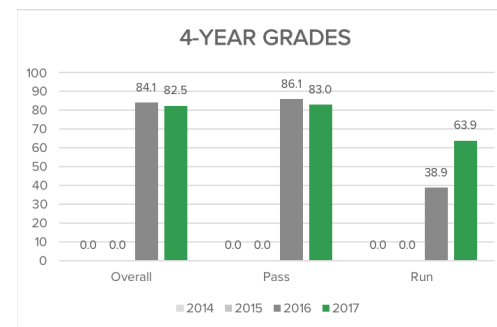
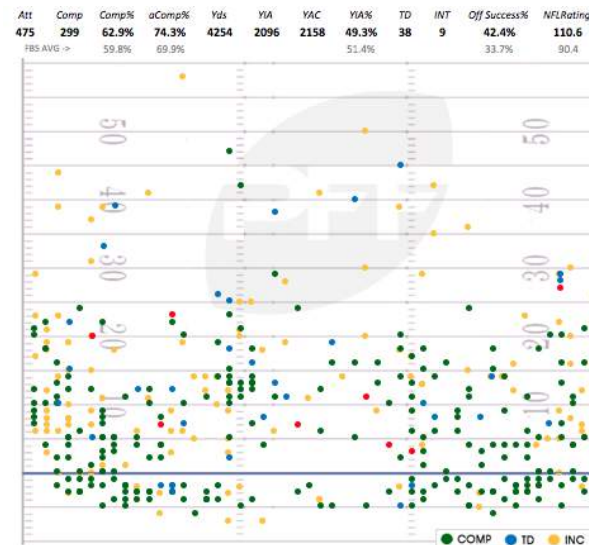
	SNAPS	ATT	COMP	COMP%	YARDS	YDS/ATT	TD	INT
THREE YEAR STATS	1722	919	579	63.0%	7942	8.6	70	19
2017	896	475	299	63.0%	4254	9.0	38	9
2016	826	444	280	63.1%	3688	8.3	32	10
2015	0	0	0	0.0%	0	0.0	0	0

## OVERVIEW:

- Good arm, can zip the ball into tight windows and get the ball down the field when off-platform.
- Had the 9th-highest percentage of positively graded throws last season.
- Had the 5th-best grade in the draft class on intermediate throws last season.
- Must improve his touch in the short game.
- Ranked only 31st in the draft class on deep passes last season.
- Falls off too many throws and gets himself into trouble. Ranked 24th in the draft class in PFF grade under pressure in 2017.
- Trusts his arm too much in the middle of the field. Led to his ranking 27th in the draft class at avoiding turnover-worthy throws last season.

## BOTTOM LINE:

Ferguson has good size and solid velocity, but he got away with far too many ill-advised passes last season despite throwing only nine interceptions. The tools are worth a look, as he's capable of driving the ball down the field, but he trusts himself too much when throwing into tight windows and he must improve in the short game, where he posted the No. 20 grade in the draft class last season.



ADVANCED STATS	STAT	RANK
ADJUSTED COMP %	74.7%	14
ADJ COMP % VS. PRESSURE	61.9%	23
ADJ COMP % VS. BLITZ	72.0%	20
DEEP PASS ADJ COMP %	53.8%	6
DROP RATE	8.0%	10
AVG DEPTH OF TARGET	9.6	31

COMBINE RESULTS	STAT
ARM LENGTH	30 7/8
HANDS	9 5/8
BENCH	DNP
10-YARD SPLIT	DNP
40-YARD DASH	4.98
VERTICAL JUMP (INCHES)	29"
BROAD JUMP (INCHES)	9'2"
3-CONE DRILL	6.96
20-YARD SHUFFLE	4.40
60-YARD SHUFFLE	DNP

# QB LAMAR JACKSON

TEAM: LOUISVILLE

CL: JR

HT: 6' 3"

2017 GRADE: 90.3

POS RK: 5

WT: 211 LBS



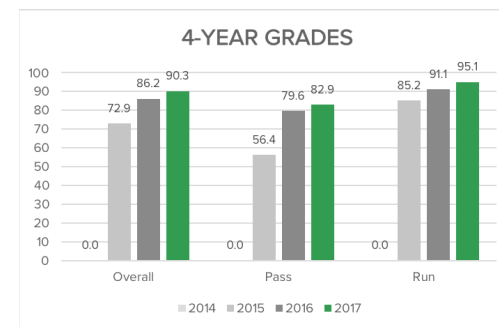
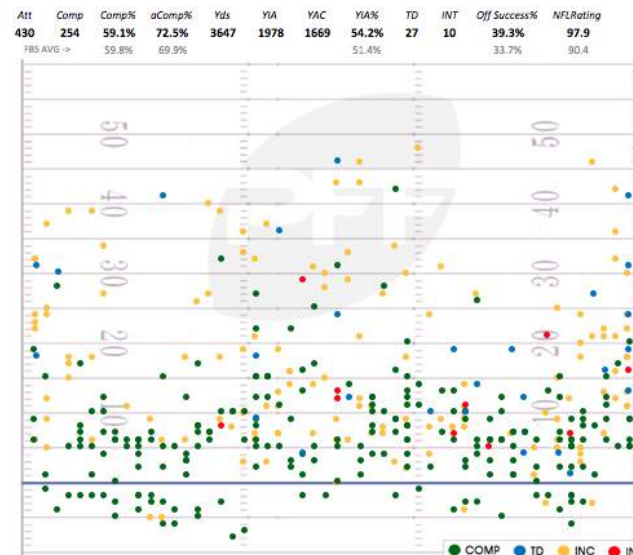
	SNAPS	ATT	COMP	COMP%	YARDS	YDS/ATT	TD	INT
THREE YEAR STATS	2297	1089	618	56.8%	9018	8.3	69	27
2017	865	430	254	59.1%	3647	8.5	27	10
2016	878	410	229	55.9%	3532	8.6	30	9
2015	554	249	135	54.2%	1839	7.4	12	8

## OVERVIEW:

- Ranked 14th out of 37 draft-eligible quarterbacks at avoiding turnover-worthy plays last season.
- Turnover-worthy plays contain far too many instances where Jackson mis-read or didn't see underneath linebackers.
- Posted the No. 3 grade in the draft class when facing pressure.
- Had the 9th-highest grade in the draft class on intermediate (10-19-yard) throws last season.
- Good zip to make tight-window throws and solid touch to get the ball down the field.
- Accuracy is not great. Misses too many throws and ball location needs work on a throw-for-throw basis.
- Had 12th-highest percentage of negatively graded plays last season.
- Dynamic athlete. Rushed for 4,790 yards on 556 carries (8.7 yards/attempt) during his three-year career.

## BOTTOM LINE:

While he's not the cleanest passer in the class, Jackson has showed enough with his arm that he can make plays at the next level, and when paired with his incredible athleticism, there's an offense to be built around Jackson's game. He'll miss his fair share of throws, but he can make up for it with enough arm to make special throws downfield. It may take a creative offensive mind, but Jackson can be an exceptional option in the designed run game while opening up bigger pass windows to ease the burden of his inconsistent accuracy.



ADVANCED STATS	STAT	RANK
ADJUSTED COMP %	72.2%	25
ADJ COMP % VS. PRESSURE	64.7%	12
ADJ COMP % VS. BLITZ	73.7%	15
DEEP PASS ADJ COMP %	39.7%	40
DROP RATE	8.6%	6
AVG DEPTH OF TARGET	11.4	8

COMBINE RESULTS	STAT
ARM LENGTH	33 1/8
HANDS	9 1/2
BENCH	DNP
10-YARD SPLIT	DNP
40-YARD DASH	DNP
VERTICAL JUMP (INCHES)	DNP
BROAD JUMP (INCHES)	DNP
3-CONE DRILL	DNP
20-YARD SHUFFLE	DNP
60-YARD SHUFFLE	DNP

# QB KYLE LAULETTA

TEAM: RICHMOND

CL: RS-SR

HT: 6' 3"

2017 GRADE: 87.9

POS RK: 7

WT: 215 LBS



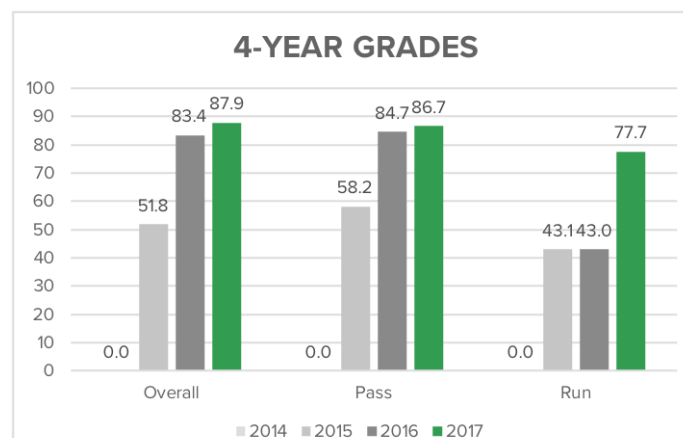
	SNAPS	ATT	COMP	COMP%	YARDS	YDS/ATT	TD	INT
THREE YEAR STATS	X	X	X	X	X	X	X	X
2017	X	X	X	X	X	X	X	X
2016	X	X	X	X	X	X	X	X
2015	X	X	X	X	X	X	X	X

## OVERVIEW:

- Quick setup and release.
- Average arm. Throws a few risky passes into tight coverage.
- Quick decision-maker.
- Excellent feel for throwing in the middle of the field. Completed 40-of-52 passes (76.9 percent) at the intermediate (10-19 yard) level in between the numbers.
- Had an outstanding week at the Senior Bowl. Posted the top grade among QBs in 1-on-1 drills and graded well in both team drills and the game itself.
- Showed off excellent red-zone accuracy during Senior Bowl practice, regularly making tight window throws, including excellent touch on fades.
- Must improve deep ball. Ranked only 101st in the nation in adjusted completion percentage on the deep ball at 34.9 last season.

## BOTTOM LINE:

Lauletta vaulted toward the top of the class behind a strong week at the Senior Bowl, but it was really just confirmation of what he showed on film at Richmond. His middle-of-the-field feel gives him a chance to succeed, though he must improve his downfield accuracy in order to take the next step. Lauletta's short and intermediate accuracy make him a worthwhile mid-round selection and we've seen quarterbacks improve their deep ball in the NFL, making him strong in the right areas for a transition to the next level.



ADVANCED STATS		STAT	RANK
ADJUSTED COMP %		67.0%	46
ADJ COMP % VS. PRESSURE		55.1%	36
ADJ COMP % VS. BLITZ		69.0%	30
DEEP PASS ADJ COMP %		44.4%	24
DROP RATE		6.3%	27
AVG DEPTH OF TARGET		10.6	20
COMBINE RESULTS		STAT	
ARM LENGTH		30 5/8	
HANDS		9 3/4	
BENCH		DNP	
10-YARD SPLIT		DNP	
40-YARD DASH		4.81	
VERTICAL JUMP (INCHES)		31"	
BROAD JUMP (INCHES)		9'5"	
3-CONE DRILL		6.95	
20-YARD SHUFFLE		4.07	
60-YARD SHUFFLE		DNP	

# QB TANNER LEE

TEAM: NEBRASKA

CL: RS-JR

HT: 6' 4"

2017 GRADE: 73.4

POS RK: 19

WT: 220 LBS



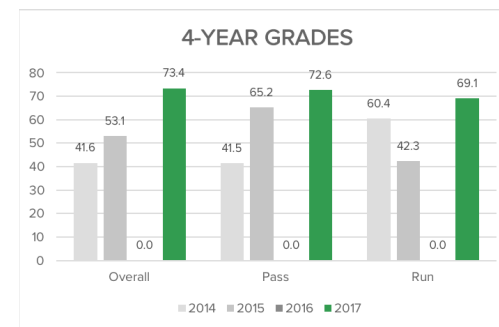
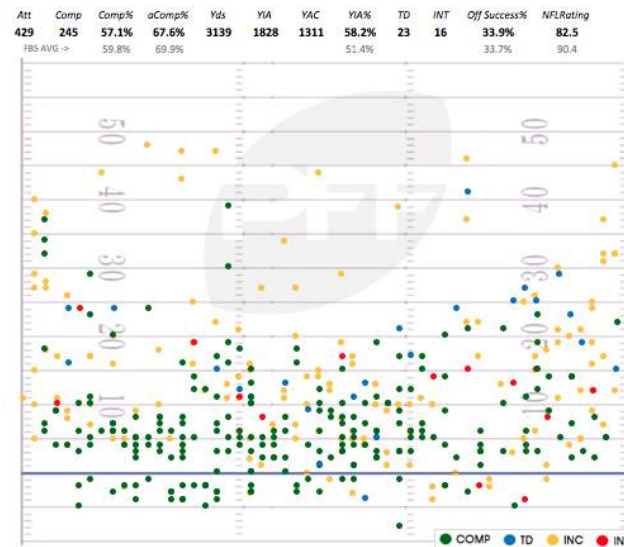
	SNAPS	ATT	COMP	COMP%	YARDS	YDS/ATT	TD	INT
THREE YEAR STATS	1279	704	388	55.1%	4759	6.8	34	23
2017	774	428	245	57.2%	3138	7.3	23	16
2016	0	0	0	0.0%	0	0.0	0	0
2015	505	276	143	51.8%	1621	5.9	11	7

## OVERVIEW:

- Has the zip to fire the ball into tight windows.
- Throws off balance far too often.
- Ranked 36th out of 37 draft-eligible quarterbacks at avoiding turnover-worthy plays last season.
- Had the No. 35 PFF grade on third and fourth down.
- Throws far too many ill-advised passes. Had the 2nd-highest percentage of turnover-worthy plays in the draft class.
- Posted the 10th-highest percentage of negatively graded throws in the draft class last season.
- Had his struggles at the Senior Bowl, with the lowest PFF grade during 1-on-1 and team drills.

## BOTTOM LINE:

Lee catches the attention of scouts with good size and a solid arm, but there's a lot of work to be done on the field. He fires far too many passes into coverage and his accuracy comes and goes. While the top-end plays are NFL caliber, Lee's accuracy and decision-making are huge question marks and he's a project at this stage in his development.



ADVANCED STATS	STAT	RANK
ADJUSTED COMP %	67.0%	46
ADJ COMP % VS. PRESSURE	55.1%	36
ADJ COMP % VS. BLITZ	69.0%	30
DEEP PASS ADJ COMP %	44.4%	24
DROP RATE	6.3%	27
AVG DEPTH OF TARGET	10.6	20

COMBINE RESULTS	STAT
ARM LENGTH	32 1/2
HANDS	10
BENCH	DNP
10-YARD SPLIT	DNP
40-YARD DASH	4.98
VERTICAL JUMP (INCHES)	32"
BROAD JUMP (INCHES)	9'7"
3-CONE DRILL	7.00
20-YARD SHUFFLE	4.41
60-YARD SHUFFLE	DNP



# QB CHASE LITTON

TEAM: MARSHALL

CL: JR

HT: 6' 6"

2017 GRADE: 80.5

POS RK: 14

WT: 232 LBS



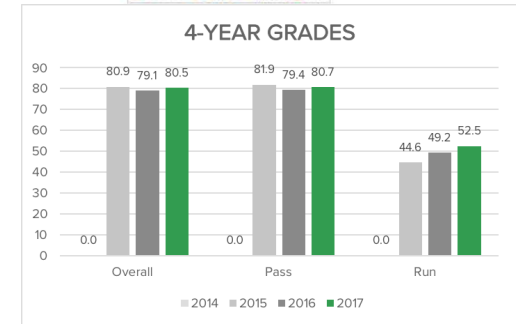

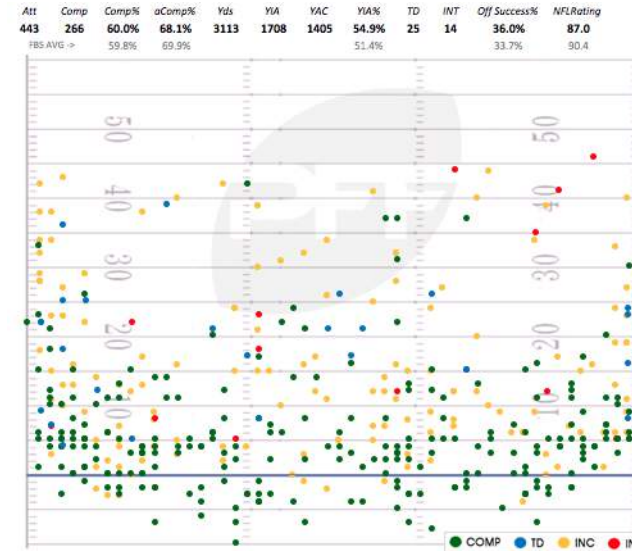
	SNAPS	ATT	COMP	COMP%	YARDS	YDS/ATT	TD	INT
THREE YEAR STATS	2340	1197	725	60.6%	8326	7.0	72	31
2017	889	443	266	60.1%	3111	7.0	25	14
2016	654	370	229	61.9%	2609	7.1	24	9
2015	797	384	230	59.9%	2606	6.8	23	8

## OVERVIEW:

- Unorthodox motion, but quick release.
- Despite quick release, does not create great power with his throwing motion. Will flutter too many passes, hurting his ability to complete passes into tight windows.
- Ranked 5th in the draft class in big-time throw percentage at 6.2 last season.
- Ranked 19th in the draft class at avoiding turnover-worthy plays at 3.82 percent.
- Had the 6th-highest percentage of negatively graded throws in the class.
- Sticks with his pre-snap read more often than not.
- Will throw with anticipation on "stick" throws outside the numbers.
- Posted the 12th-highest grade in the draft class on deep passes last season.

## BOTTOM LINE:

There's some boom-or-bust to Litton's game, as he can make special downfield throws into tight windows, but there's also far too many poor decisions and missed throws on his film. He put together three solid years of production at Marshall, but never took the necessary next step to improve his accuracy and decision-making. Litton is still worth a look late in the draft, but the negatives must be ironed out in order to tap into his potential.



ADVANCED STATS	STAT	RANK
ADJUSTED COMP %	68.1%	40
ADJ COMP % VS. PRESSURE	58.3%	29
ADJ COMP % VS. BLITZ	67.2%	32
DEEP PASS ADJ COMP %	42.1%	31
DROP RATE	4.5%	48
AVG DEPTH OF TARGET	10.1	25

COMBINE RESULTS	STAT
ARM LENGTH	32 1/4
HANDS	9 3/8
BENCH	DNP
10-YARD SPLIT	DNP
40-YARD DASH	4.90
VERTICAL JUMP (INCHES)	29.5"
BROAD JUMP (INCHES)	8'10"
3-CONE DRILL	7.49
20-YARD SHUFFLE	4.53
60-YARD SHUFFLE	DNP

# QB BAKER MAYFIELD

TEAM: OKLAHOMA

CL: RS-SR

HT: 6' 1"

2017 GRADE: 95.2

POS RK: 1

WT: 220 LBS



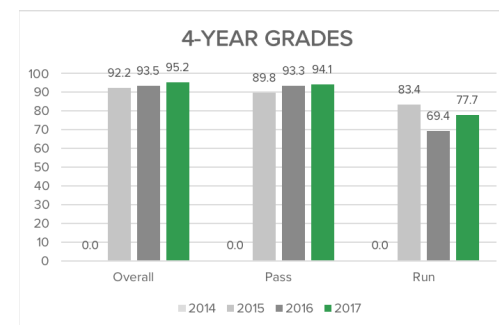
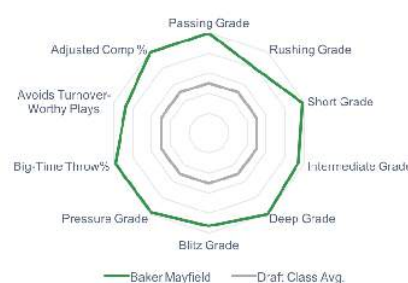
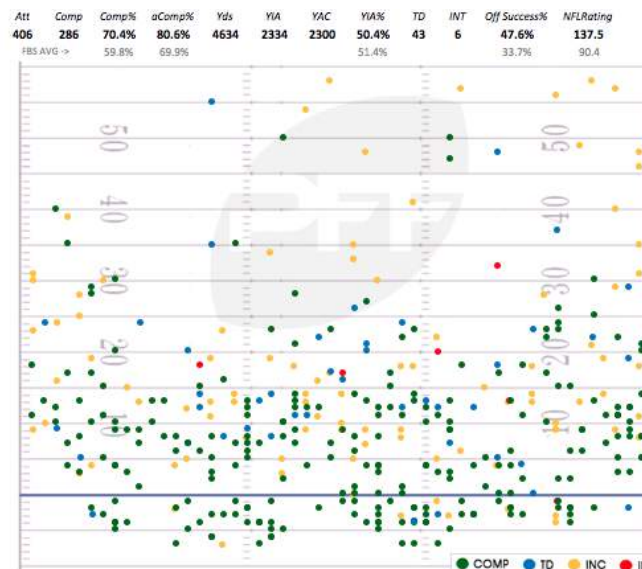
	SNAPS	ATT	COMP	COMP%	YARDS	YDS/ATT	TD	INT
THREE YEAR STATS	2665	1162	808	69.5%	12296	10.6	119	21
2017	893	406	286	70.4%	4634	11.4	43	6
2016	894	360	254	70.6%	3963	11.0	40	8
2015	878	396	268	67.7%	3699	9.3	36	7

## OVERVIEW:

- Unmatched career as far as on-field production. Posted the top two individual seasons in four years of PFF grading.
- Has plenty of arm to make tight-window throws, even off platform.
- Natural playmaker capable of creating big plays both within and outside of structure.
- Made plenty of NFL throws throughout his career, but production was also aided by favorable Oklahoma offense.
- Will hold the ball too long at times, inviting late pressure. Will need to play on rhythm more consistently at the next level.
- Led the nation with a passer rating of 139.9 when blitzed and also led at 135.7 when not blitzed.
- Posted highest grade in the nation both from a clean pocket, pressured.
- Led the draft class with a big-time throw percentage of 7.58 last season.
- Tied for the 5th-lowest percentage of turnover-worthy plays in the class.

## BOTTOM LINE:

At some point, Mayfield's on-field production is too difficult to ignore and that's what makes him a first-round talent. He has enough arm to make NFL throws and he's shown the ability to make plays both within and outside of structure. While he could stand to speed up his process on certain plays, Mayfield's accuracy, decision-making and natural playmaking ability make him the best quarterback in the draft, and only a few inches of height have instilled doubt in NFL decision-makers.



ADVANCED STATS	STAT	RANK
ADJUSTED COMP %	80.6%	1
ADJ COMP % VS. PRESSURE	68.4%	4
ADJ COMP % VS. BLITZ	77.0%	8
DEEP PASS ADJ COMP %	64.4%	1
DROP RATE	7.4%	15
AVG DEPTH OF TARGET	11.1	14

COMBINE RESULTS	STAT
ARM LENGTH	30 1/4
HANDS	9 1/4
BENCH	DNP
10-YARD SPLIT	DNP
40-YARD DASH	4.84
VERTICAL JUMP (INCHES)	29"
BROAD JUMP (INCHES)	9'3"
3-CONE DRILL	7.00
20-YARD SHUFFLE	4.28
60-YARD SHUFFLE	DNP

# QB JOSH ROSEN

TEAM: UCLA

CL: JR

HT: 6' 4"

2017 GRADE: 86.3

POS RK: 3

WT: 218 LBS



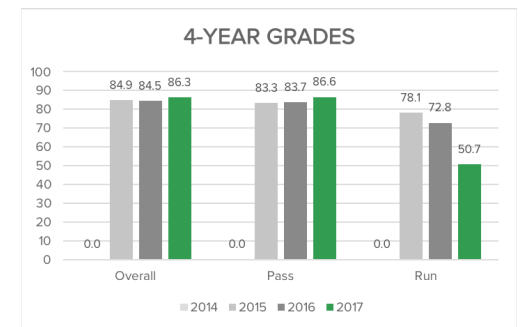
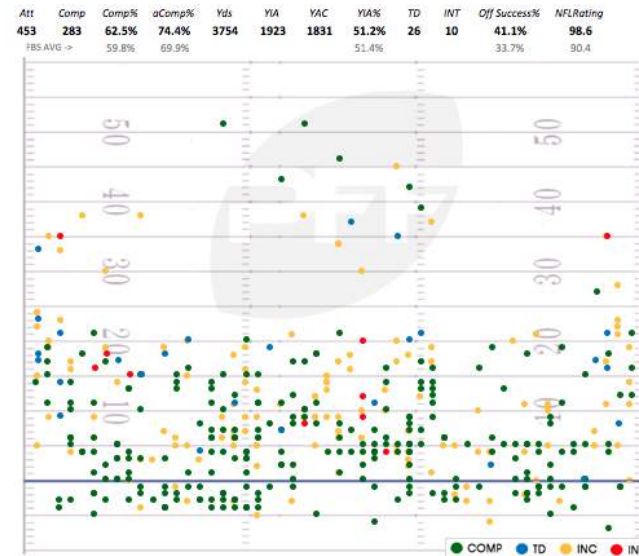
	SNAPS	ATT	COMP	COMP%	YARDS	YDS/ATT	TD	INT
THREE YEAR STATS	2086	1175	712	60.6%	9342	8.0	59	26
2017	759	453	283	62.5%	3755	8.3	26	10
2016	416	232	137	59.1%	1916	8.3	10	5
2015	911	490	292	59.6%	3671	7.5	23	11

## OVERVIEW:

- Posted the highest grade in the draft class on intermediate throws.
- Aggressive thrower in tight windows; works both for and against him.
- Instinctive passer capable of working full-field progressions.
- Generally throws with good balance, but capable of throwing accurately when off-platform.
- Has the full arsenal of throws. Can fire the seam or layer the ball over linebackers. Has a good feel for back-shoulder throws.
- Ranked eighth in the draft class in big-time throw percentage at 5.72.
- Ranked only 24th out of 38 draft-class qualifiers at avoiding turnover-worthy throws.
- Had the 4th-highest percentage of turnover-worthy throws in the red-zone among draft-eligible quarterbacks.
- Ranked only 24th in the draft class in PFF grading on deep passes.

## BOTTOM LINE:

Seemingly destined for the first round since he stepped onto campus, Rosen put together a strong career at UCLA, though he never truly dominated like a first-round lock should have. Still, he has a good feel for getting the ball down the field and a fearless mentality works both for and against him, as he'll create big plays while also sprinkling in a few head-scratchers. Overall, Rosen's top-end plays add enough value that the volatility is worth a shot at the top of the first round.



ADVANCED STATS	STAT	RANK
ADJUSTED COMP %	75.0%	12
ADJ COMP % VS. PRESSURE	68.9%	3
ADJ COMP % VS. BLITZ	74.0%	14
DEEP PASS ADJ COMP %	50.0%	12
DROP RATE	7.7%	14
AVG DEPTH OF TARGET	8.8	35

COMBINE RESULTS	STAT
ARM LENGTH	31 3/4
HANDS	9 7/8
BENCH	DNP
10-YARD SPLIT	DNP
40-YARD DASH	4.92
VERTICAL JUMP (INCHES)	31"
BROAD JUMP (INCHES)	9'3"
3-CONE DRILL	7.09
20-YARD SHUFFLE	4.28
60-YARD SHUFFLE	DNP

# QB MASON RUDOLPH

TEAM: OKLAHOMA ST.

CL: SR

HT: 6' 5"

2017 GRADE: 91.7

POS RK: 4

WT: 230 LBS



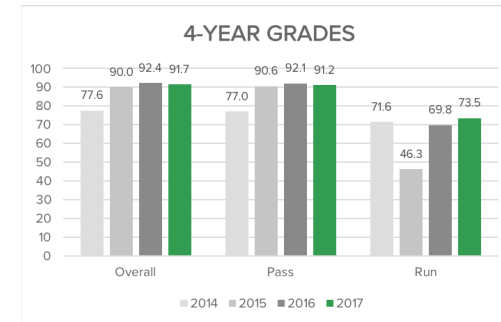

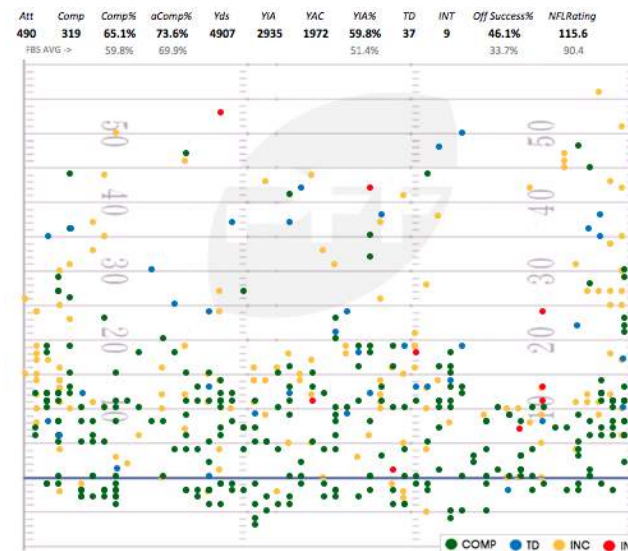
	SNAPS	ATT	COMP	COMP%	YARDS	YDS/ATT	TD	INT
THREE YEAR STATS	2555	1368	868	63.5%	12813	9.4	86	22
2017	930	491	320	65.2%	4962	10.1	37	9
2016	914	449	284	63.3%	4085	9.1	28	4
2015	711	428	264	61.7%	3766	8.8	21	9

## OVERVIEW:

- Posted three straight years with 90.0-plus overall grades
- Excellent feel, accuracy and timing when throwing outside the numbers.
- Had the 2nd-highest percentage of positively graded throws in the draft class last season.
- Posted the highest grade in the draft class on third down and ranked second with a passer rating of 112.2.
- Posted the No. 2 grade in the nation both from a clean pocket and when pressured.
- Ranked 5th in the draft class with an adjusted completion percentage of 67.6 percent on intermediate throws.
- Velocity comes and goes. Will zip some passes while others don't come out of his hands cleanly.
- Was a productive deep-ball thrower at Oklahoma State, and had his fair share of highlight-reel throws, but also left too many on the short side.
- Ranked 16th in the draft class at avoiding turnover-worthy plays.

## BOTTOM LINE:

Rudolph did a fantastic job running Oklahoma State's offense, but there are plenty of question marks given his NFL-caliber receivers and opposing Big 12 defenses. However, he's showed the ability to zip the ball outside the numbers while continuing to improve his work in the middle of the field. He could stand to throw a cleaner ball on a down-to-down basis, but Rudolph's on-field production is too difficult to ignore and he should be in the first-round mix.



ADVANCED STATS	STAT	RANK
ADJUSTED COMP %	74.2%	17
ADJ COMP % VS. PRESSURE	65.4%	11
ADJ COMP % VS. BLITZ	70.6%	25
DEEP PASS ADJ COMP %	52.8%	8
DROP RATE	6.3%	27
AVG DEPTH OF TARGET	12.2	6

COMBINE RESULTS	STAT
ARM LENGTH	32 3/8
HANDS	9 1/8
BENCH	DNP
10-YARD SPLIT	DNP
40-YARD DASH	4.90
VERTICAL JUMP (INCHES)	26"
BROAD JUMP (INCHES)	DNP
3-CONE DRILL	DNP
20-YARD SHUFFLE	DNP
60-YARD SHUFFLE	DNP



# QB BRANDON SILVERS

TEAM: TROY

CL: RS-SR

HT: 6' 3"

2017 GRADE: 85.7

POS RK: 16

WT: 219 LBS



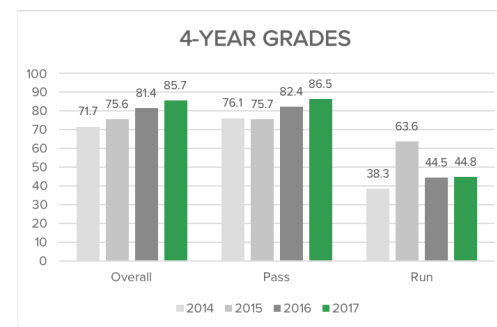
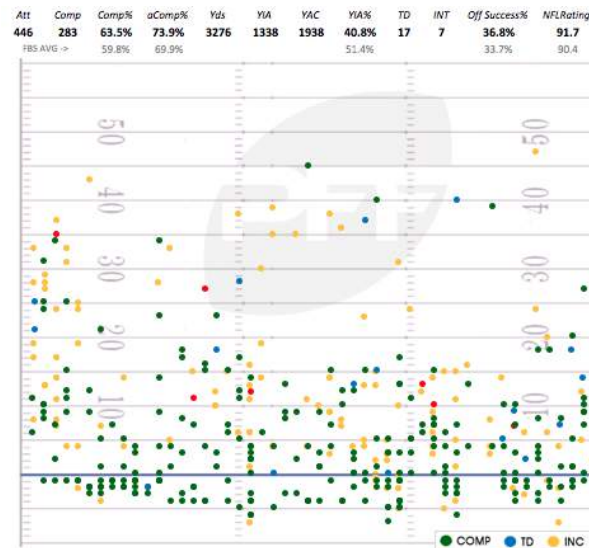
	SNAPS	ATT	COMP	COMP%	YARDS	YDS/ATT	TD	INT
THREE YEAR STATS	2286	1235	778	63.0%	8831	7.2	60	26
2017	811	445	283	63.6%	3278	7.4	17	7
2016	876	460	293	63.7%	3177	6.9	23	12
2015	599	330	202	61.2%	2376	7.2	20	7

## OVERVIEW:

- Throws with good touch down the field. Ranked No. 4 in the draft class in PFF grade on deep passes last season.
- Had the No. 11 grade in the draft class on intermediate throws.
- Doesn't have great zip, but can throw with timing and accuracy outside the numbers.
- Had the 3rd-lowest percentage of turnover-worthy plays in the draft class.
- Many of his turnover-worthy throws came on ill-advised throws to underneath linebackers.
- Willing to stand in there and take a hit under pressure and that works both for and against him. Had the 25th-highest PFF grade when facing pressure last season.
- Ranked only 32nd in the draft-class in positively graded throws, but had the 2nd-lowest percentage of negatively graded throws.

## BOTTOM LINE:

Silvers doesn't wow with physical tools, but he's an efficient quarterback capable of winning with timing and accuracy. He landed on the game-manager spectrum, even in college, so that likely limits what he can do at the next level. He makes up for average arm strength with quick decision-making and timing, and there may be a backup role waiting for him at the next level.



ADVANCED STATS	STAT	RANK
ADJUSTED COMP %	73.9%	19
ADJ COMP % VS. PRESSURE	50.0%	45
ADJ COMP % VS. BLITZ	69.6%	29
DEEP PASS ADJ COMP %	41.5%	33
DROP RATE	7.0%	17
AVG DEPTH OF TARGET	7.5	49

COMBINE RESULTS	STAT
ARM LENGTH	DNP
HANDS	DNP
BENCH	DNP
10-YARD SPLIT	DNP
40-YARD DASH	DNP
VERTICAL JUMP (INCHES)	DNP
BROAD JUMP (INCHES)	DNP
3-CONE DRILL	DNP
20-YARD SHUFFLE	DNP
60-YARD SHUFFLE	DNP

# QB MIKE WHITE

TEAM: WKU

CL: RS-SR

HT: 6' 4"

2017 GRADE: 84.1

POS RK: 8

WT: 225 LBS



	SNAPS	ATT	COMP	COMP%	YARDS	YDS/ATT	TD	INT
THREE YEAR STATS	1727	976	648	66.4%	8541	8.8	63	15
2017	933	560	368	65.7%	4178	7.5	26	8
2016	794	416	280	67.3%	4363	10.5	37	7
2015	0	0	0	0.0%	0	0.0	0	0

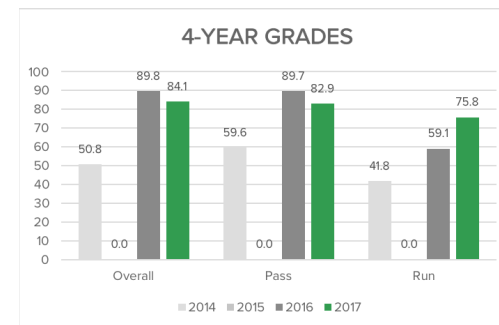
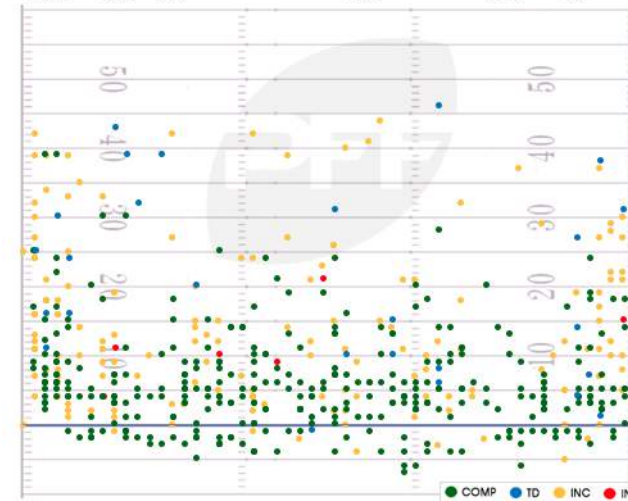
## OVERVIEW:

- Ranked 34th out of 38 qualifiers in PFF grade when facing pressure last season.
- Maneuvers the pocket well to find room to throw, but struggles to evade rushers. Sacked on 23.0 percent of his pressured drop backs last season, 5th-highest in the class.
- Willing to make difficult throws under pressure.
- Posted 11th-highest PFF grade in the draft class on third-/fourth-down situations.
- Posted 7th-lowest percentage of turnover-worthy plays in the draft class last season.
- Many of his poor throws are thrown just a tick late and off rhythm.
- Posted 6th-highest grade in the draft class on deep (20-plus yard) throws.
- Throws with zip and touch to at the intermediate level.

## BOTTOM LINE:

The 2017 season didn't start out great for White, who adjusted to a new offense, but he improved down the stretch. His 2016 season saw him break out and attack down the field, so the big-play potential is there. White has the arm to win at all levels of the field, but he must be more consistent with his timing and there's a concern that he can't make plays outside of structure like other quarterbacks in the draft class. Still, he's worth a mid-round look as a developmental option who has put much more good than bad on tape.

Att	Comp	Comp%	aComp%	Yds	Y/A	YAC	Y/A%	TD	INT	Off Success%	NFL Rating
559	367	65.7%	74.7%	4170	2439	1731	58.5%	26	8	39.3%	97.4
FBS AVG >		59.8%	69.9%				51.4%			33.7%	90.4



ADVANCED STATS	STAT	RANK
ADJUSTED COMP %	76.3%	5
ADJ COMP % VS. PRESSURE	61.0%	25
ADJ COMP % VS. BLITZ	74.8%	12
DEEP PASS ADJ COMP %	44.6%	23
DROP RATE	7.9%	11
AVG DEPTH OF TARGET	9.2	33

COMBINE RESULTS	STAT
ARM LENGTH	31 7/8
HANDS	9 1/2
BENCH	DNP
10-YARD SPLIT	DNP
40-YARD DASH	5.09
VERTICAL JUMP (INCHES)	27"
BROAD JUMP (INCHES)	8'0"
3-CONE DRILL	7.50
20-YARD SHUFFLE	4.40
60-YARD SHUFFLE	DNP

# QB LOGAN WOODSIDE

TEAM: TOLEDO

CL: RS-SR

HT: 6' 2"

2017 GRADE: 84.3

POS RK: 10

WT: 210 LBS



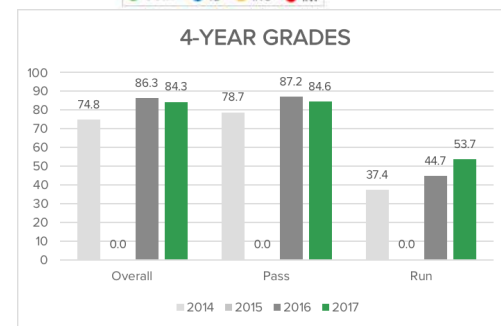
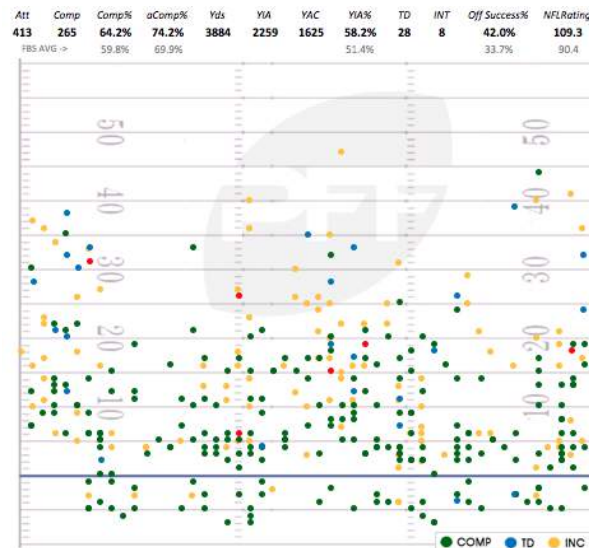
	SNAPS	ATT	COMP	COMP%	YARDS	YDS/ATT	TD	INT
THREE YEAR STATS	1812	831	554	66.7%	8012	9.6	73	17
2017	915	413	265	64.2%	3884	9.4	28	8
2016	897	418	289	69.1%	4128	9.9	45	9
2015	0	0	0	0.0%	0	0.0	0	0

## OVERVIEW:

- Ranked 2nd in the draft class with an adjusted completion percentage of 72.6 on intermediate (10-19 yard) throws.
- Ranked 10th in the draft class with a big-time throw percentage of 5.47.
- Forces too many throws. Ranked only 21st in the draft class at avoiding turnover-worthy plays at 3.91 percent.
- Ranked 3rd in the class with an adjusted completion percentage of 51.9 percent on deep passes and ranked 9th in deep passing grade.
- Good timing and feel for throwing the skinny post.
- Shows good touch to layer the ball over underneath zone defenders.
- Will stand in and take a hit in the pocket. Ranked 9th in the draft class in grade while under pressure last season.
- Has enough mobility to escape the pocket and make plays outside of structure.

## BOTTOM LINE:

Woodside has two strong years of production under his belt and he's worth a look in the late rounds. He can throw with touch and accuracy in the middle of the field and he has a number of pretty deep passes on film while also showing the willingness to hang in the pocket and make tough throws. That toughness gets the best of him sometimes and he has some poor decisions late in the down and under pressure, but Woodside has the tools to be a solid backup at the next level.



ADVANCED STATS	STAT	RANK
ADJUSTED COMP %	75.6%	9
ADJ COMP % VS. PRESSURE	67.0%	7
ADJ COMP % VS. BLITZ	81.6%	1
DEEP PASS ADJ COMP %	57.5%	4
DROP RATE	7.8%	13
AVG DEPTH OF TARGET	11.1	13

COMBINE RESULTS	STAT
ARM LENGTH	31
HANDS	9 3/4
BENCH	DNP
10-YARD SPLIT	DNP
40-YARD DASH	4.79
VERTICAL JUMP (INCHES)	31.5"
BROAD JUMP (INCHES)	8'7"
3-CONE DRILL	6.94
20-YARD SHUFFLE	4.15
60-YARD SHUFFLE	DNP