



SALES DASHBOARD

SUPERMARKET SHOP

SALE TYPE

All

PAYMENT MODE

All



LeaneXcel
Solutions

YEAR

- ☐ 2021
- ☐ 2022

TOTAL SALES

401K



TOTAL PROFIT

69K



PROFIT %

21%



TOP
PRODUCT

132 Kg

23K



TOP
CATEGORY

187K



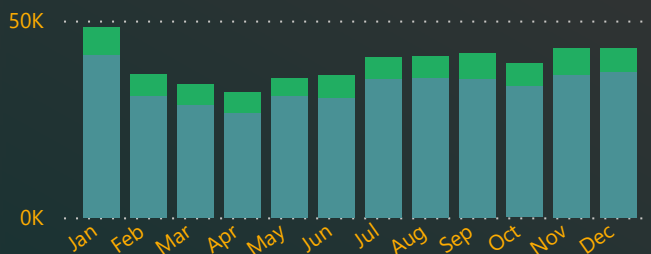
MONTH

- ☐ Jan
- ☐ Feb
- ☐ Mar
- ☐ Apr
- ☐ May
- ☐ Jun
- ☐ Jul
- ☐ Aug
- ☐ Sep
- ☐ Oct
- ☐ Nov
- ☐ Dec

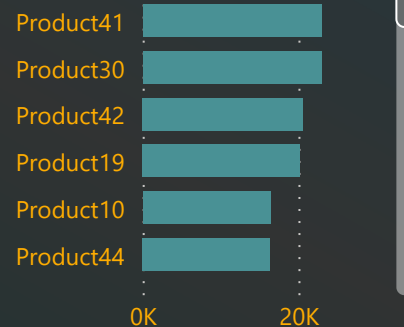


MONTHLY

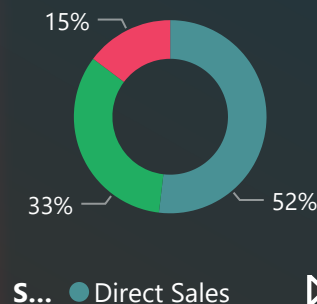
● Total Selling Value ● Profit



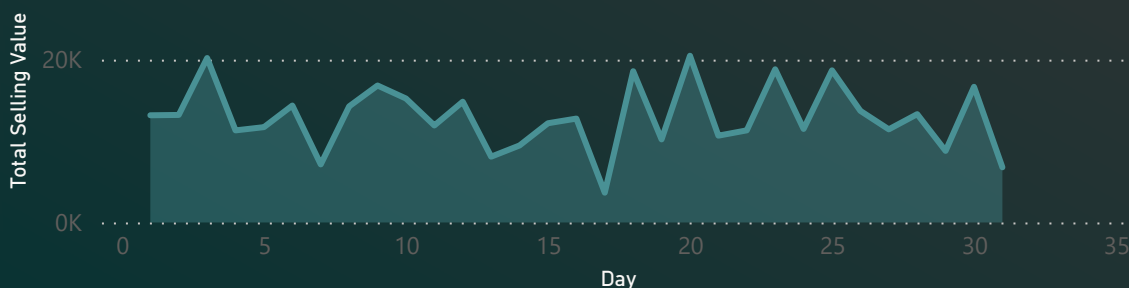
PRODUCT



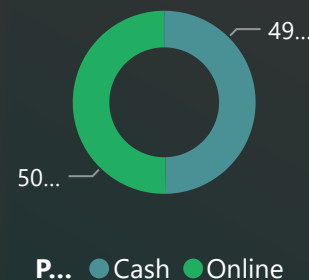
SALES TYPE



DAILY



PAYMENT MODE



CATEGORY

