



Formação Power BI Analyst

Desafio de Projeto da DIO

Sales Report

Selecione a Data

01/09/2013

01/12/2014



118,73 Mi

Total de Vendas

1,13 Mi

Unidades Vendidas

9,21 Mi

Soma de Discounts

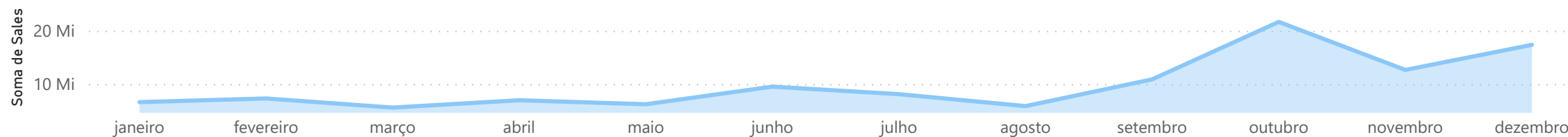
9,21 Mi

Soma de Discounts

101,83 Mi

Soma de COGS

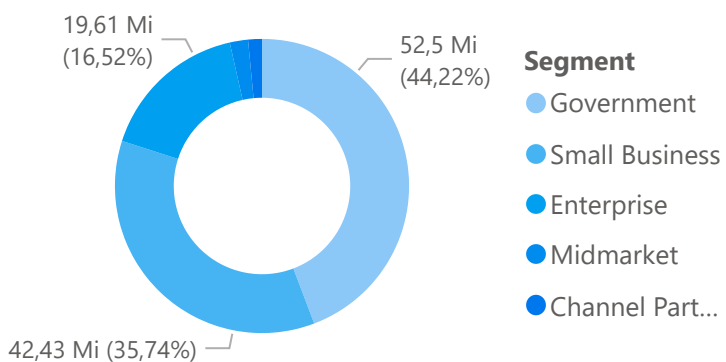
Soma de Sales por Mês



Sales x Segmento - pie

Bar Chart

Pie Chart




Sales x Produto



Sales x Country

Tremap...

Map Chart





Formação Power BI Analyst

Desafio de Projeto da DIO

Report de Lucro Detalhado

Ano

2013

2014

Country

Canada

Ano

Canada

3.529.228,89

France

3.781.020,78

Germany

3.680.388,82

Mexico

2.907.523,11

United States of Ameri...

2.995.540,67

Soma de Profit

16.893.702,26

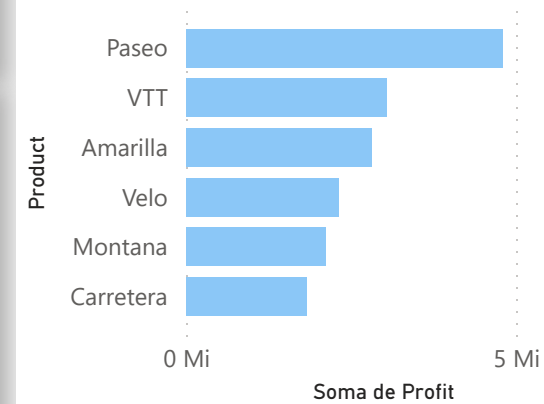
2013

803.671,78


2014

2.725.557,11

Soma de Profit por Product



Soma de Profit por Segment



Soma de Profit por Trimestre

● Aumentar ● Diminuir ● Total

