



MEG4DEV

12 STEPS: THE BULLET-PROOF-POINTS TO BUILD YOUR DIGITAL MASTERPIECE!




Prepared for: Our potential customers, companies, recruiters, or recruitment agencies that might be interested in purchasing some of our services

Prepared by: Ernesto Mederos Garcia, Founder & Lead Developer at MEG4Dev



Dear Customer,

Building a stunning digital presence requires careful planning, creativity, and flawless execution. Our 12-step process will guide you through the journey from concept to creation, ensuring your website is a true digital masterpiece. Here's how we do it!



1. Reference Ready – We Nail the Vision From Day 1

Listen, before we even think about writing code or sketching out designs, we need to get one thing crystal clear—**your vision**. This is the foundation of everything. We don't just build websites, we create digital experiences that are custom-fit for your brand.

Think of this step like the beginning of a great partnership. You wouldn't walk into a business deal blind, right? Same here! We need to know exactly **what you love** and, just as importantly, **what you don't**. Whether you already have a website that makes you say, "YES, that's the vibe," or you're not quite sure and need some pro recommendations, we've got you covered.

We'll dig into the web to find the **perfect design inspiration**—the reference site that gets your heart racing and gives us a North Star to follow. It's not about copying; it's about identifying the look, the feel, and the mood that aligns with your brand.

This is like matchmaking for your business, and trust us, **we've got a knack for it**. We'll hone in on what works for your industry, what makes you stand out, and what will keep your audience hooked from the first click.

The best part? We'll make sure the reference isn't just something that looks good—it'll be a design that drives results. We don't just create pretty websites; we build sites that convert.

Step 1 is where the magic begins: You show us the direction, we take the wheel and drive the vision home.

Let's lock in the vibe, and then watch us turn that inspiration into a website that doesn't just fit your brand—it elevates it.

2. Initial Insights – Laying the Foundation for Your Success

Alright, now that we've locked in the vibe with your reference, it's time to dive deep. And I mean **deep**. We're not just building a website here—we're creating a platform that reflects your brand's identity, connects with your audience, and drives results like you've never seen before.

This is where we roll up our sleeves and get to work. We'll be asking you questions that no one else has asked you before. Why? Because we're not about cookie-cutter solutions. We're about **building something uniquely YOU**.

Here's the deal: We need to know **everything**. Who is your audience? What are their pain points? What's their dream outcome? We'll analyze the competition, get inside the minds of your customers, and figure out what makes your brand different, better, and **undeniably irresistible**.

In other words, this step is all about extracting the pure gold from your brand's DNA. We're talking about uncovering the stories that make you stand out, the values that resonate with your target market, and the **real goals** behind your business.

Think of it like this: we're laying the bricks before we build the house. And just like a skyscraper, your website needs a rock-solid foundation to rise above the noise. Skimp on this, and everything else crumbles. **But that's not how we roll.**

By the time we're done with this phase, we'll have an in-depth understanding of your business, your market, and your audience. And here's the kicker: we'll use this data to design a website that doesn't just look good—it speaks directly to your customers and **compels them to take action**.

You're not just getting a site; you're getting a **business asset** that's engineered to engage, convert, and grow with you.

So, let's get real, get detailed, and get the insights that'll make this website your most powerful business tool yet.

3. Design Drafting – Where Your Vision Takes Shape

Now the real fun begins. This is where we take everything we've learned—your vision, your goals, your brand's DNA—and start turning it into something tangible. It's time to bring those creative juices to a boil and start sketching out your website's unique look.

But here's the thing—we don't just slap together some trendy colors and fonts and call it a day. No way. We take all the insights we've gathered and funnel them into designs that are tailored specifically to your brand and your audience. Your site is going to be the digital extension of your business, and it needs to **feel that way** from the moment someone lands on it.

Think of these initial designs as the **first strokes of your digital masterpiece**. They're not the final product yet, but they're the start of something special—your website's personality coming to life. We'll draft up several different concepts, all inspired by the reference site we nailed down and the insights we've gathered. Each one will reflect a different aspect of what you're trying to achieve.

And let's be clear: these aren't just “pretty pictures.” Our designs are built with one goal in mind—**conversion**. Every color choice, every layout decision, every button placement is designed to **guide your audience** toward the action you want them to take, whether it's making a purchase, booking a call, or signing up for your email list.

Here's the kicker: we design with flexibility in mind. We're not going for “one-size-fits-all” here. We're laying out different ideas that give you options. Maybe you'll love one draft instantly, or maybe you'll want to take pieces from multiple designs and combine them. Either way, we work with you to craft something you're not just happy with—you're **thrilled** about.

This is where **the magic starts to happen**—where you start seeing your ideas come to life in a way that feels **real**. By the end of this phase, you'll have a clear vision of what's possible and the

excitement of knowing your site is on its way to being a game-changer for your business.

Get ready, because the draft stage is where we set the foundation for a website that's not just beautiful, but a total **conversion machine**.

4. Feedback Loop – Your Input, Our Expertise, Magic Happens

Alright, we've shown you the drafts, and now it's time for your turn at the wheel. **Your feedback is golden**. This is where we take your thoughts, ideas, and even those "I'm not sure about this" moments and turn them into **pure creative fuel**.

We'll listen closely to every suggestion you've got. Think of it as a collaborative workshop where we take the drafts from "**this looks great**" to "**holy wow, this is exactly what I envisioned!**"

Our goal? To make sure every pixel of your site reflects your brand's personality while aligning with the ultimate goal—**to convert**. Your feedback drives the evolution of the design. You talk, we tweak, and together, we turn those early drafts into something that doesn't just look good—it **feels right**. This collaborative process is the key to getting you **excited and confident** about the final product.

By the end of this phase, the design will be laser-focused on your vision. It's not just going to be "good enough." It's going to be a website that you're proud to call your own.

5. Template Triumph – Building the Ultimate Toolkit for Success

Here's where we get to work turning the design into reality. **With your feedback in hand, we start building**. We create a full suite of custom templates for every major element of your website—logos, titles, buttons, headers, footers, you name it.

But let me be clear: these aren't just random pieces thrown together. This is your **digital toolkit**, designed for maximum efficiency and impact. We're crafting the core elements that will not only look amazing but will function seamlessly to give your site a polished, professional feel.

This step is all about **creating consistency**. Every element of your site needs to work in harmony. Think of it like building a car—each part has to fit perfectly to make the whole thing run smoothly. We're not here to slap on some paint and hope for the best; we're building a finely tuned machine that's ready to perform.

By the time we're done, you'll have a rock-solid foundation that makes the rest of the build a breeze. These templates will be the building blocks for everything that comes next. **When your site goes live, every element will be on point.**

6. Content Creation – Words That Speak, Sell, and Convert

Now that the framework is in place, let's talk about what's really going to make your site **connect**—the content. Words matter, and we don't mess around when it comes to crafting the perfect message for your audience.

Whether it's a snappy headline that grabs attention, persuasive paragraphs that keep them hooked, or crystal-clear **calls to action** (CTAs) that get your visitors clicking—**we've got you covered**.

We're not just writing for the sake of it; we're writing with purpose. Every word on your site is going to be engineered to **convert**. We'll make sure your brand's voice comes through loud and clear while delivering a message that resonates with your audience on a deep level. You've got something to say, and we're going to help you say it in a way that **drives results**.

Content isn't just the filler between images—it's the backbone of your website's success. By the time we're done, you'll have copy that not only sounds great but also **compels your visitors to take action**.

7. Assets Assemble – Time to Bring the Visuals to Life

Now, this is where your website's **personality** truly comes to life. We've got the designs, the templates, and the content, but now it's time to bring in the heavy hitters—the visual elements that make your site **pop**.

From stunning images to icons and custom graphics, we're pulling together all the elements that will make your site look like a **million bucks**. Think of it like dressing your site for its big debut. This is where the visuals go from concept to reality, creating the cohesive, polished look that'll wow your audience.

It's not just about being pretty; it's about creating a site that's **visually memorable**. We want your visitors to walk away thinking, "Wow, that was different. That was next level." Every image, every graphic will serve a purpose—whether it's to highlight a feature, draw attention to a product, or guide the user's journey.

By the end of this phase, your website will have a unique personality that stands out from the competition. Everything will be in place and **ready to impress**. Your digital masterpiece is starting to look the part!

8. Layout Lockdown – Setting the Stage for Success

Now that we've gathered all the pieces—your content, images, graphics, and designs—it's time to assemble them into one seamless, cohesive layout. **This is where it all comes together.**

Imagine it like setting up the stage for a grand performance. Every element—your visuals, copy, and CTAs—needs to be perfectly arranged to create a smooth, engaging user experience. We're not just throwing things together; we're crafting a journey for your visitors, guiding their eyes exactly where they need to go. It's strategic and **designed to convert**.

Think about it: if the layout is confusing, you lose people. But when it's clear, visually striking, and intuitive, your visitors know exactly what to do next—whether it's to book a consultation, make a

purchase, or subscribe to your newsletter. At this stage, we're making sure everything is in its place and ready to **deliver results**.

By the end of this phase, your website will be like a well-rehearsed show, with every piece working together to **wow your audience**.

9. Functional Flourishes – Turning Your Website Into a Conversion Machine

A great website isn't just a pretty face—it needs to **work beautifully**, too. That's where we add the functional flourishes that take your site to the next level.

Think of it like this: your site needs to not only **look amazing**, but also **act** amazing. We're talking about **interactive features** that enhance the user experience and make navigating your site a breeze. Forms, sliders, galleries, video embeds—whatever it takes to make your site functional and engaging, we'll integrate it seamlessly.

These features aren't just for show; they're there to **drive action**. Whether it's a form that captures leads or a slider that showcases your products in style, these elements are the finishing touches that make your site **not just good-looking, but powerful**. Every click, every interaction is designed with a purpose—to **convert**.

By the time we're done, your website won't just be visually impressive—it'll be a **conversion machine**, ready to engage visitors and turn them into customers.

10. Animation Alchemy – Bringing Your Website to Life

Static? Boring. **We're all about creating movement.** Why settle for a site that just sits there when we can bring it to life with smooth, engaging animations that **make a lasting impression?**

This is where the **real magic** happens. We'll add subtle yet powerful animations that give your site a sense of rhythm and flow. Maybe it's a smooth hover effect that highlights a key feature, or a dynamic cursor that keeps visitors engaged as they scroll. These animations don't just look cool—they make your site **feel alive**, creating a memorable experience that keeps visitors hooked.

And here's the thing: these animations aren't just for show. They're strategically placed to **enhance the user experience.** They guide the visitor's journey, subtly directing their attention to the most important parts of your site.

This isn't just about showing off—it's about using animation to **increase engagement and conversions.** By the time we're done, your website will move like a well-choreographed dance, keeping users intrigued and eager to explore more.

11. Usability Uplift – The Final Test Before the Big Debut

Before we roll out the red carpet and launch your site into the world, we need to make sure it's performing **flawlessly.** We don't just hit "publish" and hope for the best—we put your site through **rigorous testing** to ensure it's ready for anything.

We'll test for **speed**, making sure your site loads quickly across all devices. We'll optimize for mobile, so your visitors get the same seamless experience whether they're on their phone or desktop. We'll check for **usability** to ensure every button, link, and form works perfectly. It's like a dress rehearsal, making sure everything is in place for the big show.

By the time we're done with this phase, your site will be polished, fast, and **user-friendly** across the board. We want your visitors to have the best possible experience, and that means ensuring your site is working flawlessly from the moment they land on it.

This is your **final dress rehearsal** before the big debut, and we're not leaving anything to chance.

12. Polish & Publish – It’s Showtime! Reference Ready – We Nail the Vision From Day 1

The moment you’ve been waiting for—your digital masterpiece is ready for its big debut! Before we hit the “publish” button, we’ll give everything one final shine. Every corner will be polished, every pixel in place, and every feature fine-tuned to perfection.

Once we’re 100% certain everything is **flawless**, we’ll launch your site and get it out into the wild. This is where all the hard work pays off. **Your digital presence is live**, ready to engage your audience, showcase your brand, and drive serious results.

Get ready to take a bow, because your website isn’t just another site—it’s your **business’s best asset**, designed to convert and make an impact from day one.

Prepare for applause, because when your website goes live, it’s going to make waves.