



# EXPENDITURE DASHBOARD

OVERVIEW

AMAZON

GROCERY

FOOD

SHOPPING

SUBSCRIPTIONS

MISC

Select all

January

February

March

April

May

June

July

August

September

October

November

December

£14.57

Avg Expenditure per Day

£5,246

Net Expenditure

498

Number of Purchases

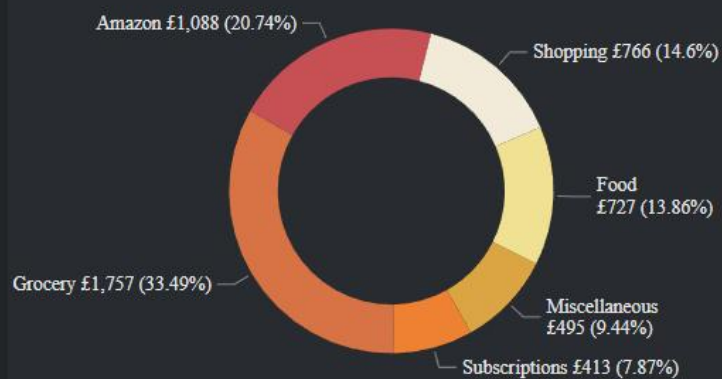
## TOTAL EXPENDITURE BY MONTH

01-01-2022

31-12-2022

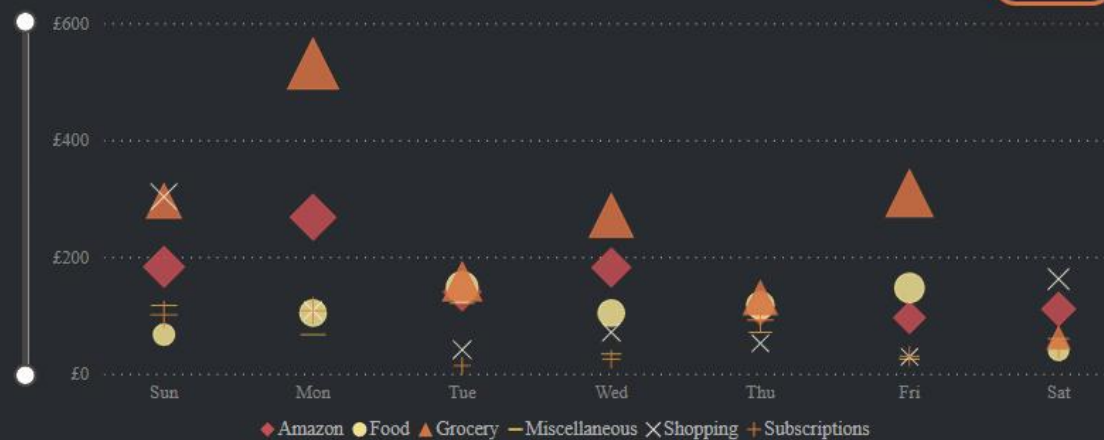


## TOTAL EXPENDITURE BY CATEGORY



## TOTAL EXPENDITURE BY DAY

CATEGORIES ☒ YES





# EXPENDITURE DASHBOARD

OVERVIEW

AMAZON

GROCERY

FOOD

SHOPPING

SUBSCRIPTIONS

MISC

Select all

£14.57

Avg Expenditure per Day

£5,246

Net Expenditure

498

Number of Purchases

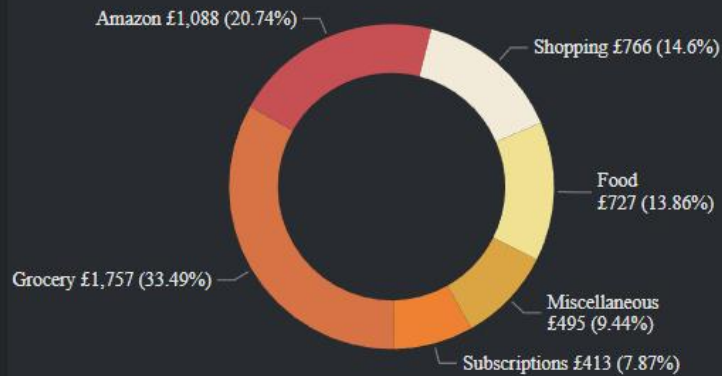
## TOTAL EXPENDITURE BY MONTH

01-01-2022

31-12-2022

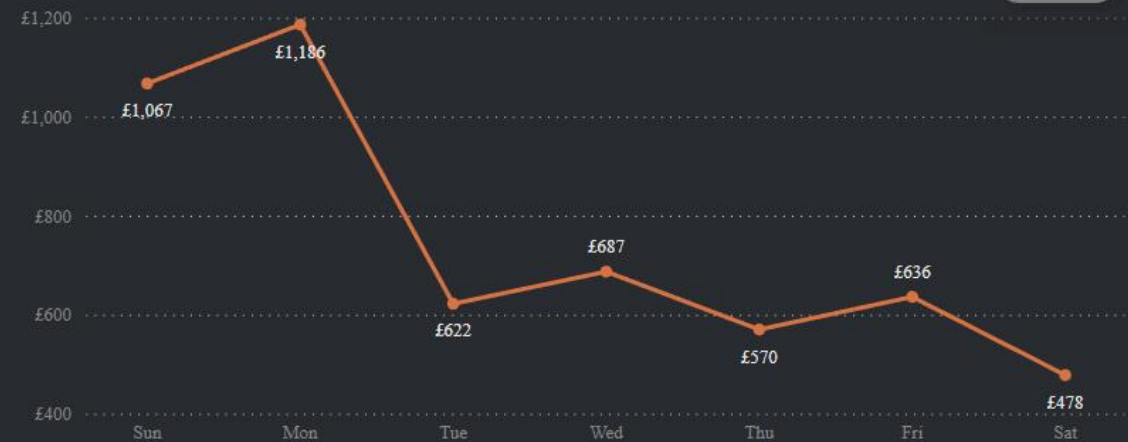


## TOTAL EXPENDITURE BY CATEGORY



## TOTAL EXPENDITURE BY DAY

CATEGORIES ☐ NO



## BREAKDOWN OF PURCHASES

DATE	PURCHASE	CATEGORY	AMOUNT
2 January	Passenger Clothing	Shopping	£80
14 March	Cult Beauty	Shopping	£57
3 July	Other Stories	Shopping	£53
19 June	Passenger Clothing	Shopping	£51
15 January	Zara	Shopping	£48
4 March	Sainsbury	Grocery	£42
29 March	Haircut	Miscellaneous	£40
5 June	Haircut	Miscellaneous	£40
22 October	Haircut	Miscellaneous	£40



# EXPENDITURE DASHBOARD

[OVERVIEW](#)[AMAZON](#)[GROCERY](#)[FOOD](#)[SHOPPING](#)[SUBSCRIPTIONS](#)[MISC](#)[Select all](#)

## £3.02

Avg Expenditure per Day

## £1,088

Net Expenditure

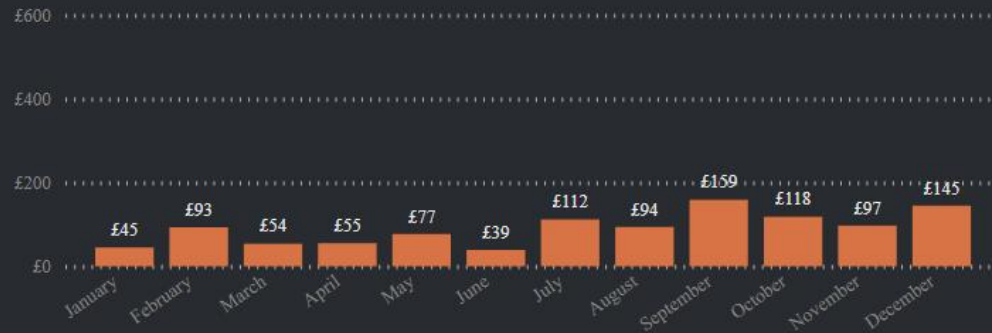
## 148

Number of Purchases

### TOTAL EXPENDITURE BY MONTH

07-01-2022

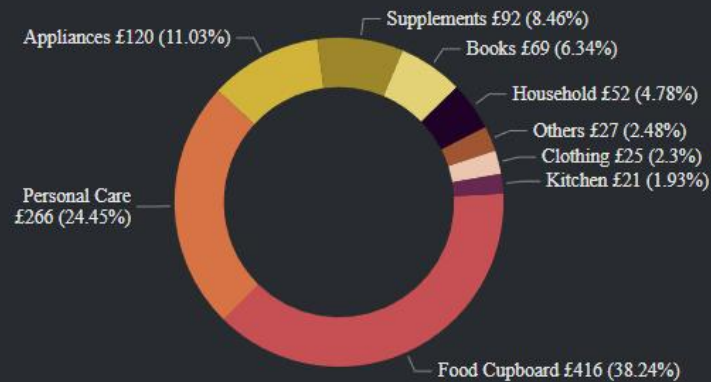
31-12-2022




### BREAKDOWN OF PURCHASES

DATE	PURCHASE	SUB-CATEGORY	AMOUNT
18 August	Magic Blender	Appliances	£39
9 March	Straightner	Appliances	£38
9 May	Omega	Supplements	£25
25 September	Book	Books	£20
10 October	VC Facewash	Personal Care	£20
11 February	Fleece Pants	Clothing	£18
1 July	Magnesium	Supplements	£17
20 August	Isntree	Personal Care	£16
5 April	Iron	Appliances	£15

### AMAZON EXPENDITURE BY SUB-CATEGORY



### AMAZON EXPENDITURE BY DAY & SUB-CATEGORY







# EXPENDITURE DASHBOARD

[OVERVIEW](#)[AMAZON](#)[GROCERY](#)[FOOD](#)[SHOPPING](#)[SUBSCRIPTIONS](#)[MISC](#)[Select all](#)

## £4.88

Avg Expenditure per Day

## £1,757

Net Expenditure

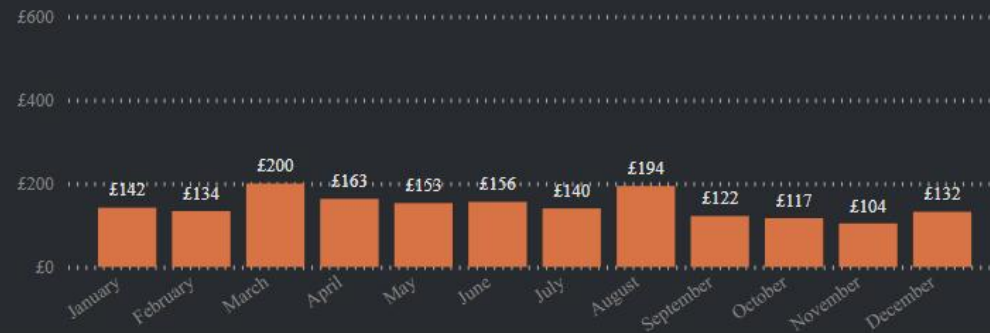
## 173

Number of Purchases

### TOTAL EXPENDITURE BY MONTH

06-01-2022

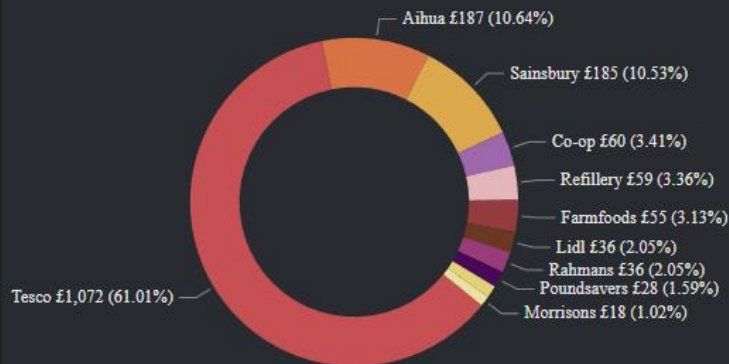
30-12-2022



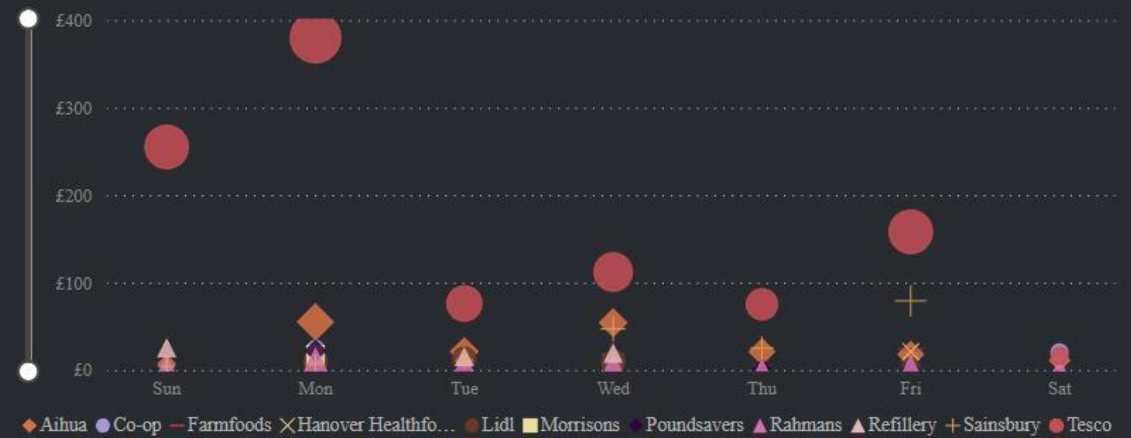
### BREAKDOWN OF PURCHASES

DATE	PURCHASE	SUB-CATEGORY	AMOUNT
4 March	Sainsbury	Sainsbury	£42
25 July	Tesco	Tesco	£36
17 January	Tesco	Tesco	£32
14 March	Tesco	Tesco	£30
22 August	Tesco	Tesco	£30
23 January	Tesco	Tesco	£29
11 April	Tesco	Tesco	£29
3 April	Tesco	Tesco	£28
1 May	Refillery	Refillery	£25

### GROCERY EXPENDITURE BY SUB-CATEGORY



### GROCERY EXPENDITURE BY DAY & SUB-CATEGORY





# EXPENDITURE DASHBOARD

[OVERVIEW](#)[AMAZON](#)[GROCERY](#)[FOOD](#)[SHOPPING](#)[SUBSCRIPTIONS](#)[MISC](#)[Select all](#)[January](#)[February](#)[March](#)[April](#)[May](#)[June](#)[July](#)[August](#)[September](#)[October](#)[November](#)[December](#)**£2.2**

Avg Expenditure per Day

**£727**

Net Expenditure

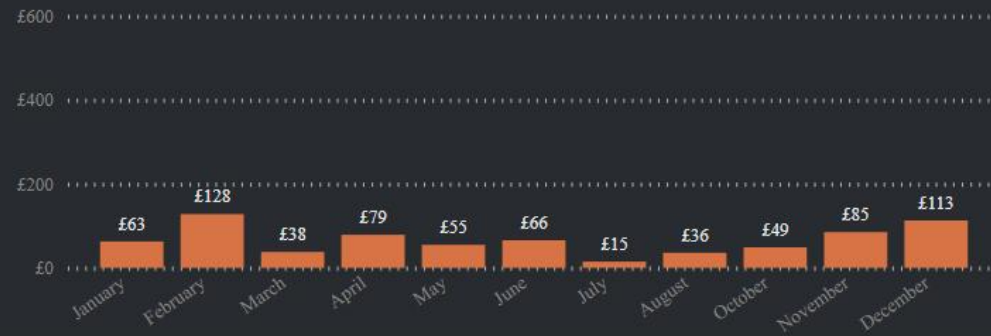
**63**

Number of Purchases

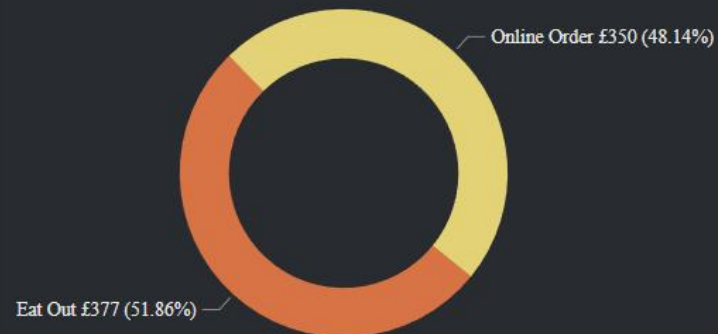
## TOTAL EXPENDITURE BY MONTH

01-01-2022

30-12-2022



## FOOD EXPENDITURE BY SUB-CATEGORY



## FOOD EXPENDITURE BY DAY & SUB-CATEGORY





# EXPENDITURE DASHBOARD

[OVERVIEW](#)[AMAZON](#)[GROCERY](#)[FOOD](#)[SHOPPING](#)[SUBSCRIPTIONS](#)[MISC](#)[Select all](#)

## £2.55

Avg Expenditure per Day

## £766

Net Expenditure

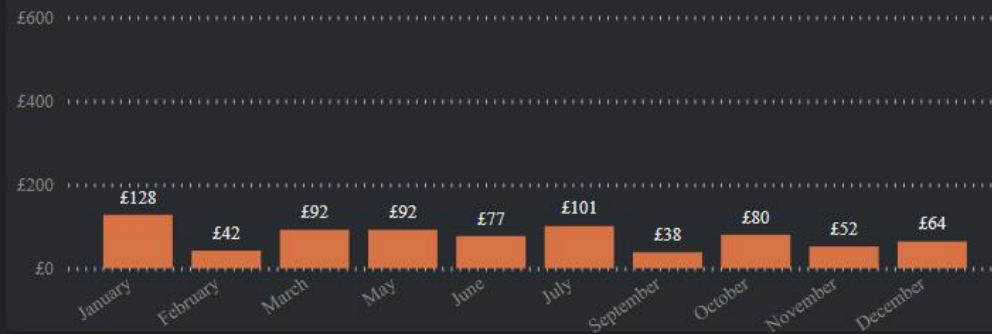
## 27

Number of Purchases

### TOTAL EXPENDITURE BY MONTH

02-01-2022

26-12-2022



### BREAKDOWN OF PURCHASES

DATE	PURCHASE	SUB-CATEGORY	AMOUNT
2 January	Passenger Clothing	Clothing	£80
14 March	Cult Beauty	Cosmetics	£57
3 July	Other Stories	Clothing	£53
19 June	Passenger Clothing	Clothing	£51
15 January	Zara	Clothing	£48
18 September	Look Fantastic	Cosmetics	£38
5 October	M&S	Clothing	£36
26 March	Look Fantastic	Cosmetics	£35
17 May	Look Fantastic	Cosmetics	£33

### SHOPPING EXPENDITURE BY SUB-CATEGORY

Clothing £443 (57.83%)



Cosmetics £323 (42.17%)

### SHOPPING EXPENDITURE BY DAY & SUB-CATEGORY







# EXPENDITURE DASHBOARD

[OVERVIEW](#)[AMAZON](#)[GROCERY](#)[FOOD](#)[SHOPPING](#)[SUBSCRIPTIONS](#)[MISC](#)[Select all](#)

## £1.15

Avg Expenditure per Day

## £413

Net Expenditure

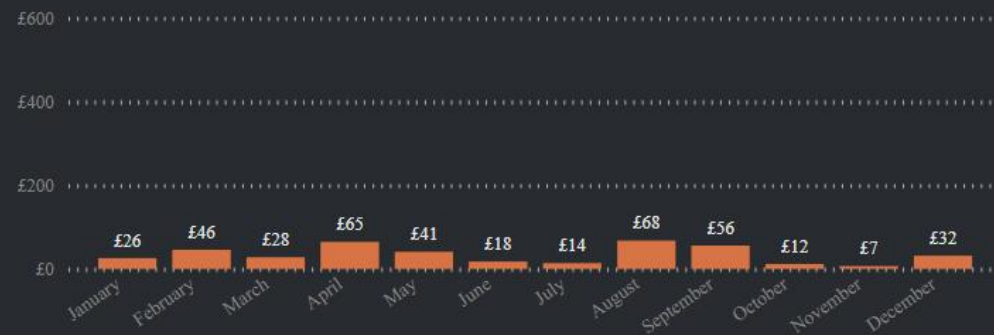
## 42

Number of Purchases

### TOTAL EXPENDITURE BY MONTH

23-01-2022

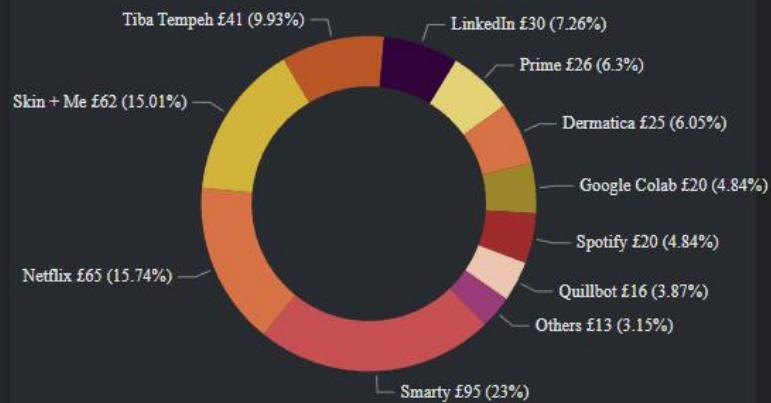
23-12-2022



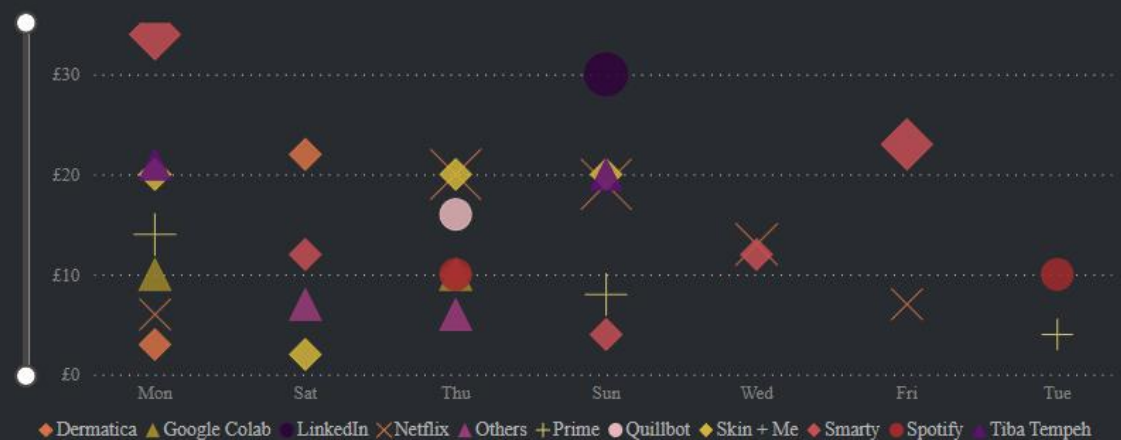
### BREAKDOWN OF PURCHASES

DATE	PURCHASE	SUB-CATEGORY	AMOUNT
20 August	Dermatica	Dermatica	£22
21 February	Tiba Tempeh	Tiba Tempeh	£21
23 January	Skin + Me	Skin + Me	£20
5 May	Skin + Me	Skin + Me	£20
12 December	Skin + Me	Skin + Me	£20
10 April	Tiba Tempeh	Tiba Tempeh	£20
21 April	Quillbot	Quillbot	£16
7 August	LinkedIn	LinkedIn	£15
11 September	LinkedIn	LinkedIn	£15

### SUBSCRIPTIONS EXPENDITURE BY SUB-CATEGORY



### SUBSCRIPTIONS EXPENDITURE BY DAY & SUB-CATEGORY





# EXPENDITURE DASHBOARD

[OVERVIEW](#)[AMAZON](#)[GROCERY](#)[FOOD](#)[SHOPPING](#)[SUBSCRIPTIONS](#)[MISC](#)[Select all](#)[January](#)[February](#)[March](#)[April](#)[May](#)[June](#)[July](#)[August](#)[September](#)[October](#)[November](#)[December](#)

## £1.38

Avg Expenditure per Day

## £495

Net Expenditure

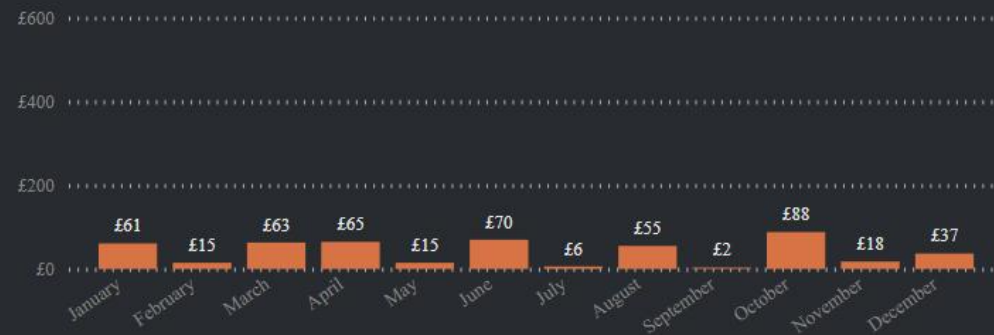
## 45

Number of Purchases

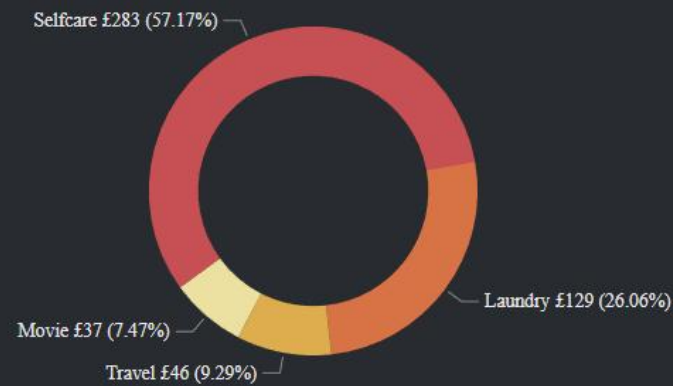
### TOTAL EXPENDITURE BY MONTH

09-01-2022

27-12-2022



### MISCELLANEOUS EXPENDITURE BY SUB-CATEGORY



### MISCELLANEOUS EXPENDITURE BY DAY & SUB-CATEGORY

