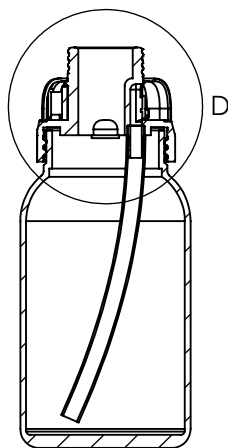
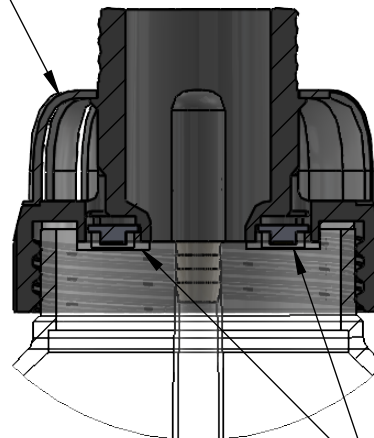


SECTION A-A  
SCALE 1 : 4



SECTION B-B  
SCALE 1 : 4

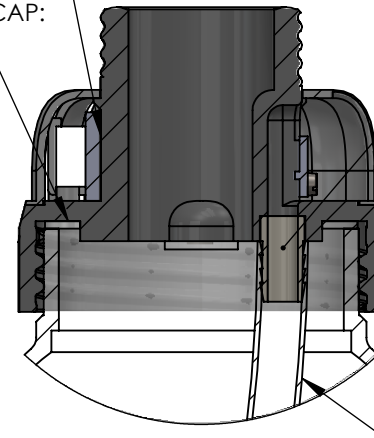
COVER TO CAP:  
PUSH FIT



DETAIL C  
SCALE 2 : 3

ADAFRUIT BOARD TO CAP:  
DOUBLE SIDED TAPE

SEAL TO CAP:  
PUSH FIT



DETAIL D  
SCALE 2 : 3

SPIGOT TO CAP:  
ADHESIVE BOND

TUBE TO SPIGOT:  
PUSH FIT

#### NOTES:

1. RECCOMENDED ADHESIVE:  
CYANOACRYLATE (SUPER GLUE)
2. PUSH FIT OF LED CAPS ALLOWS REMOVAL  
FOR REPAIR
3. PUSH FIT OF TUBE ALLOWS FOR CLEANING  
/ REPLACEMENT
4. COVER IS HELD IN PLACE WHEN HOSE IS  
ATTACHED TO CAP

**Erotronik**

UNLESS OTHERWISE SPECIFIED:  
DIMENSIONS ARE IN MILLIMETERS  
SURFACE FINISH:  
TOLERANCES:  
LINEAR:  
ANGULAR:

DEBURR AND  
BREAK SHARP  
EDGES

TITLE:

**AIROTIC**

|        | INITIALS | DATE       |
|--------|----------|------------|
| DRAWN  | TL       | 23/08/2021 |
| CHK'D  | JIN      | 24/08/2021 |
| APPV'D | JL       | 24/08/2021 |

MATERIAL:  
**3D PRINT PARTS:  
PETG**

FINISH:  
**AS PRINTED**

WEIGHT: 370g (DRY)

DWG NO.

**2501-000**

REVISION

**A**

SCALE:1:5

**A4**

SHEET 2 OF 2