

Found Tech Work Flow

❖ Master Panel

❖ Quotation Page (Manual Entry)

➤ Marketing/Sales Modules

➤ Purchase Order (Direct Button For Create job)

❖ Inward Job(Manual Inward Entry)

❖ Stock

➤ Inward Entry (Row Material)

➤ Inventory

Stock Panel




- Add/Update Received Row Material Quantity
- Get Notification From Production For Material Requirement
- Approval Button (IF Material Available or Unavailable)
 - ❖ If Material Not Available In production Panel there button for generate ticket against that paper From Stock Panel
- There Is list All Paper with Paper Size

Available In stock – Available In Production –Requirements From Production – zero Stock **ORDER PLACE-Rise Ticket For Purchase Paper** (Notification Goes To Purchase Module)

❖ Production



- Drawing (If Available Job Send to next Step)
- Plasma Cutting
- Fabrication
- Bending
- Painting
- Packaging
- Dispatch

Order Acceptances (Starting Point)








OA Number	OA date	Customer PO NO	Customer PO Date	Customer Name	Action
F.tech/OA-101	25-11-2024	Web-PO-101	01-02-2024	Web Link Services Pvt Ltd	  

Click Here For
Create Job No

Job Work (Starting Point)

Job Number	Job date	OA Number	OA Date	Customer Name	Attachments	Action
1001	25-11-2024	Web-PO-101	01-02-2024	Web Link Services Pvt Ltd		 

This is a dropdown
menu for selecting
where this job should
be sent on the
production page

	Drawing
	Plasma Cutting
	Fabrication
	Bending
	Painting
	Packaging
	Dispatch

Production (With Single check box)

1:-Drawing

Outward Job Qty
editable

Edit Work Qty

Sr.No	Job No	Customer Name	Description	Size	Entry date	InQty	Work Qty	Out Qty	Total Qty	Action
1	101	Web link	textddsf	size	Drawing page entry date	25	<input type="text" value="20"/>	<input type="text" value="20"/>	5	<input type="checkbox"/> <input type="checkbox"/> <input type="checkbox"/>

Enter Work Qty








Click Here For Send
To next Page

2:-Plasma Cutting




Sr. No	Job No	Customer Name	Description	Comments	Entry date	InQty	Work Qty	Out Qty	Total Qty	Action
1	101	Web link	text	I have use iron rod 10*10	Plasma page entry date	20	<input type="text" value="15"/>	<input type="text" value="15"/>	5	<input type="checkbox"/> <input type="checkbox"/> <input type="checkbox"/> <input type="checkbox"/>

Stocks /RM	Available Qty	Size	Description	Need Qty	Action
Iron rod	100	<input type="text" value="10*10"/>	<input type="text" value="Dummy text"/>	<input type="text" value="5"/>	<input type="button" value="Send"/> <input type="button" value="Pending"/>

Production (With Multiple Check Box)

	Drawing
	Plasma Cutting
	Fabrication
	Bending
	Painting
	Packaging
	Dispatch





1:- Fabrication

Sr. No	Job No	Customer Name	Description	Comments	Entry date	InQty	Work Qty	Out Qty	Total Qty	Action
1	101	Web link	text	I have use iron rod 10*10	Fabrication page entry date	20	<input type="text" value="15"/>	<input type="text" value="15"/>	5	<div>    </div>

Approve for next step





Approve for Back step

2:-Bending





Sr. No	Job No	Customer Name	Description	Comments	Entry date	InQty	Work Qty	Out Qty	Total Qty	Action
1	101	Web link	text	I have use iron rod 10*10	Bending page entry date	20	<input type="text"/>	<input type="text"/>	5	<div>     </div>

Unable edit Until Approval From Last

3:-Packaging

Sr. No	Job No	Customer Name	Description	Comments	Entry date	InQty	Work Qty	Out Qty	Total Qty	Action
1	101	Web link	text	I have use iron rod 10*10	Packaging page entry date	20	<input type="text"/>	<input type="text"/>	5	<div>     </div>

4:-Dispatch

Sr. No	Job No	Customer Name	Description	Comments	Entry date	InQty	Work Qty	Out Qty	Total Qty	Action
1	101	Web link	text	I have use iron rod 10*10	Dispatch page entry date	20	<input type="text"/>	<input type="text"/>	5	<div>     </div>