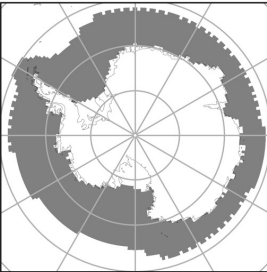
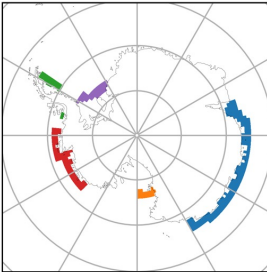


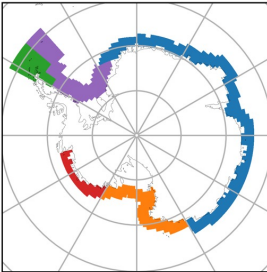
a) Original distribution



b) New runoff/basal melt



c) New calving



d) Iceberg rerouting

