

# USA CRIME RATES FROM 1975 - 2015



Everyone's a suspect

Can you figure out who did what?

ANALYSIS OF USA CRIMES ACCORDING  
TO OFFENCES

CALL #911



# ABOUT ME



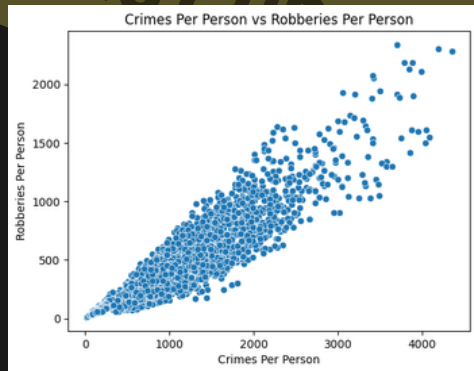
HELLO, NAME IS  
DETECTIVE ESTHER  
AND TODAY WE WILL  
SOLVE THIS RECENT  
CRIME REPORT!

- I OBTAINED A BACHELORS  
DEGREE IN CRIMINOLOGY  
AND LAW
- I PREVIOUSLY WORKED AS  
A PROBATION SERVICE  
OFFICER IN THE CIVIL  
SERVICE
- I HAVE A PASSION FOR  
UNDERSTANDING THE  
MOTIVATIONS AND  
CONSEQUENCES OF CRIME  
AND ITS PERPETRATORS.



# KEY FINDINGS

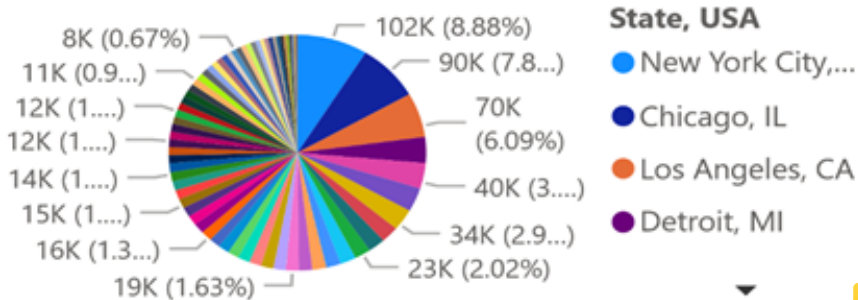
- NEW YORK CITY NY, CHICAGO IL & LOS ANGELES HAD THE HIGHEST HOMICIDE RATES.
- SUM OF VIOLENT CRIMES INCREASED OVER THE YEARS 2010-2015.
- NEW YORK CITY NY, CHICAGO IL, LOS ANGELES, DETROIT MI & HOUSTON TX HAD THE HIGHEST ASSAULTS.
- CRIMES PER PERSON VS ROBBERIES PER PERSON HAS A STRONG CORRELATION WHICH HAD INCREASED OVERTIME
- ASSAULTS VS ROBBERIES AND HOMICIDES VS RAPE OFFENCES PEAKED IN 1975- 2000 AND DECREASED OVERTIME.



# RAPE OFFENCES

RAPE OFFENCES WERE THE HIGHEST IN 2010 - 2015 WITHIN NEW YORK, CHICAGO, LOS ANGELES AND DETROIT.

Sum of Rapes by State, USA

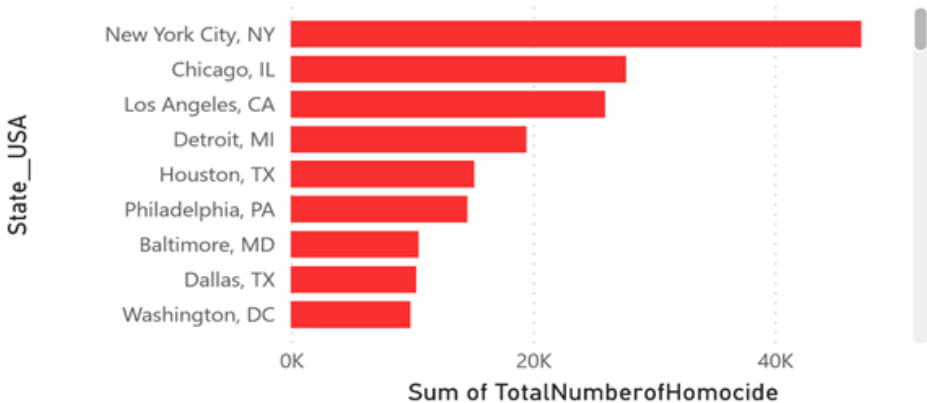




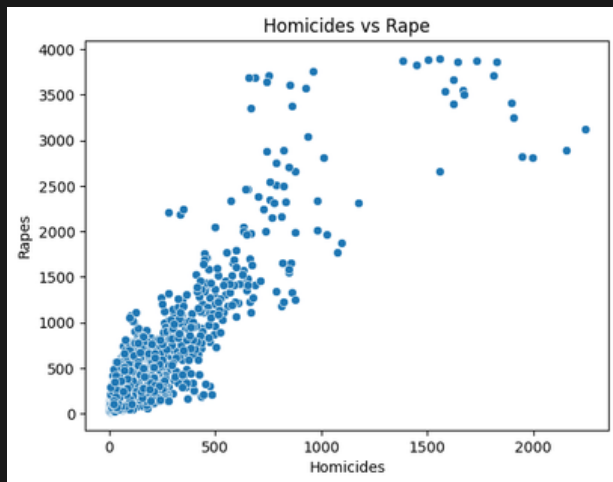
# HIGHEST AMOUNT OF HOMOCIDES BY STATE

**NEW YORK CITY NY, CHICAGO IL & LOS ANGELES HAD THE HIGHEST  
HOMICIDE RATES FOLLOWING THE YEARS OF 1975- 2015 PEAKING FROM  
20,000 - 40,000 DEATHS.**

Sum of TotalNumberofHomocide by State\_\_USA

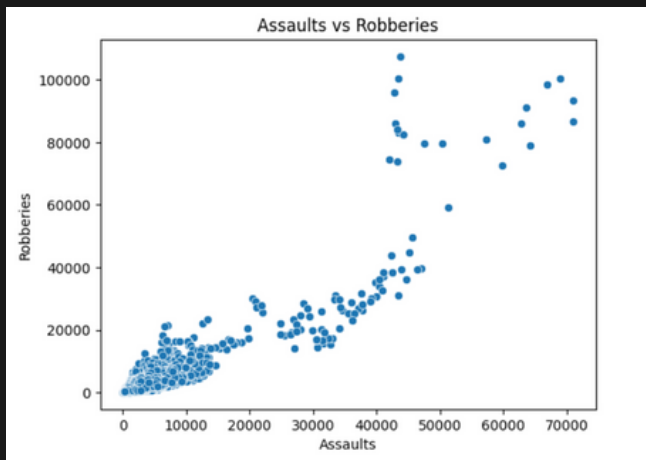


# HOMICIDE VS RAPE



HOMICIDE AND RAPE  
HAD A STRONG  
CORRELATION WITHIN  
THE 1975 - 2000  
PEAKING TO 500  
HOMICIDES AND  
2000 RAPES,  
HOWEVER THIS HAS  
DECREASED  
OVERTIME.

# ASSAULTS VS ROBBERIES



ASSAULTS AND ROBBERIES A STRONG CORRELATION WITHIN THE 1975 - 2000 PEAKING TO 1000 ASSAULTS AND 2000 ROBBERIES HOWEVER THIS HAS DECREASED OVERTIME.



# INSIGHTS DASHBOARD

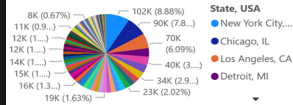
2753

Sum of NumberofHomicides

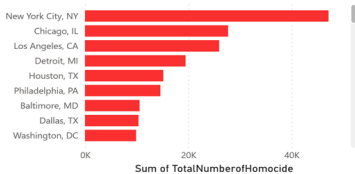
12M

Sum of Assaults

Sum of Rapes by State, USA



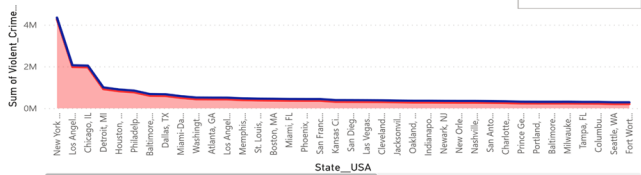
Sum of TotalNumberofHomicide by State\_\_USA



## USA CRIME OFFENCES ACCORDING TO STATES FROM 1975 - 2015

Sum of Violent\_Crimes and Sum of Report\_Year by State\_\_USA

Sum of Violent\_Crimes Sum of Report\_Year



Sum of Robberies

11M

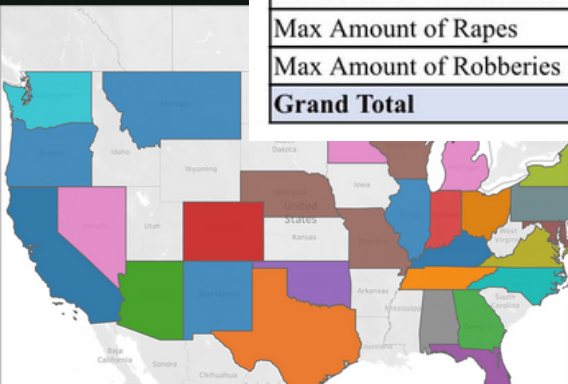
Sum of Report\_Year and Sum of TotalAmountofAssaults by State\_\_USA



# OFFENCES COMMITTED

# VIA POPULATION

Offences committed via Population	Scores
Average of Assaults	400431.61
Average of Homocides	398291.47
Average of Rapes	398437.15
Average of Robberies	400229.10
Average of Violent Crimes Committed	402702.22
Crimes Per Person Committed in Houston Texas	43910
Homocides committed in Atlanta, GA	185
Max Amount of Assaults	71030
Max Amount of Homocides	2245
Max Amount of Rapes	3899
Max Amount of Robberies	107475
<b>Grand Total</b>	<b>2228835.554</b>



Washington, DC  
 Chicago, IL  
 Cincinnati, OH  
 Cleveland, OH  
 Columbus, OH



# **RECOMMENDATIONS**

- **NEW YORK CITY NY, CHICAGO IL & LOS ANGELES WERE THE HIGHEST STATES ACROSS ALL OFFENCES THEREFORE HIGHER POLICING METHODS OR PENAL POLICIES SHOULD BE REINFORCED TO CONTROL OFFENDING RATES WITHIN THESE STATES.**
- **AVERAGE OF ASSAULTS BY POPULATION PEAKED TO 400,431 AND WAS THE HIGHEST OFFENCE THROUGH ALL STATES THEREFORE MORE SECURITY CONTROLS SHOULD BE IN PLACE TO PROHIBIT ASSAULT OFFENCES.**
- **CRIMES PER PERSON AND ROBBERIES PER PERSON HAD A STRONG CORRELATION AND CONTINUE TO SHOW A POSITIVE CORRELATION OVERTIME, AS A RESULT THERE SHOULD BE STRICTER PUNISHMENTS FOR INDIVIDUALS COMMITTING SUCH CRIMES.**

**ANY QUESTIONS?**

