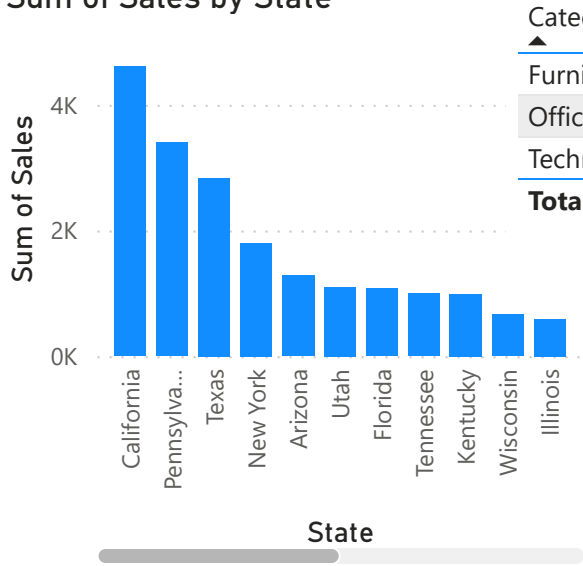


IKEA ANALYTICS OF EXPENDITURE ACROSS PRODUCTS

Sum of Sales by State



Category	Sum of Sales
Furniture	11,083.79
Office Supplies	5,169.36
Technology	5,186.75
Total	21,439.90

Sum of Quantity

367

Sum of Sales

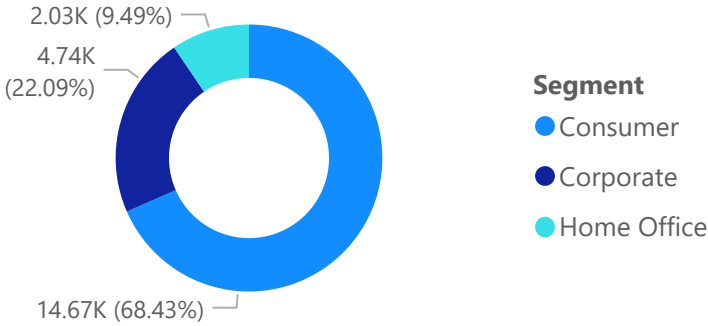
21.44K

At 732.94, Phones had the highest Sum of Profit and was 143.89% higher than Bookcases, which had the lowest Sum of Profit at -1,670.12.

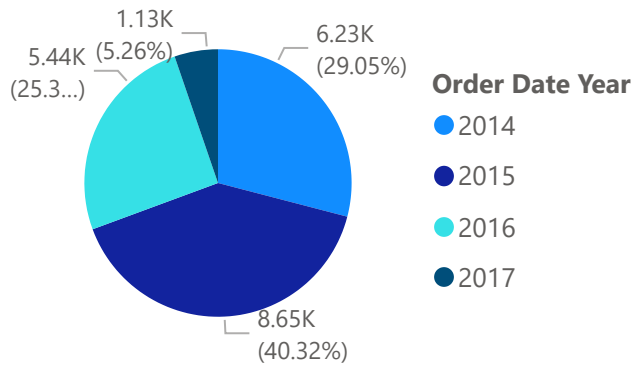
Bookcases accounted for 48.54% of Sum of Profit.

Across all 22 State, Sum of Sales ranged from 5.68 to 4,607.82.

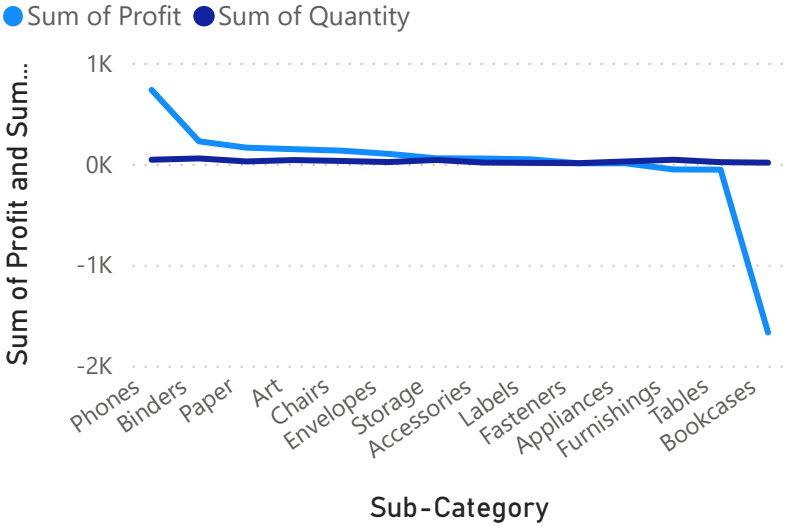
Sum of Sales by Segment



Sum of Sales by Year



Sum of Profit and Sum of Quantity by Sub-Category



Sum of Quantity by Ship Mode and Category

