

1. **Ensure there are no other shipping or tracking labels attached to your package.** Select the Print button on the print dialog box that appears. Note: If your browser does not support this function select Print from the File menu to print the label.
2. **Fold the printed label at the solid line below.** Place the label in a UPS Shipping Pouch. If you do not have a pouch, affix the folded label using clear plastic shipping tape over the entire label.

3. **GETTING YOUR SHIPMENT TO UPS**

Customers with a Daily Pickup

Your driver will pickup your shipment(s) as usual.

Customers without a Daily Pickup

Take your package to any location of The UPS Store®, UPS Access Point(TM) location, UPS Drop Box, UPS Customer Center, Staples® or Authorized Shipping Outlet near you. Items sent via UPS Return Services(SM) (including via Ground) are also accepted at Drop Boxes. To find the location nearest you, please visit the 'Find Locations' Quick link at ups.com.

Schedule a same day or future day Pickup to have a UPS driver pickup all of your Internet Shipping packages.

Hand the package to any UPS driver in your area.

UPS Access Point™
CVS STORE # 8162
2045 SOUTH BLVD W
TROY ,MI 48098

UPS Access Point™
THE UPS STORE
55 E LONG LAKE RD
TROY ,MI 48085

UPS Access Point™
MICHAELS STORE # 2861
1205 COOLIDGE HWY
TROY ,MI 48084


FOLD HERE

ERIC STIMPSON
2482023311
FORE-THOUGHT, LLC
2334 VALLEYVIEW
TROY MI 48098


SHIP TO:
CRAIG WRIGHT
5176452695
21ST CENTURY
300 WRIGHT INDUSTRIAL PARKWAY
POTTERVILLE MI 48876

2 LBS
DWT: 12.9,6

1 OF 1




MI 489 0-01




UPS GROUND

TRACKING #: 1Z 0LP 68T P2 3537 2824



BILLING: P/P
ATTENTION UPS DRIVER: SHIPPER RELEASE



TM

UIS 22.0.12 WNTNV50 39.0A 11/2020*