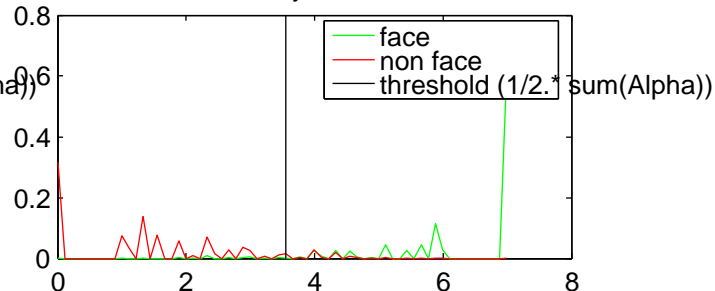
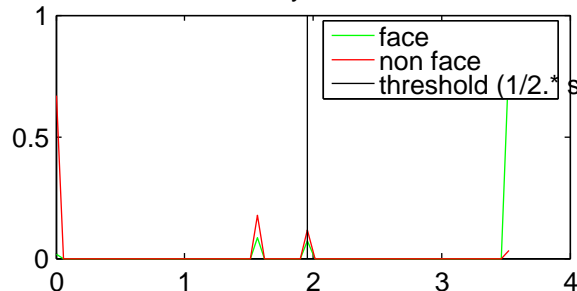
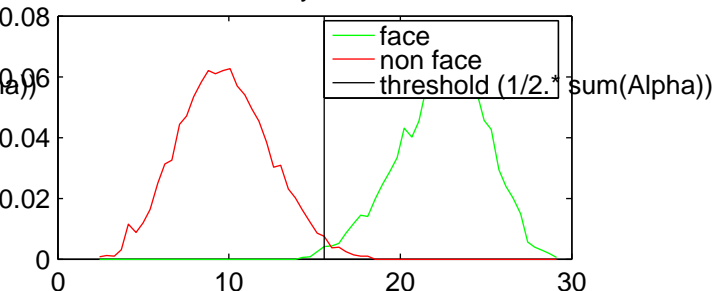
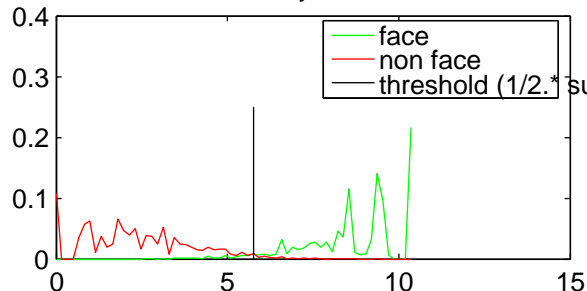


Histograms for the Strong Classifiers

T: 2 Threshold: 1.957 Parity: -1 threshold: 1.761 # Bins: 5 threshold: 3.551 Parity: -1 threshold: 3.495 # Bins: 8



T: 10 Threshold: 5.754 Parity: -1 threshold: 5.535 # Bins: 15 threshold: 15.577 Parity: -1 threshold: 16.034 # Bin: 30



T: 100 Threshold: 25.625 Parity: -1 threshold: 25.625 # Bins: 50 threshold: 41.076 Parity: -1 threshold: 41.032 # Bin: 80

