

# ORDERS REPORT DATA ANALYSIS

Region ▾

☒ Segment

- ☒ Home Office
- ☒ Corporate
- ☒ Consumer

☒ Category

- ☒ Technology
- ☒ Office Supplies
- ☒ Furniture

☒ Ship Mode

- ☒ Standard Class
- ☒ Second Class
- ☒ Same Day
- ☒ First Class



# of Orders  
9,994



# of Customers  
793

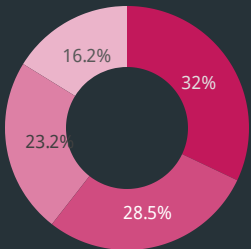


# of States  
49

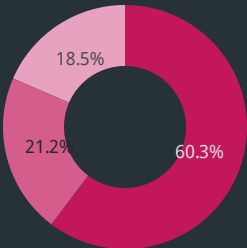


# of Segments  
3

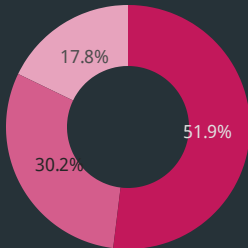
# of Orders by Region



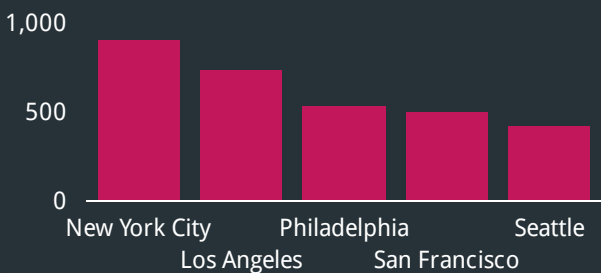
# of Orders by Category



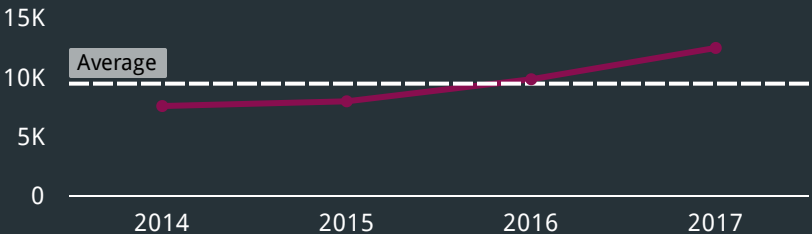
# of Orders by Segment



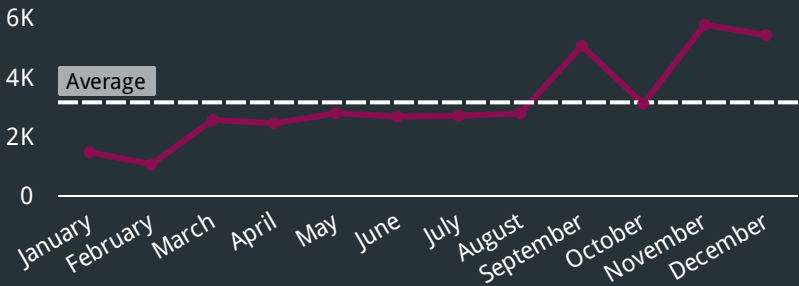
# of Orders by City



Orders - Trend (Year)



Orders - Trend (Month)



Order D...	Order ID	Quantity ▾
Sep 20, 20...	CA-2017-10...	52
Sep 13, 20...	CA-2016-10...	46
Dec 8, 2017	CA-2017-11...	46
Oct 31, 20...	CA-2014-10...	45
Dec 11, 20...	CA-2016-16...	43

Reg...	State	Quantity ▾
West	California	7,667
East	New York	4,224
Central	Texas	3,724
East	Pennsylv...	2,153
West	Washingt...	1,883

Custom...	Quantity ▾
JD-15895	150
WB-21850	146
JL-15835	143
PP-18955	138
SC-20725	133