


# Hexagon Sticker Template

1.73" x 2"

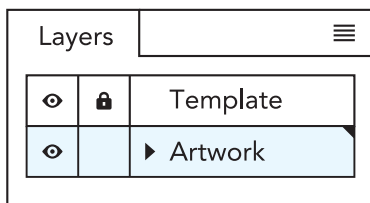


Cut lines

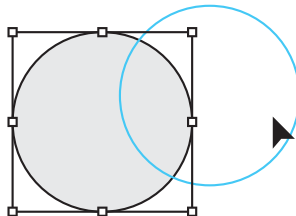


Printable area

- ① Paste your sticker design onto the **Artwork** layer.



- ② Reposition and scale your design as you like.



- ③ Outline or rasterize your fonts and click **Save**.

