



## Factsheet for LLBG (Tel Aviv - Ben Gurion International)

Aviation Intelligence Unit, EUROCONTROL

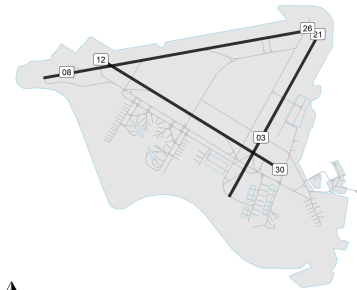
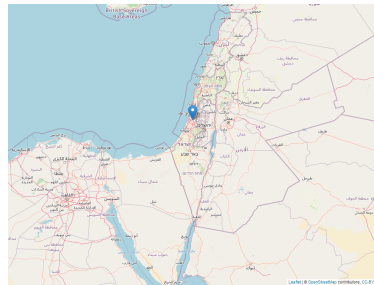
23/03/2022

# 1 General

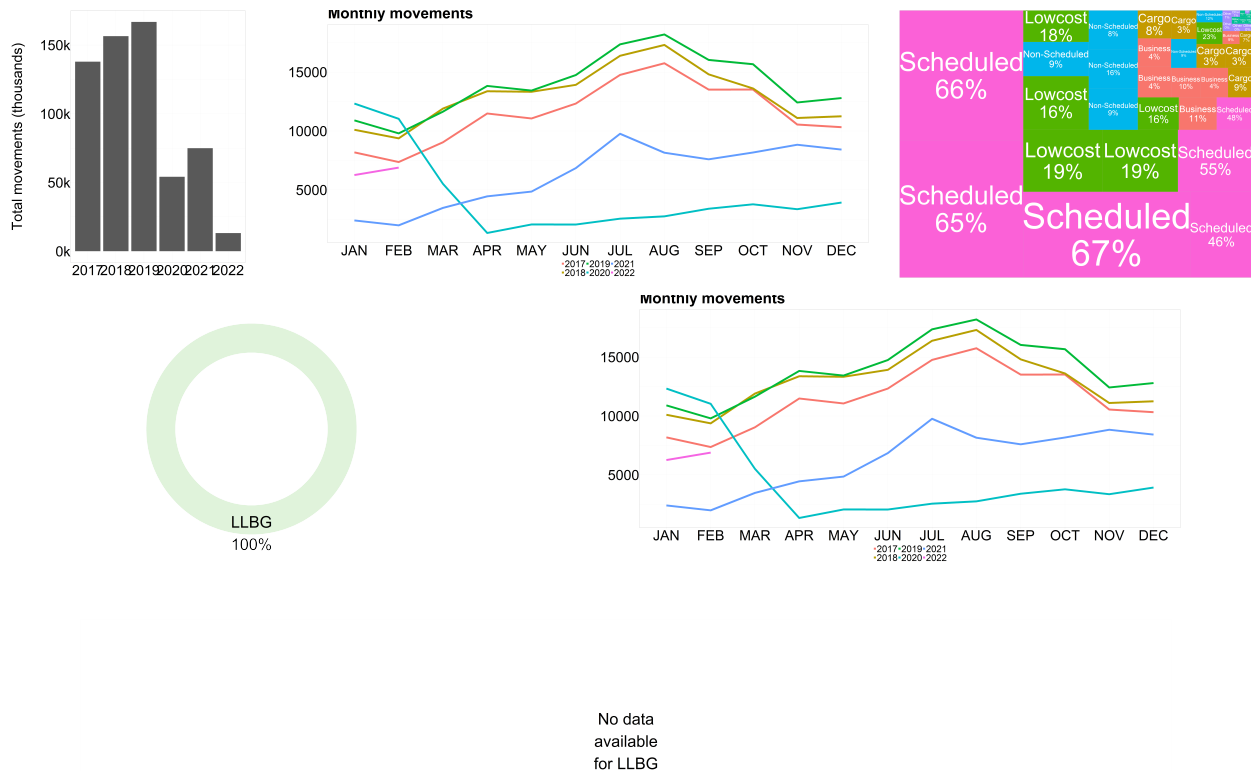
Tel Aviv - Ben Gurion International is the busiest airport in Israel and the 40th in the EUROCONTROL area in terms of movements in the year 2020.

In 2020, Tel Aviv - Ben Gurion International managed 86% of the traffic at airports in Israel, and their arrival delays accounted for 100% of the arrival ATFM minutes of delay, mainly due to Capacity (ATC).

\_\_\_\_\_ \*\*ITEM\*\*  
\*\*TEXT1\*\* \*\*TEXT2\*\*  
\_\_\_\_\_

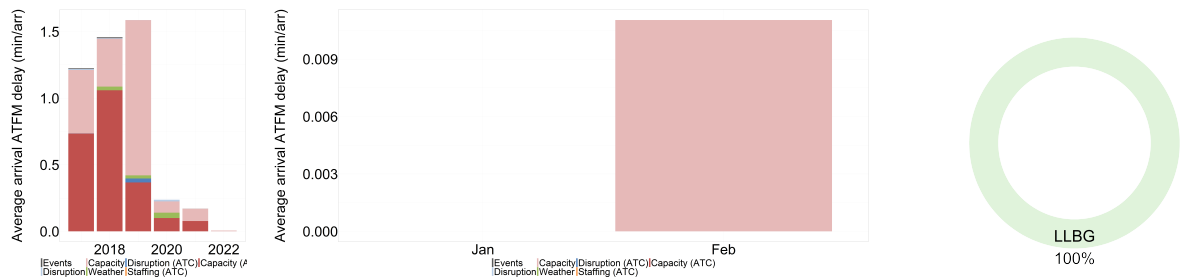


2 Traffic

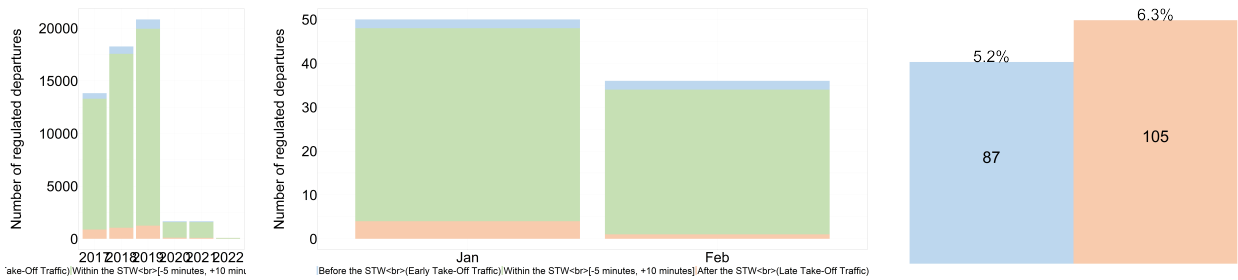


3 Data exchange with EUROCONTROL

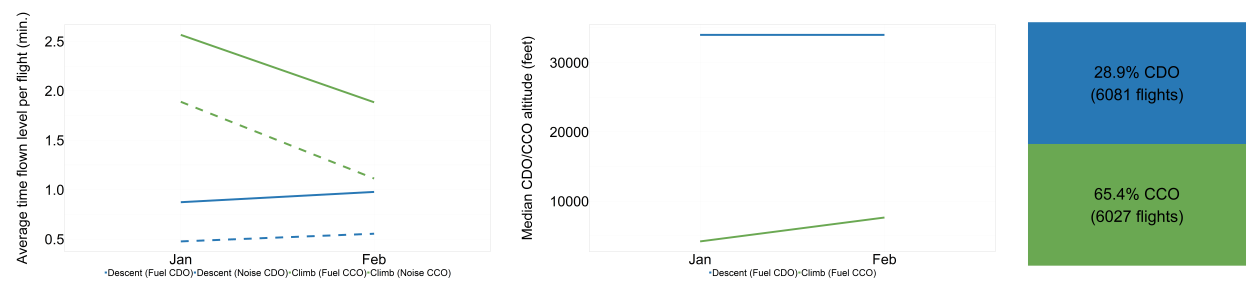
4 Arrival ATFM Delay



# 5    ATFM Slot Adherence




# 6 Vertical Flight Efficiency in Climb and Descent




# 7 Punctuality

Departure Punctuality repartition (%)




Departure Punctuality repartition (%)




0%  
Flights departing within +/- 15 minutes of their schedule

0%  
On-Time Performance  
(flights departing not later than 15 minutes from scheduled)

Arrival Punctuality repartition (%)




Arrival Punctuality repartition (%)



0%  
Flights arriving within +/- 15 minutes of their schedule


0%  
On-Time Performance  
(flights arriving not later than 15 minutes from scheduled)

# 8 ASMA (Terminal airspace) Times


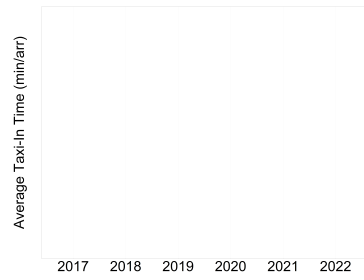





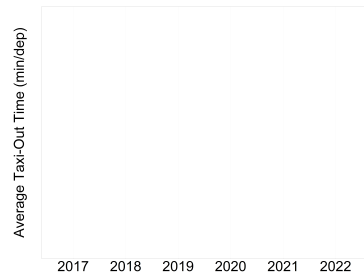
# 9    Reported Pre-departure Delay



## 10 Taxi-In Times




## 11 Taxi-Out Times




## 12 Turnaround times

Average Actual Turnaround time (min/flight)



Average Actual Turnaround time (min/flight)



## 13 About this report