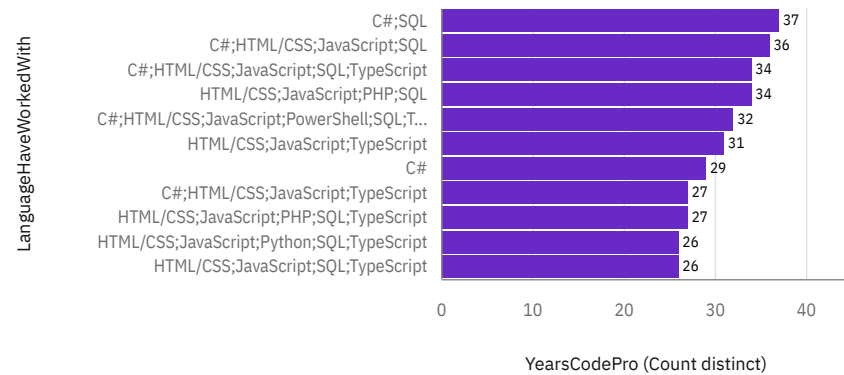
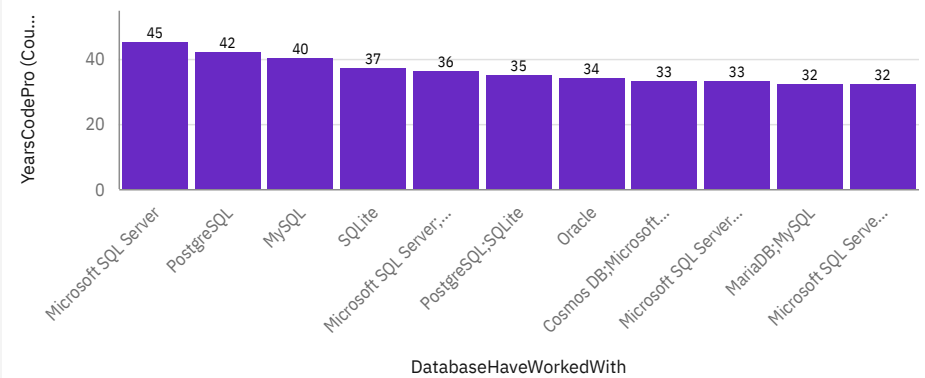


Current Technology Usage

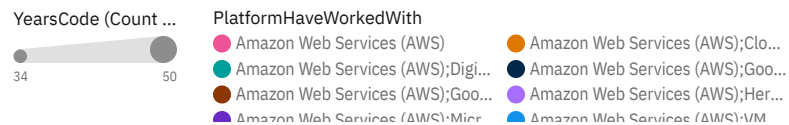
Top 10 Programming Languages by Years code



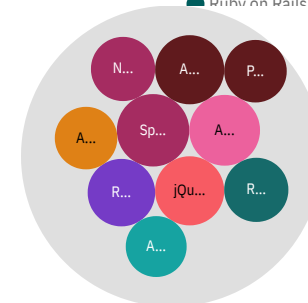
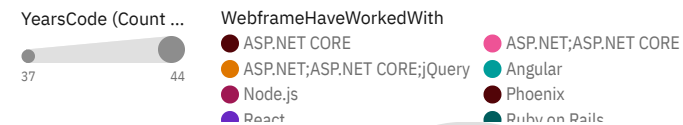
Top 10 Database Worked With by Years Code Pro



Top 10 Platforms Worked With




Top 10 Web Frame Worked With

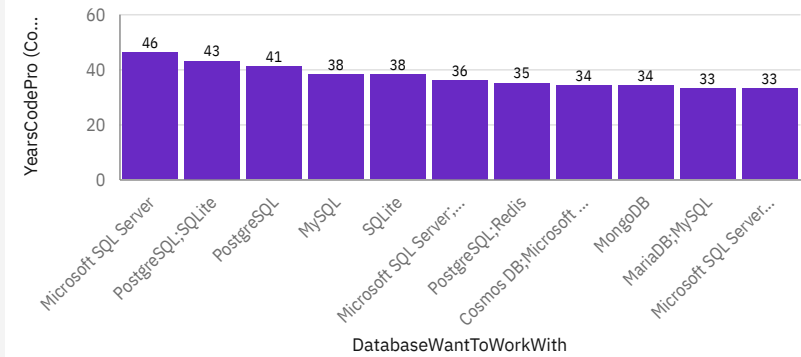


Future Technology Trend

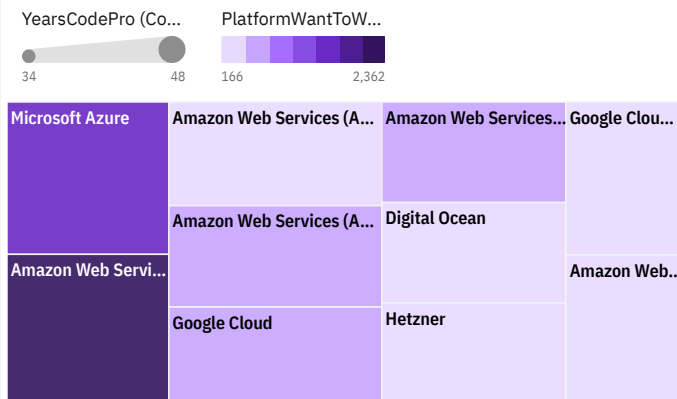
Top 10 Language Want To Work With



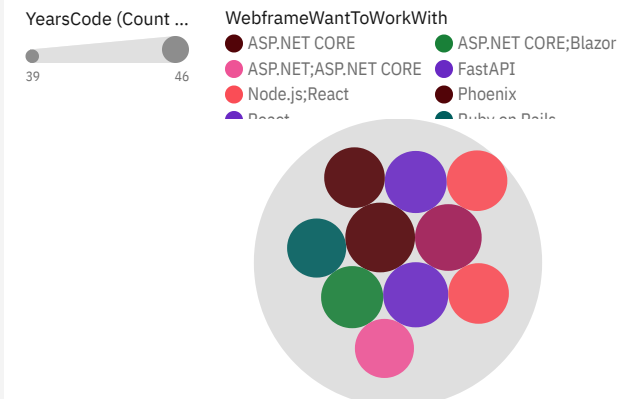
Top 10 Database Want To Work With



Top 10 Platform Want To Work With



Top 10 Web frame Want To Work With

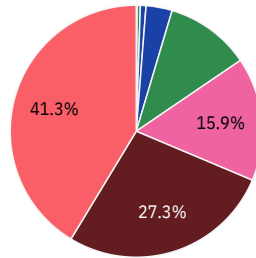


Demographics

Respondent distribution by Age

Age

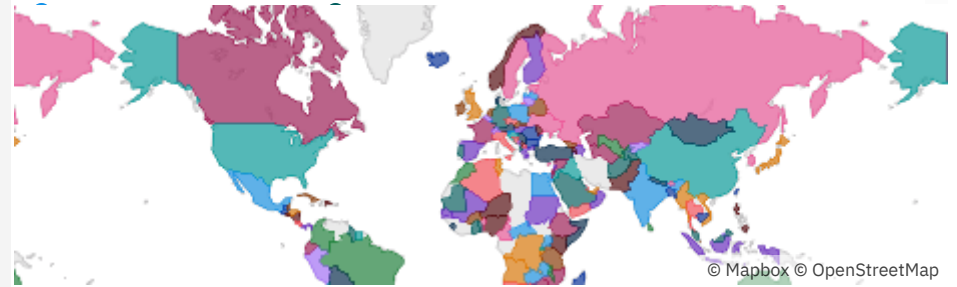
- Prefer not to say
- 65 years or older
- Under 18 years old
- 55-64 years old
- 45-54 years old
- 18-24 years old
- 35-44 years old
- 25-34 years old



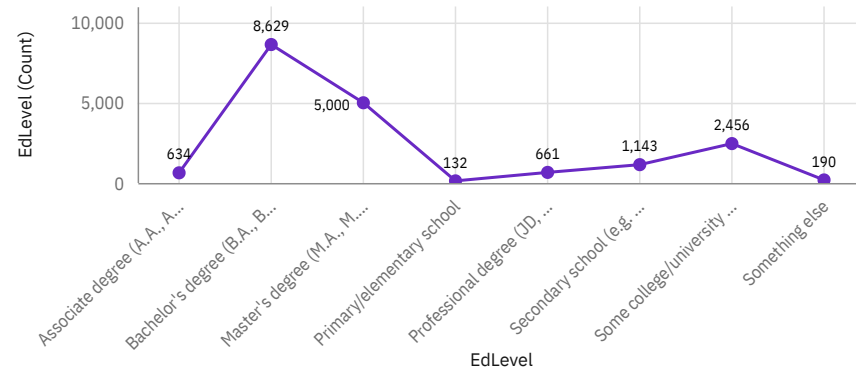
Respondent Count by Country

Country

- United Kingdom of Great Britain a...
- United States of America
- Austria
- United Republic of Tanzania
- Argentina
- Hungary



Respondent distribution by Formal Education Level.



Respondent Count by Age, classified by Education Level

EdLevel

- Associate degree (A.A., A.S., etc.)
- Bachelor's degree (B.A., B.S., B.E., etc.)
- Master's degree (M.A., M.S., M.Ed., etc.)
- Primary/elementary school
- Professional degree (JD, MD, Ph.D., etc.)
- Secondary school (e.g., American high school)
- Some college/university study without degree
- Something else

