

Arctic Star
Supplies

Total Order
830

Total Revenue
1.27M

Shipping Cost
64.94K

Total Profit
1.20M

Average Processing Time
8.49

Date

1/1/2013



12/31/2015



country

All

Category Name

All

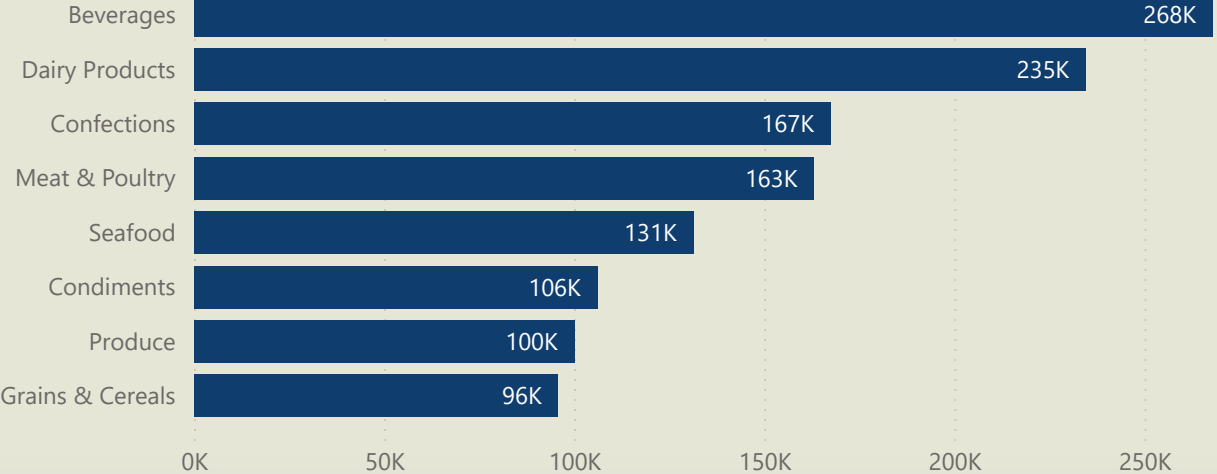
Shipper Name

All

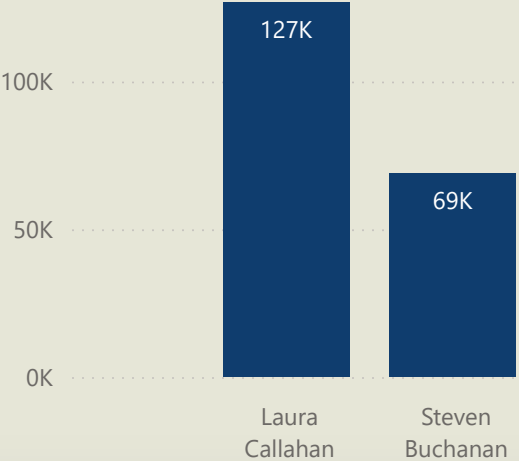
Product Name

All

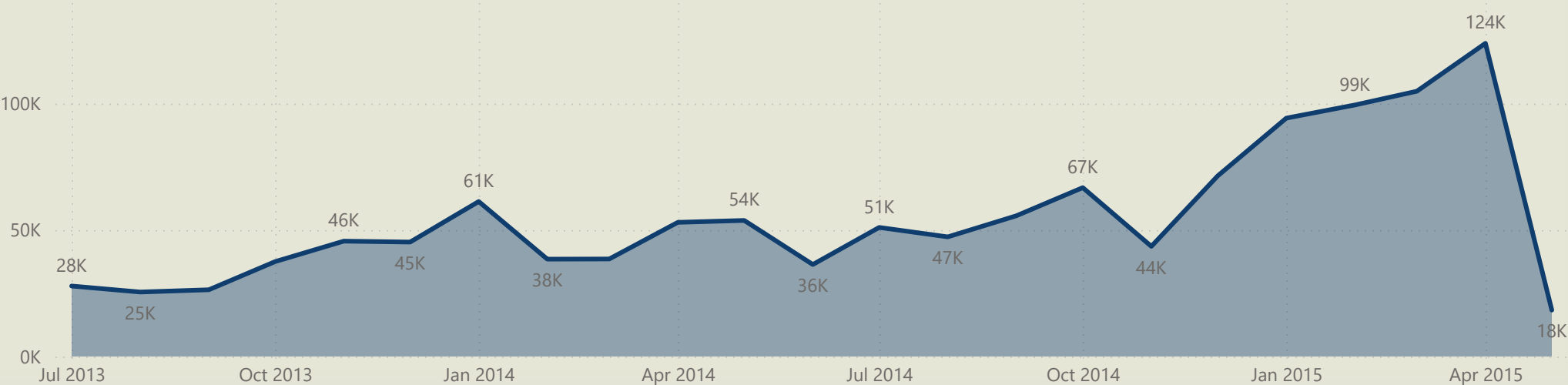
Revenue by Category



Revenue Generated per Manager



Revenue Trend Over Time



Date

1/1/2013

12/31/2015

country

All

Product Name

All

Category Name

All

Revenue Generated per Employee

Employee	Revenue (K)
Margaret Peacock	232.89K
Janet Leverling	202.81K
Nancy Davolio	192.11K
Andrew Fuller	166.54K
Robert King	124.57K
Laura Callahan	126.86K
Anne D...	77.31K
Michael Suyama	73.91K
Steven Buchanan	68.79K

Top 10 Products by Revenue

Product Name	Total Revenue
Côte de Blaye	141,396.74
Thüringer Rostbratwurst	80,368.67
Raclette Courdavault	71,155.70
Tarte au sucre	47,234.97
Camembert Pierrot	46,825.48
Gnocchi di nonna Alice	42,593.06
Manjimup Dried Apples	41,819.65
Alice Mutton	32,698.38
Carnarvon Tigers	29,171.88
Rössle Sauerkraut	25,696.64
Total	558,961.16

Total Revenue by Shipper Name

● Total Revenue ● Total Shipping Cost

Shipper Name	Total Revenue (K)	Total Shipping Cost (K)
United Package	533.55K	28.24K
Federal Shipping	383.41K	20.51K
Speedy Express	348.84K	16.19K

Average Processing Time by Manager

Manager	Average Processing Time
Laura Callahan	8.7
Steven Buchanan	7.0

Total Orders per Manager

Manager	Total Orders
Laura Callahan	104
Steven Buchanan	42