

# SOAL JURNAL

## MODUL 4

# Attention

1. Open XAMPP and Start APACHE BEFORE opening another application
2. Open C:/XAMPP/htdocs

Clone the repository into your htdocs folder and **change the name to mod5**

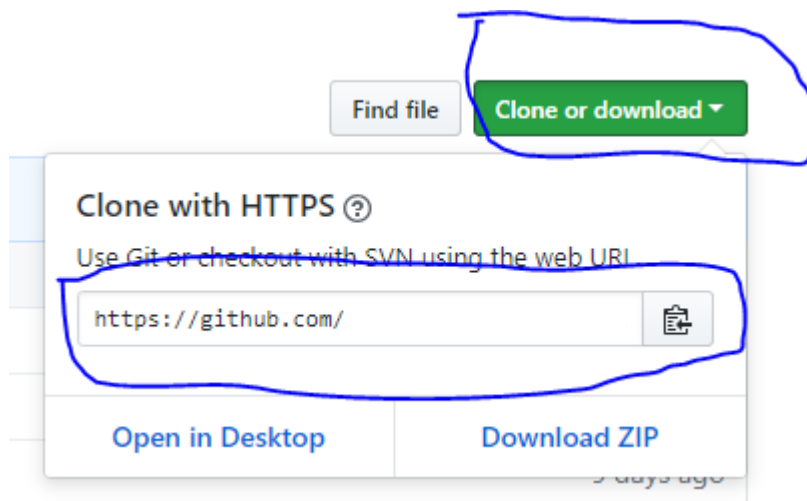
**<https://thinfi.com/7tpo>**

Format Upload:

WEBPRO\_NIM\_JURNAL\_MOD5\_ASPRAK.rar

# How To Clone Repository

1. Open GIT BASH and type `cd c:/xampp/htdocs`
2. Open the link given in the previous slide
3. Enter the password given by the assistant
4. Click on “Clone or download” button, copy the link that appears



5. On your git bash, please type `git clone` and press `shift + insert` button on your keyboard to paste your link repository and then press enter
6. Don't forget to rename the folder to **mod5**

# Rules

Work on the questions given comments as below

```
<!--Question No. 2-->
```

```
    <!--put your code here-->
```

```
<!--End of Question No. 2-->
```

# SOAL 1

Buatlah *file* JSON dengan nama data\_NIM.json pada **folder js** (Contoh: **data\_1301171234.json**) yang memiliki objek berikut.

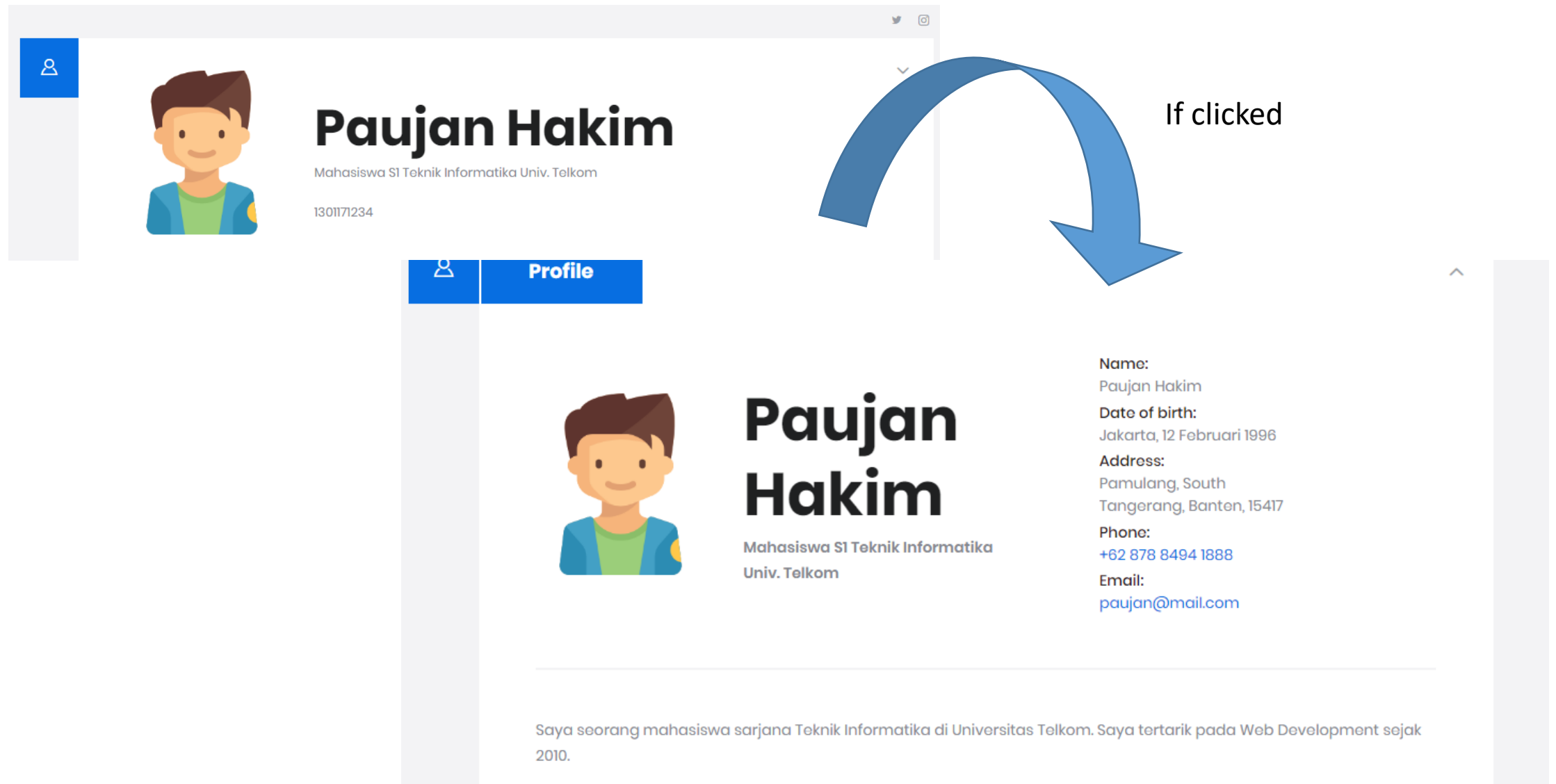
No	Object Name	Type	Value	Example
1	title	String	CV {your_name}	CV Abdurrahman
2	bio	Array	name: {your_name} job birth profile  phone mail	name: Abdurrahman job: Mahasiswa S1 Informatika Univ. Telkom birth: Jakarta, 12 Agustus 1996 profile: sesuaikan dengan profil masing-masing, minimal 3 kalimat. phone: nomor kontak masing-masing mail: email masing-masing
3	Socmed	Array	fb ig twitter	Min. 2 social media link account (fb – ig, fb – twitter, ig – twitter). lg: <a href="http://instagram.com/your_account">http://instagram.com/your_account</a> twitter: <a href="http://twitter.com/your_account">http://twitter.com/your_account</a>
5	prof_pict	String	url	prof_pict: img/boy.png (untuk laki-laki) prof_pict: img/girl.png (untuk perempuan)

# SOAL 2

*Rename file JavaScript* dengan nama `main_NIM.js` pada **folder js** (contoh: **main\_1301171234.js**) dan lakukan *load data* menggunakan **\$.getJSON & jQuery** pada tag HTML yang ada pada file **index.html**

**Pastikan Gambar Profil yang ditampilkan sesuai dengan jenis kelamin Anda**  
**Jangan lupa untuk *load* JS pada file index.html (hint: *load your main JS Here!*)**

# Output No. 2



# SOAL 3

Modifikasi *file data\_NIM.json* pada folder js dengan menambahkan objek berikut kemudian *load data* menggunakan **fungsi \$.ajax**

No	Object Name	Type	Value	Example
1	Education	Array	<div>name: elementary school name start_year: {year} end_year: {year}</div> <div>name: junior highschool name start_year: {year} end_year: {year}</div> <div>name: highschool name start_year: {year} end_year: {year}</div> <div>name: telkom university start_year: {year} end_year: {year}</div>	Sesuaikan isi dengan nama sekolah Anda masing-masing.
4	Skills	Array	<div>Skills:</div> <div><ul style="list-style-type: none"><li>Name1</li><li>Percent1</li><li>Name2</li><li>Percent2</li><li>Name3</li><li>Percent3</li></ul></div>	Sesuaikan dengan skill yang Anda miliki (min. 3 skills) Skills:[ { name1:value percent1: value } ... ]



# SOAL 3

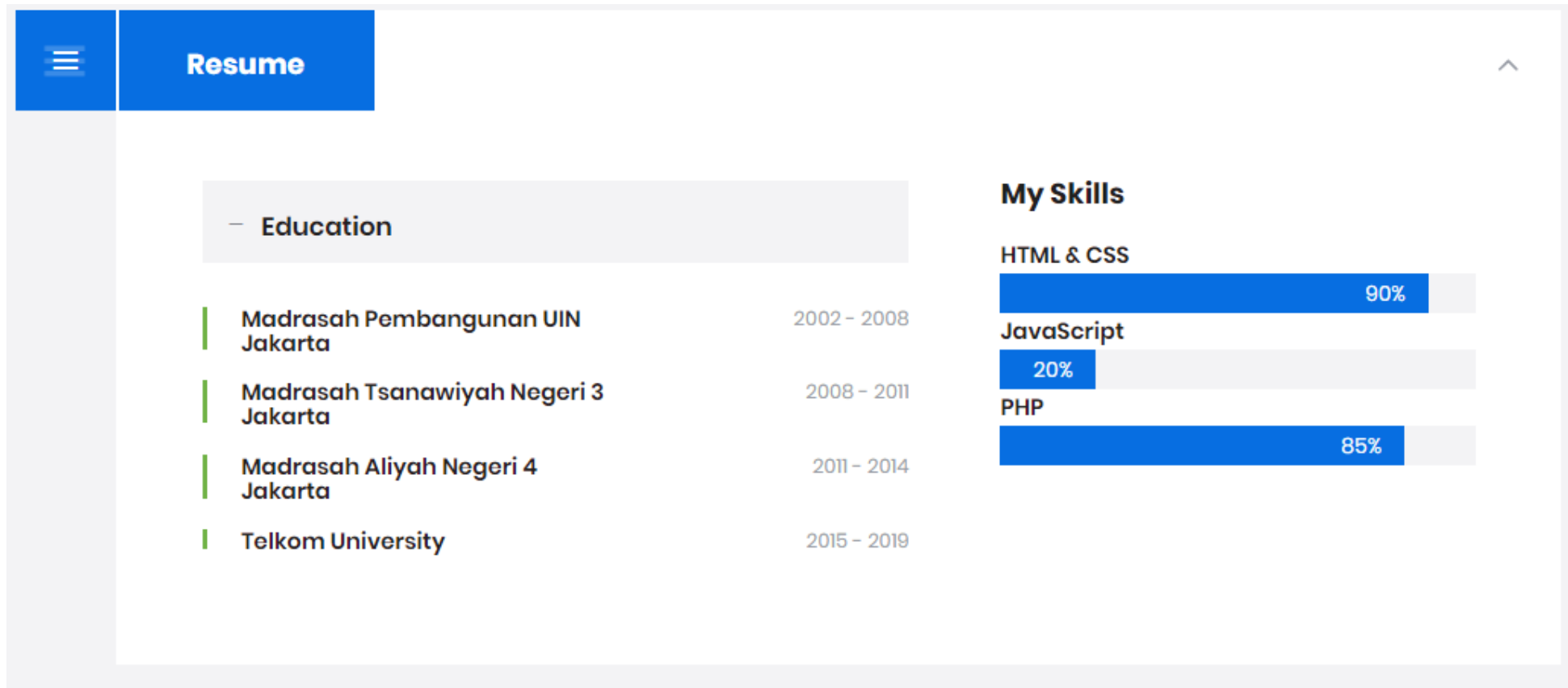

Tambahkan baris kode berikut untuk *load* objek *skills* pada **main\_NIM.js**

```
<span class='elementor-title'>//Output Your Skills name from JSON</span>
<div class='elementor-progress-wrapper' role='progressbar' aria-valuemin='0' aria-valuemax='100' aria-valuenow='90' aria-valuetext=''>
  <div class='elementor-progress-bar' data-max='//Output your skills percentage'>
    <span class='elementor-progress-text'></span>
    <span class='elementor-progress-percentage'>//Output your skills percentage</span>
  </div>
</div>
```

Tambahkan baris kode berikut untuk *load* objek *education* pada **main\_NIM.js**

```
<div class='sc_supertitle_columns_wrap sc_item_columns trx_addons_columns_wrap columns_padding_bottom sc_supertitle_icon_empty_column'>
  <span class='sc_supertitle_no_icon trx_addons_inline_662132092'></span>
  <div class='sc_supertitle_left_column trx_addons_column-8_12'>
    <div class='sc_supertitle_icon_wrap'>
      <div class='sc_supertitle_media_block'></div>
    </div>
    <h6 class='sc_supertitle_text'>//Output your school name from JSON</h6>
  </div>
  <div class='sc_supertitle_right_column trx_addons_column-4_12'>
    <p class='sc_supertitle_text'>//Output your school start year and end year from JSON</p>
  </div>
</div>
```

# Output No. 3



If clicked

