

First Time BIM360 Doc User, You must Integrate **AutoDownloader** to your BIM360 Doc following the following steps:

As shown in Figure 4, please:

Enter Client ID: **ZdnlQmNzNQl6QWeAP8jARSEbxsKpfocY**

App Name: **AutoDownloader**

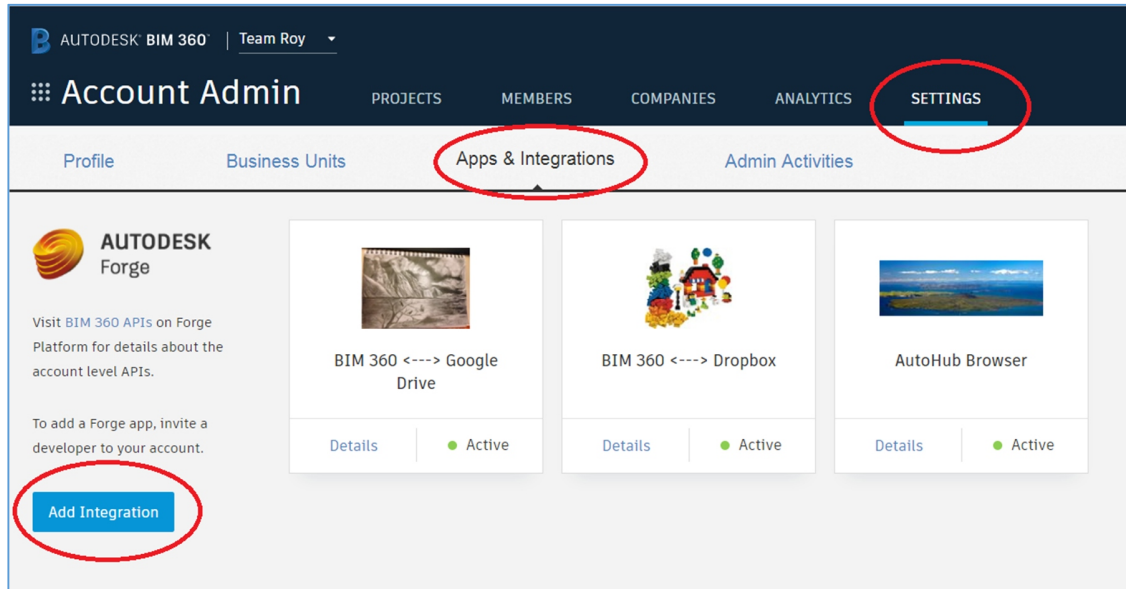


Figure 1

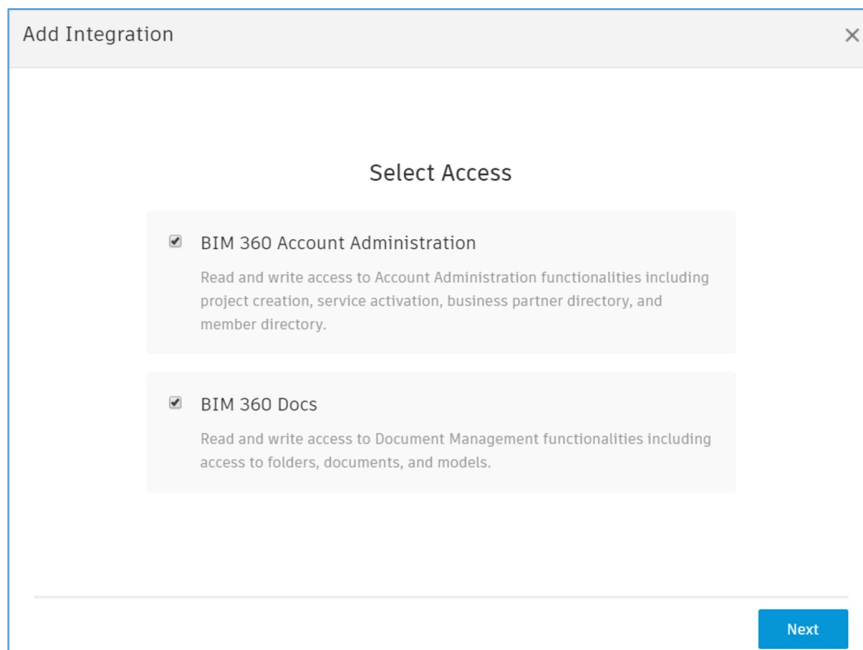


Figure 2

Add Integration

I'm the developer

Invite a developer

Back

Next

Figure 3

Add Integration

BIM 360 info you need

When accessing BIM 360 APIs from your app, you need to specify the BIM 360 Account ID. Before proceeding, please make sure to save the BIM360 Account ID info for your records.

BIM 360 Account ID

93b2e79f2b17c237bc7eabbc1

☒ I have saved the Account ID information securely.

Fill in App Information

\* Forge Client ID

ZdnlQmNzNQl6QWeAP8jARSEbxsKpfocY


App Logo

Select image to upload

JPEG, GIF, PNG, or BMP

file(400\*200px, 4MB max)

Browse



\* App Name

AutoDownloader

App Description

Figure 4