




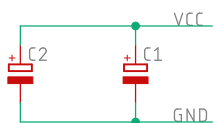
Note: Data lines are numbered 1-32, not 0-31!

Note: D[8:1] <-> CAS0, D[16:9] <-> CAS1, D[24:17] <-> CAS2, D[32:25] <-> CAS3

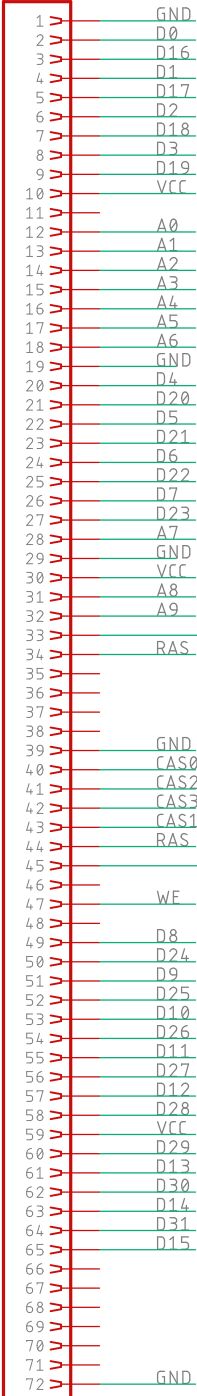
Pin 60



Board West



4MBSIMM



A10

A11

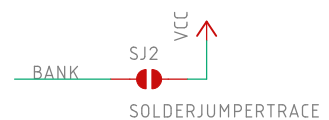
33: RAS3 (disable)
34: RAS2

44: RAS0
45: RAS1 (disable)

H3
MOUNT-HOLE3.0

H2
MOUNT-HOLE3.0

H1
MOUNT-HOLE3.0



Acorn A3000 4MB SIMM adapter
(C) 2021 Matt Evans

Creative Commons CC BY-SA 3.0

TITLE: simm_adapter

Document Number:

REV:
v1

Date: 10/11/2021 18:21

Sheet: 1/1