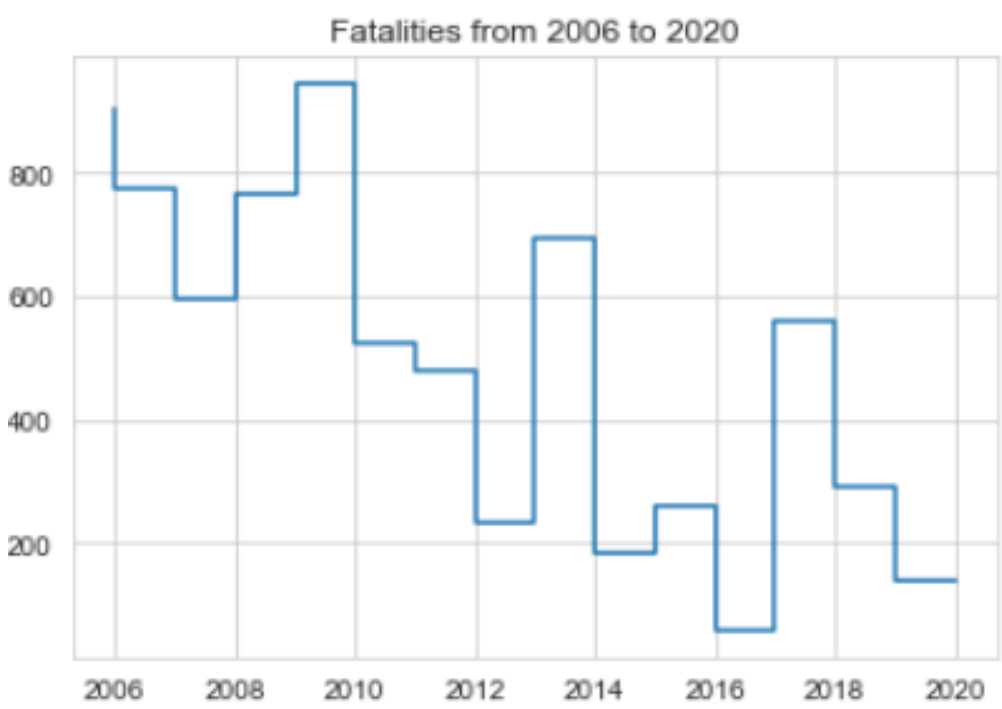


# AIRLINE SAFETY



Media coverage of airplane accidents are inaccurate and here we cover the correct numbers.

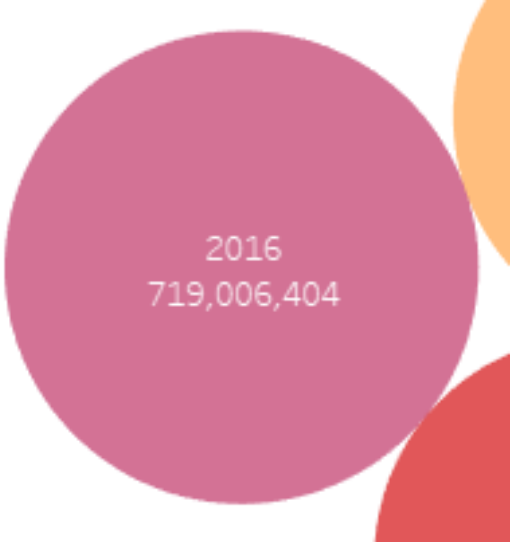
84% decrease in accidents from 2006 to 2020



Vehicle Type	Fatalities
Passenger Cars	17,895
Light Trucks	17,160
Motorcycles	4,705
Large Trucks	3,749
Other/Unknown	1,205
Buses	236

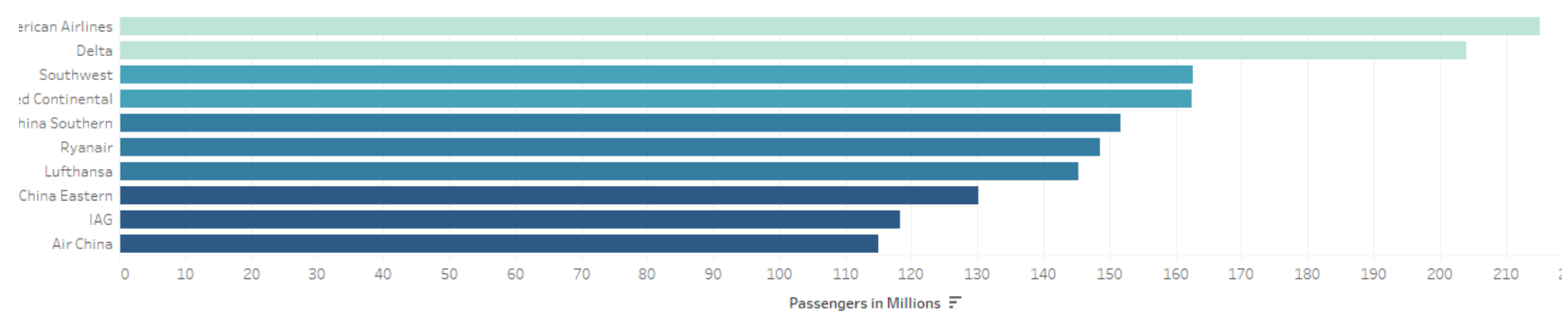
Passenger Cars is the vehicle with the highest fatal accidents.

Over 700 Million domestic passengers in 2016



And 200 Million international passengers

## US Airlines are the top 4 global leaders



### Information Source

- 1.Statistica : <https://www.statista.com/statistics/263443/worldwide-air-traffic-fatalities/>
- 2.FARS Encyclopedia: Vehicles - All Vehicles (dot.gov)
3. & 4 Kaggle: [https://www.kaggle.com/shellshock1911/us-commercial-aviation-industry-metrics?select=all\\_airlines\\_all\\_airports.csv](https://www.kaggle.com/shellshock1911/us-commercial-aviation-industry-metrics?select=all_airlines_all_airports.csv)
5. Statistica: <https://www.statista.com/statistics/269617/top-10-airlines-worldwide-by-number-of-passengers/>